

COURSE OVERVIEW EE0320 Power Cables: Operations and Maintenance

Course Title

Power Cables: Operations and Maintenance

Course Date/Venue

Session 1: April 06-10, 2025/Boardroom 1, Elite Byblos Hotel Al Barsha, Sheikh Zayed Road, Dubai, UAE

Session 2: September 08-12, 2025/ Fujairah Meeting Room, Grand Millennium Al Wahda Hotel, Abu Dhabi, UAE



Course Reference

EE0320

Course Duration/Credits

Five days/3.0 CEUs/30 PDHs

Course Description







This practical and highly-interactive course includes various practical sessions and exercises. Theory learnt will be applied using our state-of-the-art simulators.

The detection of faults on electrical distribution systems has been one of the most persistent and difficult problems facing the electric utility industry. The performance and characteristics of electrical system configurations are vital factor in reducing or increasing the effect of faults on the system as earthing system, switch gear, protective relays, active and reactive power generation, etc. Protective systems are designed to sense faults and initiate fault clearing in a timely manner while minimizing the affected area. Protective relays are used to sense the faults and initiate circuit breakers tripping. Alternatively, fuses are used on the distribution system to sense and clear faults.


Electrical faults can cause severe damage when not interrupted promptly. In some cases, high-impedance fault currents may be insufficient to operate protective relays or blow fuses. Standard overcurrent protection schemes utilized on secondary distribution at some industrial, commercial and large residential buildings may not detect high-impedance faults, commonly called arcing faults.





















In these cases, more careful design techniques, such as the use of ground fault circuit interruption, are required to detect arcing faults and prevent burndown. When a short-circuit fault occurs, the fault path explodes in an intense arc. Local customers endure an interruption and customers farther away, a voltage sag; faults cause most reliability and power quality problems. Faults kill and injure line operators. Crew operating practices, equipment and training must account for where fault arc are likely to occur and must minimize crew exposure. When faults occur, we have ways to reduce their impacts. This course focuses on the general characteristics of faults and specific analysis of common fault types with suggestions on how to reduce them.

This course is designed to present methods of Electrical Fault analysis, causes, detection and remedies in Electrical Networks and Distribution Cables, particularly with the aid of a personal computer and Power System Simulator. The approach is designed to develop participant's thinking process, enabling them to reach a sound understanding of a broad range of topics related to electrical faults, while motivating their interest in the electrical power industry. The course includes many case studies describing present day, practical applications. Those case studies and exercises will be solved in the class.

Course Objectives

Upon the successful completion of this course, each participant will be able to:-

- Apply and gain an in-depth knowledge on fault analysis in electrical networks and distribution cables covering power systems troubleshooting
- Discuss the basic concepts covering main electric parameters and laws, standards, regulations and voltages
- Identify the types of faults and their effects as well as differentiate symmetrical faults, unsymmetrical faults, arc characteristics and symmetrical components
- Explain limiting fault currents and identify the various faults and types of transformers and equipments
- Determine system grounding covering generation, transformers, transmission, distribution and power system
- Illustrate protection and switching equipment tripping devices for circuit breakers, protection devices, technology and instrument transformers
- Employ grading and protection co-ordination, distance and differential protections, transformer protection, generator protection, overhead lines protection, cable protection, motor protection and miscellaneous protections
- Carryout protection relay management, reclosing practices and single-phase protective devices
- Perform electrical system restoration and electrical maintenance program

Exclusive Smart Training Kit - H-STK®



Participants of this course will receive the exclusive "Haward Smart Training Kit" (H-STK®). The H-STK® consists of a comprehensive set of technical content which includes electronic version of the course materials conveniently saved in a Tablet PC.















Who Should Attend

This course covers systematic techniques of fault analysis in electrical networks and distribution cables for engineers, supervisors and other technical staff who work in transmission, distribution, maintenance, operation, control and analysis of utilities and industrial electrical networks.

Course Certificate(s)

Internationally recognized certificates will be issued to all participants of the course who completed a minimum of 80% of the total tuition hours.

Certificate Accreditations

Certificates are accredited by the following international accreditation organizations: -



British Accreditation Council (BAC)

Haward Technology is accredited by the **British Accreditation Council** for **Independent Further and Higher Education** as an **International Centre**. BAC is the British accrediting body responsible for setting standards within independent further and higher education sector in the UK and overseas. As a BAC-accredited international centre, Haward Technology meets all of the international higher education criteria and standards set by BAC.



The International Accreditors for Continuing Education and Training (IACET - USA)

Haward Technology is an Authorized Training Provider by the International Accreditors for Continuing Education and Training (IACET), 2201 Cooperative Way, Suite 600, Herndon, VA 20171, USA. In obtaining this authority, Haward Technology has demonstrated that it complies with the **ANSI/IACET 2018-1 Standard** which is widely recognized as the standard of good practice internationally. As a result of our Authorized Provider membership status, Haward Technology is authorized to offer IACET CEUs for its programs that qualify under the **ANSI/IACET 2018-1 Standard**.

Haward Technology's courses meet the professional certification and continuing education requirements for participants seeking **Continuing Education Units** (CEUs) in accordance with the rules & regulations of the International Accreditors for Continuing Education & Training (IACET). IACET is an international authority that evaluates programs according to strict, research-based criteria and guidelines. The CEU is an internationally accepted uniform unit of measurement in qualified courses of continuing education.

Haward Technology Middle East will award **3.0 CEUs** (Continuing Education Units) or **30 PDHs** (Professional Development Hours) for participants who completed the total tuition hours of this program. One CEU is equivalent to ten Professional Development Hours (PDHs) or ten contact hours of the participation in and completion of Haward Technology programs. A permanent record of a participant's involvement and awarding of CEU will be maintained by Haward Technology. Haward Technology will provide a copy of the participant's CEU and PDH Transcript of Records upon request.







Course Instructor(s)

This course will be conducted by the following instructor(s). However, we have the right to change the course instructor(s) prior to the course date and inform participants accordingly:



Mr. Herman Eksten, PE, PgDiP, is a Senior Electrical Engineer with over 30 years of extensive experience Oil, Gas, Petrochemical, Refinery & Power industries and Water & Utilities specializing in Electrical Safety, Certified HV Electrical Safety, Low Voltage Electrical Safety, Electrical Circuits: Series and Parallel Connection, Electrical Faults & Protective Devices, Renewable Energy Integration, Smart Grid & Renewable Integration, Renewable Energy Storage Systems,

Renewable Energy Economics & Finance, Risk Control Methods, LOTO -Breakers Operation in Electricity Substation, LOTO Principles and Procedures, Arc Flash Risk Assessment, Safety in Power Electronic Equipment & Lasers, Circuit Breakers & Switchgears, Switchgear Assets Management, Circuit Breakers Control Circuits, Substation Maintenance Techniques, High Voltage Operation, Electrical Protection, Overhead Lines & Substation, Power Supply, High Voltage Substation, Electrical Protection Design, Earthing & Lightning Protection Design, Underground Equipment, Distribution Network Maintenance & Construction, Transformers Operation & Maintenance, Power System, Power **Plant** Management, Substation Commissioning & Troubleshooting, Cable Splicing & Termination, Electrical Installation & Maintenance, Power Generation Operation & Control, Switchgear Life Assessment, Structured Cabling, Electric Power System, Power System Stability, Power System Planning & Economics, Power Flow Analysis, Combined Cycle Power Plant, UPS & Battery System, Variable Speed Drives, and HV Motors & Transformers. He is currently the Lead Electrical Engineer of SNC-LAVALIN wherein he is responsible for basic designs and successful implementation of electrical engineering to plant overhead lines and substations.

During his career life, Mr. Eksten held various positions such as the Lead Electrical Engineer, Operations Manager, Project Engineer, Technical Specialist, Customer Executive, District Manager, Electrical Protection Specialist, High-Voltage Operator and Apprentice Electrician for FOX Consulting, UHDE (ThyssenKrupp Engineering), TWP Projects/Consulting (EPMC-Mining), ISKHUS Power, Rural Maintenance (PTY) Energia de Mocambique Lda., Vigeo (PTY) Ltd and ESKOM.

Mr. Eksten is a **Registered Professional Engineering Technologist** and has a Postgraduate Diploma in Management Development Programme and a National Higher Diploma (NHD) in Electrical Power Engineering. Further, he is a **Certified Instructor/Trainer**, a Senior member of the South African Institute Electrical Engineers (**SAIEE**) and holds a Certificate of Registration Membership Scheme from the Engineering Council of South Africa (**ESCA**). He has further delivered numerous trainings, courses, seminars, workshops and conferences internationally.













Training Methodology

All our Courses are including **Hands-on Practical Sessions** using equipment, State-of-the-Art Simulators, Drawings, Case Studies, Videos and Exercises. The courses include the following training methodologies as a percentage of the total tuition hours:-

30% Lectures

20% Practical Workshops & Work Presentations

30% Hands-on Practical Exercises & Case Studies

20% Simulators (Hardware & Software) & Videos

In an unlikely event, the course instructor may modify the above training methodology before or during the course for technical reasons.

Course Fee

US\$ 5,500 per Delegate + **VAT**. This rate includes H-STK® (Haward Smart Training Kit), buffet lunch, coffee/tea on arrival, morning & afternoon of each day.

Accommodation

Accommodation is not included in the course fees. However, any accommodation required can be arranged at the time of booking.

Course Program

The following program is planned for this course. However, the course instructor(s) may modify this program before or during the course for technical reasons with no prior notice to participants. Nevertheless, the course objectives will always be met:

Day 1

0730 - 0800	Registration & Coffee
0800 - 0815	Welcome & Introduction
0815 - 0830	PRE-TEST
0830 - 0930	Basic Concepts Introduction to Troubleshooting & Fault Analysis in Electrical Networks & Distribution Cables●Main Electric Parameters & Laws● Standards & Regulations ● Standard Voltages
0930 - 0945	Break
0945 - 1100	Faults & Their Effects Types of Faults ● Causes of Faults(Internal and External) ● High-Impedance Faults ● Lightning, Switching Overvoltage and Use of Surge Arresters ● Short-circuit Faults (Phase and Earth Faults) ● The Effect of Faults On Equipment (Thermal and Electromechanical Stress) ● Short-circuit Calculations
1100 - 1230	Symmetrical & Unsymmetrical Faults Series R-L Circuit Transients ● System Representation ● Sequence Bus Impedance Matrices
1230 - 1245	Break
1245 - 1330	Arc Characteristics
1330 - 1420	Symmetrical Components Definition of Symmetrical Components ● Sequence Networks of Impedance Loads ● Sequence Networks of Series Impedances
1420 - 1430	Recap
1430	Lunch & End of Day One

EE0320 - Page 5 of 9







Day 2

•	Symmetrical Components (cont'd)
0730 – 0830	Sequence Networks of Three-Phase Lines • Sequence Networks of Rotating
	Machines •Per-Unit sequence Models of Three-Phase Two-Winding Transformers
	• Per-Unit Sequences Models of Three-Phase Three-Winding Transformers •
	Power in Sequence Networks
0830 - 0930	Limiting Fault Currents
0930 - 0945	Break
	Faults on Transformers
0945 - 1030	Types of Transformers • Transformers Parameters • Transformer Connections
0943 - 1030	Fault Profiles • Internal Faults & Protections • Secondary Faults • Primary-
	to-Secondary Faults
1020 1120	Equipment Faults
1030 – 1130	Generators ● Switchgears
1120 1220	Equipment Faults (cont'd)
1130 – 1230	Motors •Overhead Lines • Underground Cables • Fault Location
1230 - 1245	Break
1245 - 1330	System Grounding
	Solid, Impedance & Ungrounded Systems • Generation Units • Power
	Transformers • Transmission Lines • Distribution System
1330 – 1420	System Grounding
	Arrangement of Grounding in Power System● Touch & Step Potentials●Earth
	Grid & Calculations
1420 - 1430	Recap
1430	Lunch & End of Day Two

Day 3

Day 3	
0730 - 0830	Protection & Switching Equipment
	Switches ●Isolators ● Fuses
	Tripping Devices - Circuit Breakers
0830 - 0930	The Mechanism of Electric Arc Breakdown • Types of Circuit Breakers &
	Applications (LV, MV & HV)
0930 - 0945	Break
	Tripping Devices - Circuit Breakers (cont'd)
0945 - 1030	Main Characteristics • Operating Mechanism, Tripping Circuits & Control
	Systems • Reclosers
	Protection Devices & Technology
1030 - 1130	Introduction to Protection • Protection Relays (History; Construction & Principles
	of Operation; Modern Technology) • Classification of Protection Relays & Codes
	Protection Devices & Technology (cont'd)
1130 – 1230	Main Protection & Back-up Protection • Intelligent Electronic Devices (IED's) •
	Fuses (Characteristics, Applications & Special Cares) • Examples & Exercises
1230 - 1245	Break
	Instrument Transformers
1245 - 1330	Current & Voltage Transformers• Types, Construction, Performance, Specification
	& Applications Magnetisation Curve & Characteristics (Ratio, Accuracy &
	Burden Power) ●Testing ● Examples
	Grading & Protection Co-ordination
1330 - 1420	Principles• Analysis in HV, MV & LV Networks (Transmission & Distribution
	Networks; Users' Networks)
1420 - 1430	Recap
1430	Lunch & End of Day Three













Day 4

 	
0730 – 0930	Grading & Protection Co-ordination (cont'd)
	Calculation of Settings • LV Approach (Typical Time-Current Curves &
	Selectivity of LV Circuit Breakers) • Recloser-Recloser Coordination •
	Coordinating Instantaneous & Timed Elements ● Practical Examples
0930 - 0945	Break
0945 - 1100	Distance & Differential Protections
1100 - 1230	Transformer Protection
1230 - 1245	Break
1245 - 1330	Generator Protection
1330 - 1420	Overhead Lines Protection
1420 - 1430	Recap
1430	Lunch & End of Day Four

Dav 5

Day 5	
0730 - 0800	Cable Protection
0800 - 0900	Motor Protection
0900 - 0930	Miscellaneous Protections
0930 - 0945	Break
0945 - 1030	Protection Relay Management Scheme Design ● SCADA Control of the Protection Scheme ● Adaptive Control by Phases ● Maintenance & Testing
1030 – 1130	Reclosing Practices Reclose Attempts & Dead Times • Immediate Reclose • Reclosing with Live Works
1130 - 1230	Single-Phase Protective Devices Single-Phase Reclosers with Three-Phase Lockout
1230 – 1245	Break
1245 - 1330	System Restoration Brown-out Black-out
1330 - 1400	Electrical Maintenance Program Maintenance Actions • Testing Intervals • International Electrical Testing Association (NETA) Specifications
1400 - 1415	Course Conclusion
1415 – 1430	POST-TEST
1430	Lunch & End of Course

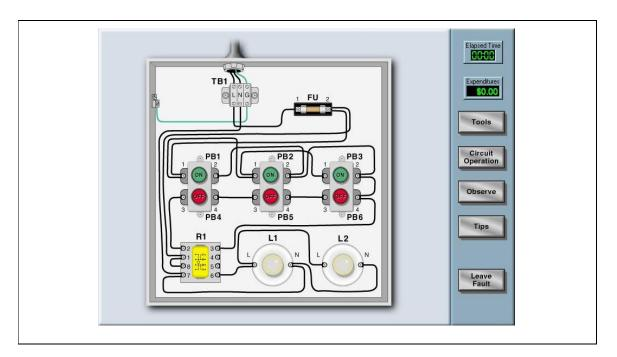






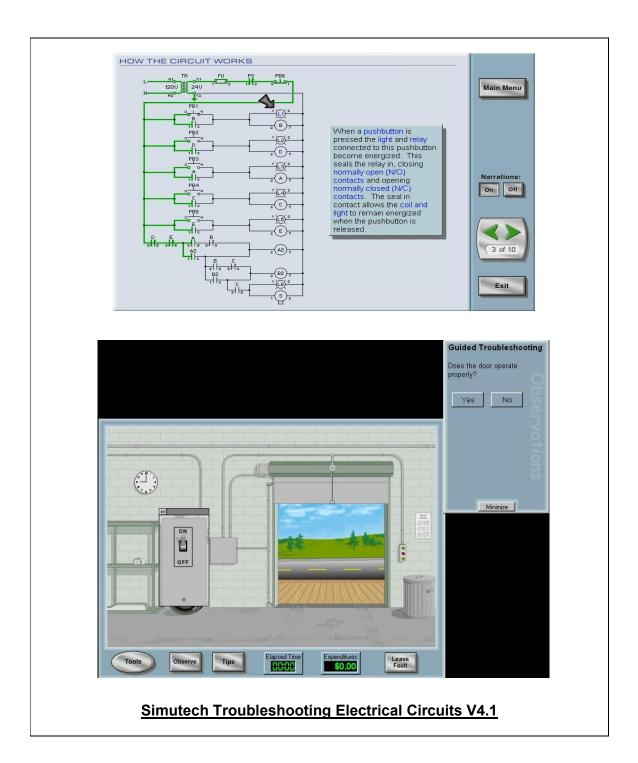
Simulator (Hands-on Practical Sessions)

Practical sessions will be organized during the course for delegates to practice the theory learnt. Delegates will be provided with an opportunity to carryout various exercises using our state-of-the-art simulator "Simutech Troubleshooting Electrical Circuits V4.1".









Course Coordinator

Mari Nakintu, Tel: +971 2 30 91 714, Email: mari1@haward.org











