

COURSE OVERVIEW ME0160 Air Conditioning

Course Title Air Conditioning

Course Date/Venue

Session 1: May 18-22, 2025/Boardroom 1, Elite Byblos Hotel Al Barsha, Sheikh Zayed Road, Dubai, UAE

Session 2: October 20-24, 2025/Fujairah Meeting Room, Grand Millennium Al Wahda Hotel, Abu Dhabi, UAE



ME0160

Course Duration/Credits

Five days/3.0 CEUs/30 PDHs



Course Description







This practical and highly-interactive course includes various practical sessions and exercises. Theory learnt in the class will be applied using the following practical methods:

- (1) Industrial Facility Visit: Course participants will be taken to an industrial facility where they will practice testing, maintenance and troubleshooting. In case that this course is organized inside client premises (In-House), then client shall provide access to its HVAC and refrigeration workshop for practical sessions.
- (2) HVAC Simulator: Participants will use in the class the state-of-the-art HVAC Simulator to practice some of the skills learnt.

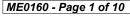
The course is designed for engineers and other technical staff from a wide range of abilities and backgrounds. It will provide the participants with a complete and up-todate overview of the area of heating, ventilation, airconditioning HVAC) and refrigeration. It commences with a review of psychrometic charts and then examines the factors that influence design choices, indoor air quality, calculations and heating/ventilation airconditioning systems. Numerous tips and tricks throughout the course make it very practical and topical to your applications.























Course Objectives

Upon the successful completion of this course, each participant will be able to:-

- Design, install, maintain and troubleshoot HVAC and refrigeration systems
- Recognize and apply the psychrometic chart
- Design for good air quality
- Perform basic load calculations
- Initiate an effective inspection and maintenance program
- Minimize forced outages and prevent serious damage to HVAC equipment
- Provide an overview of the legislative requirements plus the essential steps and responsibilities for the maintenance and repair of HVAC Systems
- Employ technologies available for the efficient energy management using HVAC systems

Exclusive Smart Training Kit - H-STK®



Participants of this course will receive the exclusive "Haward Smart Training Kit" (H-STK®). The H-STK® consists of a comprehensive set of technical content which includes electronic version of the course materials conveniently saved in a Tablet PC.

Who Should Attend

This course provides a complete and up-to-date overview of HVAC & refrigeration systems for HVAC, utilities, maintenance, plant, operation and inspection engineers and other technical staff who are involved in the design, installation, maintenance and troubleshooting of such equipment and system. Further, it is suitable for mechanical, design, electrical and consulting engineers.

Training Methodology

All our Courses are including Hands-on Practical Sessions using equipment, State-ofthe-Art Simulators, Drawings, Case Studies, Videos and Exercises. The courses include the following training methodologies as a percentage of the total tuition hours:-

30% Lectures

20% Practical Workshops & Work Presentations

30% Hands-on Practical Exercises & Case Studies

Simulators (Hardware & Software) & Videos 20%

In an unlikely event, the course instructor may modify the above training methodology before or during the course for technical reasons.

Course Fee

US\$ 5,500 per Delegate + VAT. This rate includes H-STK® (Haward Smart Training Kit), buffet lunch, coffee/tea on arrival, morning & afternoon of each day.



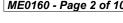
























Course Certificate(s)

Internationally recognized certificates will be issued to all participants of the course who completed a minimum of 80% of the total tuition hours.

Certificate Accreditations

Certificates are accredited by the following international accreditation organizations:-

BAC

British Accreditation Council (BAC)

Haward Technology is accredited by the British Accreditation Council for Independent Further and Higher Education as an International Centre. BAC is the British accrediting body responsible for setting standards within independent further and higher education sector in the UK and overseas. As a BAC-accredited international centre, Haward Technology meets all of the international higher education criteria and standards set by BAC.

The International Accreditors for Continuing Education and Training (IACET - USA)

Haward Technology is an Authorized Training Provider by the International Accreditors for Continuing Education and Training (IACET), 2201 Cooperative Way, Suite 600, Herndon, VA 20171, USA. In obtaining this authority, Haward Technology has demonstrated that it complies with the ANSI/IACET 2018-1 Standard which is widely recognized as the standard of good practice internationally. As a result of our Authorized Provider membership status, Haward Technology is authorized to offer IACET CEUs for its programs that qualify under the ANSI/IACET 2018-1 Standard.

Haward Technology's courses meet the professional certification and continuing education requirements for participants seeking Continuing Education Units (CEUs) in accordance with the rules & regulations of the International Accreditors for Continuing Education & Training (IACET). IACET is an international authority that evaluates programs according to strict, research-based criteria and guidelines. The CEU is an internationally accepted uniform unit of measurement in qualified courses of continuing education.

Haward Technology Middle East will award 3.0 CEUs (Continuing Education Units) or 30 PDHs (Professional Development Hours) for participants who completed the total tuition hours of this program. One CEU is equivalent to ten Professional Development Hours (PDHs) or ten contact hours of the participation in and completion of Haward Technology programs. A permanent record of a participant's involvement and awarding of CEU will be maintained by Haward Technology. Haward Technology will provide a copy of the participant's CEU and PDH Transcript of Records upon request.

Accommodation

Accommodation is not included in the course fees. However, any accommodation required can be arranged at the time of booking.















Course Instructor(s)

This course will be conducted by the following instructor(s). However, we have the right to change the course instructor(s) prior to the course date and inform participants accordingly:



Mr. Mustafa Fadel is a Senior Mechanical Engineer with over 25 years of industrial experience within the Power & Water Utilities and other Energy Sectors. His specialization widely covers District Cooling: Plant: Design, Operation & Maintenance HVAC System, HVAC Equipment Terminology, HVAC System Block Load Calculation, HVAC System Development of Drawings, Distribution System, Basic Chiller Water System Design &

Selection, Pump Design & Selection, Rotating & Static Equipment, Cooling Tower Design, Boiler Design & Selection, Energy Management & Value Engineering for System, Mechanical Ventilation, Smoke Ventilation, Pressurization, System Design & Development of Drawings, Data Center Design, Precision AC Equipment Selection, Refrigeration Systems, Air Cooler Design, Chillers, Mass & Heat Transfer, Electromechanical, Rotating & Static Equipment including Heat Exchangers, Piping & Pipeline, Pressure Vessels, Valves, Tanks Turbines, Compressors, Motors, Pumps, Evaporators, Condensers, Blowers and Fans, Maintenance Planning & Scheduling, Root Cause Failure Analysis, Performance Calculations, Reliability Maintenance and Corrective & Preventive Maintenance. Further, he is also well-versed in HSE Management, KPI's, CMMS and AutoCAD as well as in various international standards such as the ASHRAE, API, ASTM, ASME, AMCA, NFPA and SMACNA. Currently, he is the HVAC&R Specialist in **SEGAS LNG Plant** wherein he is responsible for the implementation, construction and maintenance strategy for industrial HVAC&R equipment.

During his career life, Mr. Fadel has gained his practical and field experience through his various significant positions and dedication as the Section Head, Project Manager, HVAC System Consultant Engineer, Mechanical Engineer, HVAC&R Instructor and Senior Technical Consultant for international companies and universities like the Foster Wheeler, Technip-Italy, Borner Company, Union FENOSA Gas, Asphalt Bitumen, King Khalid University, Alexandria Petroleum Company, FAWAZ Company, Marium Corporation and many more.

Mr. Fadel has a Bachelor's degree in Power Mechanical Engineering. Further, he is a Certified Instructor/Trainer, a Certified Internal Verifier/Assessor/Trainer by the **Institute of Leadership & Management (ILM)** and an active member of the American Society of Heating Refrigetaring and Air Conditioning Engineers (ASHRAE), USA. He has further delivered and participated numerous engineering and inspection projects, trainings, courses, seminars and conferences globally.

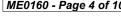
























Course Program

The following program is planned for this course. However, the course instructors) may modify this program before or during the course for technical reasons with no prior notice to participants. Nevertheless, the course objectives will always be met:

Day 1

	-
0730 - 0800	Registration & Coffee
0800 - 0815	Welcome & Introduction
0815 - 0830	PRE-TEST
0830 - 0915	Introduction Introduction to HVAC Basics • HVAC Abbreviations • HVAC Codes and Standards • HVAC Definitions • Air Conditioning • Ventilation • Refrigeration • HVAC Overview
0915 - 0930	Break
0930 – 1030	Basic Principals of HVAC Air Properties ● Dry Bulb Temperature ● Wet Bulb Temperature ● Dew Point ● Humidity Ratio ● Relative Humidity ● Psychrometric Chart Definition ● Properties of Psychrometry ● Psychrometric Chart ● Psychrometric Chart Application
1030 - 1115	Principles of Heat Transfer Heat Transfer ● Method of Heat Transfer ● Sensible and Latent Heat ● Sensible Heat Definition ● Latent Heat Definition ● First Law of Thermodynamic
1115 – 1215	Design Conditions Outdoor Climate ● Indoor Comfort ● Solar Orientation ● Indoor Air Quality
1215 - 1230	Break
1230 - 1330	Air Purification Methods & Air Motion Comfortable Velocity Ranges ● Heat Gain From Occupants
1330 - 1420	Moisture Removal, Design Conditions
1420 – 1430	Recap Using this Course Overview, the Instructor(s) will Brief Participants about the Topics that were Discussed Today and Advise Them of the Topics to be Discussed Tomorrow
1430	Lunch & End of Day One

Day 2

-	Day Z	
	0730 - 0830	HVAC Design Criteria Load Calculations ● Load Components ● Sensible Load ● Latent Load ● Load Categories ● Skin Load ● Internal Loads ● People Load ● Light Load ● Equipment Load
	0830 - 0945	Room Load Effective Load • Other Loads (Return Air Side Load −Supply Air Side Load) • Other Loads (Ventilation Load) • Grand Load • Refrigeration Load • Summer Air Conditioning System with Return Air (for Example)
	0945 - 1000	Break
	1000 – 1100	Air Conditioning (Equipment- Systems) Case Study: Manual Calculations • Design Calculations for Super Market in Egypt - Alexandria City • Load Calculations System • Manual Calculations • Room Load Calculations • Transmission Load • Sun Load Calculation • Persons Load • Light Load • Equipment Load























1100 – 1200	Total Room Load Plot Design Conditions on Psychrometric Chart ● Sensible Heat Factor ● Ventilation (Outside Air Load) Sensible Load Calculation ● Ventilation Latent Load Calculation ● Coil Load Calculation ● Mixing Point ● Supply Point ● Apparatus Dew Point
1200 – 1215	Break
1215 - 1330	Duct Design Duct Design Methods ● Equal Friction Method ● Using Ductlator ● Duct Sizer Software ● Duct Design Procedures ● Duct Types ● Diffusers -Grills ● Duct Accessories - Case Study ● Cooling System Selection
1330 - 1420	Duct Insulation Material Selection & Sizing
1420 - 1430	Recap Using this Course Overview, the Instructor(s) will Brief Participants about the Topics that were Discussed Today and Advise Them of the Topics to be Discussed Tomorrow
1430	Lunch & End of Day Two

Dav 3


Day 3	
0730- 0830	KOTZA System Data Input ● Output Report
0830 - 0945	Practical Calculations Case Study ● Gymnasium in USA Data Input
0945 - 1000	Break
1000 – 1100	Refrigeration Definition • Systems • Types • Components • P-H Chart • Calculations • Superheat Degrees • Sub-Cooling Degrees • Refrigerants • COP Calculations • EER Calculations
1100 – 1215	Refrigeration (cont'd) Water System Calculations ● Case Study ● Ton of Refrigeration
1215 - 1230	Break
1230 – 1330	Chillers Chiller Components • Types of Compressors • Reciprocating Compressor • Screw Compressor • Scroll Compressor • Centrifugal Compressor
1330 - 1420	Chillers (cont'd) Air Cooled Condensers • Water Cooled Condensers • Evaporative Condensers
1420 – 1430	Recap Using this Course Overview, the Instructor(s) will Brief Participants about the Topics that were Discussed Today and Advise Them of the Topics to be Discussed Tomorrow
1430	Lunch & End of Day Three

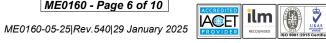
Day 4

0730 - 0830	Comparison Between Air Cooled & Water Cooled Condensers
0830 - 0945	Flooded Evaporators – DX Evaporators
0945 - 1000	Break
1000 – 1100	Absorption Refrigeration Cycle
1000 - 1100	Expansion Devices • Pressure Gages • Test Manifolds • Recovery Units
1100 – 1215	Testing - Maintenance
1100 - 1213	Purging ● Pump Down ● Leak Test ● Adding Oil
1215 - 1230	Break













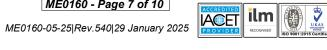




1230 - 1330	Testing - Maintenance (cont'd)
1230 - 1330	Commissioning
1330 – 1420	Maintenance
1330 - 1420	Definition ● Objectives ● Goals ● Equipment Life Cycle
	Recap
1420 1420	Using this Course Overview, the Instructor(s) will Brief Participants about the
1420 – 1430	Topics that were Discussed Today & Advise Them of the Topics to be Discussed
	Tomorrow
1430	Lunch & End of Day Four

Day 5	
0730 - 0845	Maintenance (cont'd)
0750 - 0045	Types of Maintenance • Chiller Maintenance
0845 - 0915	Fault Finding
0043 - 0313	Objectives • Introduction • Faults
0915 - 0930	Break
0930 - 1100	Troubleshooting Skills
0930 - 1100	Troubleshooting Tools • Technical Equipment
1100 – 1215	Troubleshooting Procedures
1100 - 1213	Equipment Failure
1215 - 1230	Break
1230 - 1300	Troubleshooting Analysis
1300 - 1345	Maintenance Case Studies
1345 - 1400	Course Conclusion
1400 - 1415	POST-TEST
1415 - 1430	Presentation of Course Certificates
1430	Lunch & End of Course









<u>Practical Sessions/Site Visit</u>
Site visit will be organized during the course for delegates to practice the theory learnt:-




























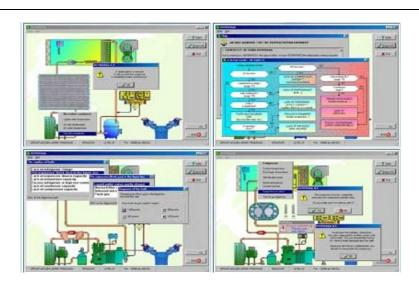




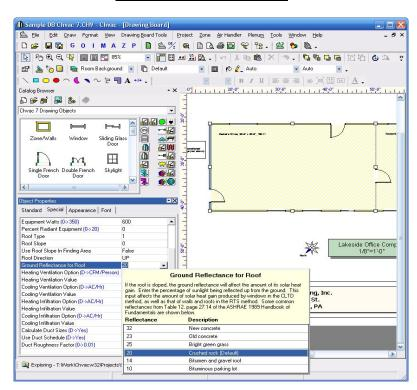


Simulators (Hands-on Practical Sessions)

Practical sessions will be organized during the course for delegates to practice the theory learnt. Delegates will be provided with an opportunity to carryout various exercises using one of our state-of-the-art simulators "Elite CHVAC Simulator", "KOTZA HVAC Simulator", "Danfoss Refrigerant Slider App", "Danfoss Trouble Shooter App" and "Air Lite Psychrometric Calcs".



KOTZA HVAC Simulator



Elite CHVAC Simulator

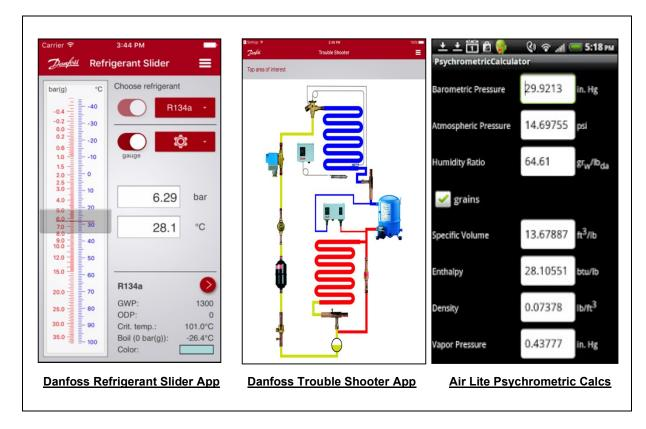












Course Coordinator

Mari Nakintu, Tel: +971 2 30 91 714, Email: mari1@haward.org

