

COURSE OVERVIEW EE0331(OA1) Control Panel Design & Construction

Course Title

Control Panel Design & Construction

Course Date/Venue

Session 1: April 07-11, 2025/Fujairah Meeting Room, Grand Millennium Al Wahda Hotel, Abu Dhabi, UAE Session 2: September 28-October 02, 2025/ Boardroom 1, Elite Byblos Hotel Al Barsha, Sheikh Zayed Road, Dubai, UAE

30 PDHs)

Course Reference

EE0331(OA1)

Course Duration/Credits

Five days/3.0 CEUs/30 PDHs

Course Description







H-SIKC INCLUDED

This practical and highly-interactive course includes various practical sessions and exercises. Theory learnt will be applied using our state-of-the-art simulators.

Control panel design and construction in the oil and gas industry require precision engineering to ensure safe and efficient operation of critical processes. These panels house electrical and instrumentation components for monitoring, controlling, and automating systems such as drilling, production, and pipeline operations. Designed to withstand harsh environments, they must comply with industry standards like IEC, NEC, and ATEX for hazardous locations. Key considerations include explosion-proof enclosures, fail-safe mechanisms, and remote monitoring capabilities to enhance safety and reliability in upstream, midstream, and downstream applications.

This course is designed to provide participants with a detailed and up-to-date overview of Control Panel Design & Construction. It covers the the symbols and describe the abbreviations related to electric circuit drawing and control panel fault; the block, circuit, wiring diagrams and layouts; the circuit logic and analyze circuit drawings; the safe isolation procedures; the logical sequences in fault diagnosis and location; the insulation and continuity testing; and finding fault on a component system comprising of contractors, overload units, timers, relays, switches, breakers, motor starters, variable speed drives and fuses related to pumps, compressors and generators.



EE331(OA1) - Page 1 of 12





Course Objectives

Upon the successful completion of this course, each participant will be able to:-

- Apply and gain an in-depth knowledge on electric circuit drawing interpretation and control panel fault
- Identify the symbols and describe the abbreviations related to electric circuit drawing and control panel fault
- Illustrate block, circuit, wiring diagrams and layouts
- Follow circuit logic and analyze circuit drawings
- Demonstrate safe isolation procedures
- Recognize logical sequences in fault diagnosis and location
- Carryout insulation and continuity testing
- Find fault on a component system comprising of contractors, overload units, timers, relays, switches, breakers, motor starters, variable speed drives and fuses related to pumps, compressors and generators

Exclusive Smart Training Kit - H-STK®



Participants of this course will receive the exclusive "Haward Smart Training Kit" (**H-STK**[®]). The **H-STK**[®] consists of a comprehensive set of technical content which includes electronic version of the course materials conveniently saved in a Tablet **PC**.

Who Should Attend

This course provides a basic overview of all significant aspects and considerations of control panel design and construction for. electrical engineers and technicians, automation and control system engineers, maintenance personnel, project managers and supervisors, electrical contractors and designers, students and recent graduates and those who involved in the practical aspects of electrical control system design and construction.

Training Methodology

All our Courses are including **Hands-on Practical Sessions** using equipment, Stateof-the-Art Simulators, Drawings, Case Studies, Videos and Exercises. The courses include the following training methodologies as a percentage of the total tuition hours:-

30% Lectures

- 20% Practical Workshops & Work Presentations
- 30% Hands-on Practical Exercises & Case Studies
- 20% Simulators (Hardware & Software) & Videos

In an unlikely event, the course instructor may modify the above training methodology before or during the course for technical reasons.



EE331(OA1) - Page 2 of 12





Course Certificate(s)

Internationally recognized certificates will be issued to all participants of the course completed a minimum of 80% of the total tuition hours.

Certificate Accreditations

Certificates are accredited by the following international accreditation organizations:-

British Accreditation Council (BAC)

Haward Technology is accredited by the **British Accreditation Council** for **Independent Further and Higher Education** as an **International Centre**. BAC is the British accrediting body responsible for setting standards within independent further and higher education sector in the UK and overseas. As a BAC-accredited international centre, Haward Technology meets all of the international higher education criteria and standards set by BAC.

• The International Accreditors for Continuing Education and Training (IACET - USA)

Haward Technology is an Authorized Training Provider by the International Accreditors for Continuing Education and Training (IACET), 2201 Cooperative Way, Suite 600, Herndon, VA 20171, USA. In obtaining this authority, Haward Technology has demonstrated that it complies with the **ANSI/IACET 2018-1 Standard** which is widely recognized as the standard of good practice internationally. As a result of our Authorized Provider membership status, Haward Technology is authorized to offer IACET CEUs for its programs that qualify under the **ANSI/IACET 2018-1 Standard**.

Haward Technology's courses meet the professional certification and continuing education requirements for participants seeking **Continuing Education Units** (CEUs) in accordance with the rules & regulations of the International Accreditors for Continuing Education & Training (IACET). IACET is an international authority that evaluates programs according to strict, research-based criteria and guidelines. The CEU is an internationally accepted uniform unit of measurement in qualified courses of continuing education.

Haward Technology Middle East will award **3.0 CEUs** (Continuing Education Units) or **30 PDHs** (Professional Development Hours) for participants who completed the total tuition hours of this program. One CEU is equivalent to ten Professional Development Hours (PDHs) or ten contact hours of the participation in and completion of Haward Technology programs. A permanent record of a participant's involvement and awarding of CEU will be maintained by Haward Technology. Haward Technology will provide a copy of the participant's CEU and PDH Transcript of Records upon request.

Accommodation

Accommodation is not included in the course fees. However, any accommodation required can be arranged at the time of booking.

<u>Course Fee</u>

US\$ 5,500 per Delegate + **VAT**. This rate includes H-STK[®] (Haward Smart Training Kit), buffet lunch, coffee/tea on arrival, morning & afternoon of each day.



EE331(OA1) - Page 3 of 12





Course Instructor(s)

This course will be conducted by the following instructor(s). However, we have the right to change the course instructor(s) prior to the course date and inform participants accordingly:



Dr. Ahmed EI-Sayed, PhD, MSc, BSc, is a **Senior Electrical & Instrumentation Engineer** with over **35 years** of extensive experience in the **Power**, **Petroleum**, **Petrochemical** and **Utilities**. He specializes in HV/LV Equipment, High Voltage Electrical Safety, LV & HV Electrical System, HV Equipments Inspection & Maintenance, HV Switchgear Operation & Maintenance, LV Distribution Switchgear & Equipment, HV Switchgear Maintenance, HV/LV Electrical Authorisation,

Hazardous Area Classification, Power Quality, Disturbance Analysis, Blackout, Power Network, Power Distribution, Power Systems Control, Power Systems Security, Power Electronics, ETAP, Electrical Substations, Tariff Design & Structure Analysis, Engineering Drawings, Codes & Standards, P&ID Reading, Interpretation & Developing, PLC, SCADA, DCS, Process Control, Instrumentation, Automation, Power Generation, Process Control Instrumentation, SIS, SIL, ESD, Alarm Management Systems, Fieldbus Systems and Fiber Optics as well as the service pricing of these. He is currently the Systems Control Manager of Siemens where he is in-charge of Security & Control of Power Transmission Distribution & High Voltage Systems and he further takes part in the Load Records Evaluation & Transmission Services Pricing.

During his career life, Dr. Ahmed has been actively involved in different Power System Activities including Roles in Power System Planning, Analysis, Engineering, **HV Substation** Design, Electrical Service Pricing, Evaluations & Tariffs, Project Management and also in Teaching and Consulting. His vast industrial experience was honed greatly when he joined many International and National Companies such as **Siemens, Electricity Authority** and **ACETO** industries where he focused more on dealing with Technology Transfer, System Integration Process and Improving Localization. He was further greatly involved in manufacturing some of **Power System** and **Control & Instrumentation Components** such as Series of Digital Protection **Relays**, MV VFD, PLC and **SCADA** System with intelligent features.

Dr. Ahmed is well-versed in different electrical and instrumentation fields like Load Programming, Management Concepts, PLC Installation, Operation and Troubleshooting, AC Drives Theory, Application and Troubleshooting, Industrial Power Systems Analysis, AC & DC Motors, Electric Motor Protection, DCS SCADA, Control and Maintenance Techniques, Industrial Intelligent Control System, Power Quality Standards, Power Generators and Voltage Regulators, Circuit Breaker and Switchgear Application and Testing Techniques, Transformer and Switchgear Application, Grounding for Industrial and Commercial Assets, Power Quality and Harmonics, Protective Relays (O/C Protection, Line Differential, Bus Bar Protection and Breaker Failure Relay) and Project Management Basics (PMB).

Dr. Ahmed has **PhD**, **Master's & Bachelor's** degree in **Electrical** and **Instrumentation Engineering** from the **University of Wisconsin Madison**, **USA**. Further, he has numerous papers published internationally in the areas of Power Quality, Superconductive Magnetic Energy Storage, SMES role in Power Systems, Power System **Blackout** Analysis, and Intelligent Load Shedding Techniques for preventing Power System Blackouts, HV **Substation Automation** and Power System Stability.



EE331(OA1) - Page 4 of 12





<u>Course Program</u> The following program is planned for this course. However, the course instructor(s) may modify this program before or during the course for technical reasons with no prior notice to participants. Nevertheless, the course objectives will always be met:

Dav 1

0730 – 0800	Registration & Coffee
0800 - 0815	Welcome & Introduction
0815 - 0830	PRE-TEST
0830 - 0930	Symbols and Abbreviations
0930 - 0945	Break
0945 – 1100	Symbols and Abbreviations (cont'd)
1100 – 1230	Block Diagrams
1230 – 1245	Break
1245 - 1430	Block Diagrams (cont'd)
1430	Lunch & End of Day One

Dav 2

Day	Day 2	
07	730 – 0900	Circuit Diagrams
09	900 - 0915	Break
09	915 – 1100	Circuit Diagrams (cont'd)
11	100 – 1230	Wiring Diagrams and Layouts
12	230 - 1245	Break
12	245 - 1430	Wiring Diagrams and Layouts (cont'd)
	1430	Lunch & End of Day Two

Dav 3

- 0930	Following Circuit Logic
- 0945	Break
- 1100	Following Circuit Logic (cont'd)
- 1215	Analyzing Circuit Drawings
- 1230	Break
- 1430	Analyzing Circuit Drawings (cont'd)
430	Lunch & End of Day Three
	- 0945 - 1100 - 1215 - 1230 - 1430

Dav 4

0730 – 0930	Safe Isolation Procedures
0930 - 0945	Break
0945 – 1100	Safe Isolation Procedures (cont'd)
1100 – 1215	Logical Sequences in Fault Diagnosis and Location
1215 – 1230	Break
1230 - 1430	Logical Sequences in Fault Diagnosis and Location (cont'd)
1430	Lunch & End of Day Four

Dav 5

1	Dayo	
	0730 - 0930	Insulation and Continuity Testing
	0930 - 0945	Break
	0945 – 1100	Insulation and Continuity Testing (cont'd)
	1100 – 1215	Practical Fault Finding on Component Systems
		Contractors • Overload Units • Timers • Relays • Switches • Breakers



EE331(OA1) - Page 5 of 12





1215 – 1230	Break
	Practical Fault Finding on Component Systems (cont'd)
1230 - 1400	Motor Starters • Variable Speed Drives and Fuses Typically Used for Pumps
	Compressors Generators
1400 - 1415	POST-TEST
1415 - 1430	Presentation of Course Certificates
1430	Lunch & End of Course



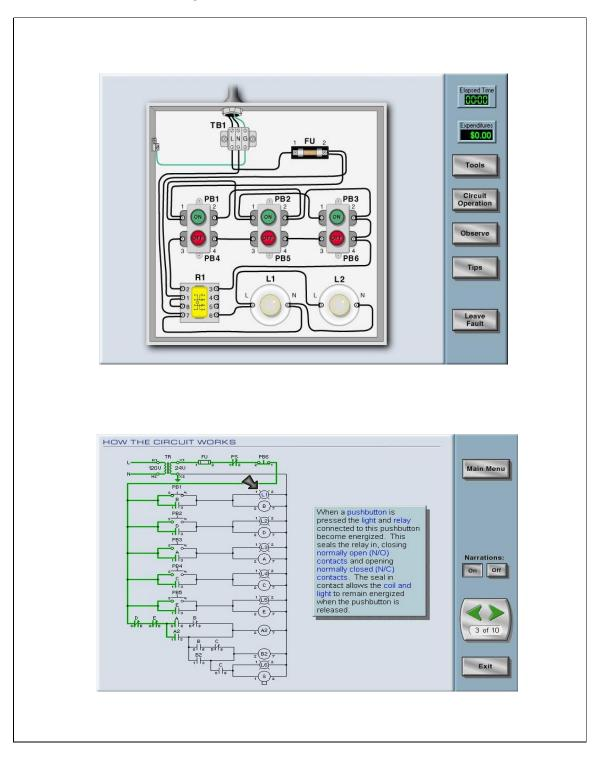
EE331(OA1) - Page 6 of 12





Simulators (Hands-on Practical Sessions)

Practical sessions will be organized during the course for delegates to practice the theory learnt. Delegates will be provided with an opportunity to carryout various exercises using our state-of-the-art "Haward Troubleshooting", "Haward Electric & Control Board" and "Switchgear" simulators.

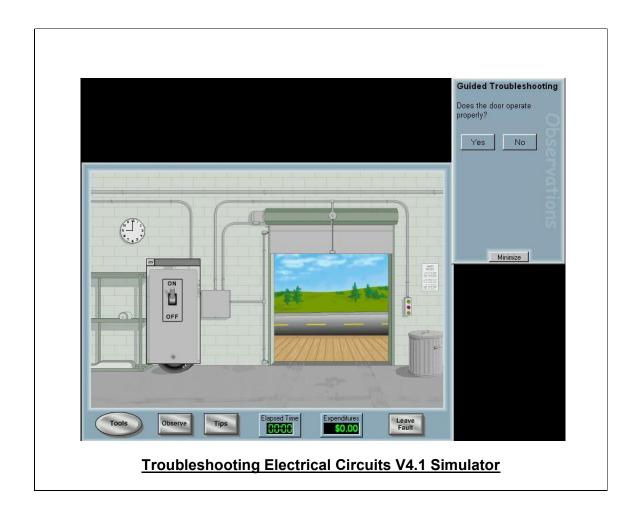





EE331(OA1) - Page 7 of 12











EE331(OA1) - Page 8 of 12









EE331(OA1) - Page 9 of 12









EE331(OA1) - Page 10 of 12










EE331(OA1) - Page 11 of 12







Course Coordinator Mari Nakintu, Tel: +971 2 30 91 714, Email: mari1@haward.org



EE331(OA1) - Page 12 of 12

