

## COURSE OVERVIEW IE0650 Telecom Transmission Systems

<u>Course Title</u> Telecom Transmission Systems

#### Course Date/Venue

Session 1: April 21-25, 2025/Fujairah Meeting Room, Grand Millennium Al Wahda Hotel, Abu Dhabi, UAE Session 2: October 19-23, 2025/Boardroom 1, Elite Byblos Hotel Al Barsha, Sheikh Zayed Road, Dubai, UAE

Course Reference

#### **Course Duration/Credits**

Five days/3.0 CEUs/30 PDHs

#### Course Description









This practical and highly-interactive course includes various practical sessions and exercises. Theory learnt will be applied using one of our state-of-the-art simulators.

This hands-on training demonstrates the techniques and methods used to design low voltage systems for these projects. All aspects of design from point-offeed through horizontal and vertical distribution systems to the workstation will be discussed in the course.

This course is designed to provide participants with a detailed and up-to-date overview of Telecom Transmission Systems. It covers the recommended telecommunications design sequence, benefits. determinina number and type, size of telecommunication closets and calculating space; backbone closets, cables, rules and regulations of network; the interface locations, space allocation and satellite closets; the horizontal distribution systems, components of an underfloor system, cellular floor systems, raised floor systems, EIA/TIA Standards, LAN overview and ISDN; the ceiling zone distribution systems, voice and data requirements, poke-thru method and UTC systems, how to plan and design telecommunication distribution systems.



IE0650 - Page 1 of 9



IE0650-04-25 |Rev.04 |31 January 2025



During this interactive course, participants will learn the conduit distribution systems, design standards for public telephones, NEC and National Electrical Safety Code and wiring guidelines; installation costs and maintenance costs, minimum point of presence and the methods of fire stopping; the main terminal planning and equipment of designing telecommunications distribution systems, service entrances for NEC and NESC Standards.

## Course Objectives

Upon the successful completion of this course, each participant will be able to :-

- Apply and gain an in-depth knowledge on telecom transmission systems
- Become familiar with the recommended telecommunications design sequence including the benefits, determining type, number and size of telecommunication closets and calculating space
- Have a good understanding of backbone closets and cables including the rules and regulations of network
- Learn the interface locations, space allocation and satellite closets
- List and explain the different horizontal distribution systems, components of an underfloor system, cellular floor systems, raised floor systems, EIA/TIA Standards, LAN overview and ISDN
- Describe the ceiling zone distribution systems, voice and data requirements, poke-thru method and UTC systems as well as know how to plan and design telecommunication distribution systems
- Identify the conduit distribution systems, design standards for public telephones, NEC and National Electrical Safety Code and wiring guidelines
- Compare installation costs and maintenance costs & become aware of the minimum point of presence and the methods of fire stopping
- Understand the main terminal planning and equipment of designing telecommunications distribution systems as well as the service entrances for NEC and NESC Standards

## Exclusive Smart Training Kit - H-STK®



Participants of this course will receive the exclusive "Haward Smart Training Kit" (**H-STK**<sup>®</sup>). The **H-STK**<sup>®</sup> consists of a comprehensive set of technical content which includes electronic version of the course materials conveniently saved in a Tablet **PC**.

# Who Should Attend

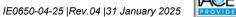
This course provides an overview of all significant aspects and considerations of telecom transmission systems for communications, project, civil, electrical and mechanical engineers involved in building design and layout.

## <u>Course Fee</u>

**US\$ 5,500** per Delegate + **VAT**. This rate includes H-STK<sup>®</sup> (Haward Smart Training Kit), buffet lunch, coffee/tea on arrival, morning & afternoon of each day.



IE0650 - Page 2 of 9







## Course Certificate(s)

Internationally recognized certificates will be issued to all participants of the course who completed a minimum of 80% of the total tuition hours.

#### **Certificate Accreditations**

Certificates are accredited by the following international accreditation organizations: -



British Accreditation Council (BAC)

Haward Technology is accredited by the **British Accreditation Council** for **Independent Further and Higher Education** as an **International Centre**. BAC is the British accrediting body responsible for setting standards within independent further and higher education sector in the UK and overseas. As a BAC-accredited international centre, Haward Technology meets all of the international higher education criteria and standards set by BAC.



# The International Accreditors for Continuing Education and Training (IACET - USA)

Haward Technology is an Authorized Training Provider by the International Accreditors for Continuing Education and Training (IACET), 2201 Cooperative Way, Suite 600, Herndon, VA 20171, USA. In obtaining this authority, Haward Technology has demonstrated that it complies with the **ANSI/IACET 2018-1 Standard** which is widely recognized as the standard of good practice internationally. As a result of our Authorized Provider membership status, Haward Technology is authorized to offer IACET CEUs for its programs that qualify under the **ANSI/IACET 2018-1 Standard**.

Haward Technology's courses meet the professional certification and continuing education requirements for participants seeking **Continuing Education Units** (CEUs) in accordance with the rules & regulations of the International Accreditors for Continuing Education & Training (IACET). IACET is an international authority that evaluates programs according to strict, research-based criteria and guidelines. The CEU is an internationally accepted uniform unit of measurement in qualified courses of continuing education.

Haward Technology Middle East will award **3.0 CEUs** (Continuing Education Units) or **30 PDHs** (Professional Development Hours) for participants who completed the total tuition hours of this program. One CEU is equivalent to ten Professional Development Hours (PDHs) or ten contact hours of the participation in and completion of Haward Technology programs. A permanent record of a participant's involvement and awarding of CEU will be maintained by Haward Technology. Haward Technology will provide a copy of the participant's CEU and PDH Transcript of Records upon request.



IE0650 - Page 3 of 9





#### Course Instructor (s)

This course will be conducted by the following instructor(s). However, we have the right to change the course instructor(s) prior to the course date and inform participants accordingly:



Mr. Taiseer Ali, MSc, BSc, is a Senior Electrical & Telecommunications Engineer with over 30 years of extensive experience and academic experience as a University Professor specializing in Power System Protection and Relaying, Power Distribution, HV/LV Equipment, High Voltage Electrical Safety, LV & HV Electrical System, HV Equipments Inspection & Maintenance, HV Switchgear Operation & Maintenance, LV Distribution Switchgear & Equipment, Lock & Tag Out, Circuit Breakers & Switchgears, Portable Cables, Transformers, Gas Insulated Substations (GIS), HV Substation Inspection & Reporting, HV Cable

Design, HV Electrical System Commissioning, HV Equipments Inspection & Maintenance, Electrical Signal Analysis (ESA), Electrical Equipment Circuits, Wiring & Testing, Electronic Circuits, Electrostatic Discharge (ESD), Distributed Control System (DCS) Applications & Troubleshooting, SCADA & Industrial Communication, Process Logic Controller (PLC), Load Flow Calculation, Cable Installation, Transformer Maintenance, Electrical Safety, Electrical Drawing, Power Generation & Transmission, Power Distribution & Network, Protection Relays, Electrical Troubleshooting, Earthing, Bonding, Lightning & Surge Protection, UPS & Battery, Instrumentation & Control, Process Control & Instrumentation, Industrial Communication, Flow Measurement. Level Measurement. Temperature & Vibration Measurement, Measurement Instrumentation, Pressure Measurement, Analytical Instrumentation, Calibration & Testing Procedures, Final Control Elements, Control Loops Operation, Control Panels, Power Generation, Power Transformers, Uninterruptible Power Systems (UPS), Battery Chargers, AC & DC Transmission, Distribution Network, Grid Input Assessment, Load Flow, Short Circuit, Smart Grid, Grounding, Electrical Equipment, Electrical Motors & Drives, Power System Harmonics, Electrical Substation Design, Power Cable Testing & Fault Location, Circuit Breakers & Switchgears, Electrical Distribution Design, Installation & Commissioning and HVDC Transmission & Control, Advanced Networking, Datron Maintenance, Cisco Internet, Data Base Access, Advanced Computer, AutoCAD, Standard Radio Devices, Advanced Calibration, Repair and Maintenance of VHF Portable Role, Combat Vehicle Reconnaissance 76mm and Target Engagement Using Simulaser.

During his career life, Mr. Taiseer has gained his expertise and thorough practical experience through handling challenging positions such as being the Head of the Command Control & Communication Department, Head of the Academic and Technical Branch, Chief of the Frequency Branch, Commander, Electrical Engineer, Spectrum Management Engineer, Safety Engineer, Engineering Manager, Electrical Engineering Head, Quality Control Department Head, Engineering Supervisor and Lecturer/Instructor for various companies and universities such as the Yarmouk University, C3 Directorate, JAF C3 Communication Workshops, Jordan Armed Forces Joint Officer and Military Communication College and multi-national companies and institutes.

Mr. Taiseer has a **Master's** degree in **Industrial Engineering/Engineering Management** and a **Bachelor** degree in **Electrical/Communication Engineering**. Further, he is a **Certified Instructor/Trainer** and delivered various trainings internally in his previous companies.



IE0650 - Page 4 of 9





#### Training Methodology

All our Courses are including **Hands-on Practical Sessions** using equipment, State-of-the-Art Simulators, Drawings, Case Studies, Videos and Exercises. The courses include the following training methodologies as a percentage of the total tuition hours:-

- 30% Lectures
- 20% Practical Workshops & Work Presentations
- 30% Hands-on Practical Exercises & Case Studies
- 20% Simulators (Hardware & Software) & Videos

In an unlikely event, the course instructor may modify the above training methodology before or during the course for technical reasons.

#### **Accommodation**

Accommodation is not included in the course fees. However, any accommodation required can be arranged at the time of booking.

#### Course Program

The following program is planned for this course. However, the course instructor(s) may modify this program before or during the course for technical reasons with no prior notice to participants. Nevertheless, the course objectives will always be met:

0730 - 0800	Registration & Coffee
0800 - 0815	Welcome & Introduction
0815 - 0830	PRE-TEST
0830 - 0945	Recommended Telecommunications Design Sequence
0945 - 1000	Break
1000 - 1145	Benefits • Determining Type • Number & Size of Telecommunications
	Closets • Calculating Space
1145 - 1200	Break
1200 - 1330	Benefits • Determining Type • Number & Size of Telecommunications
	Closets • Calculating Space (cont'd)
1330 - 1430	Backbone Closets Cables • Rule & Regulations of Network
1430	Lunch & End of Day One.

#### Day 1

#### Day 2

0730 - 0900	Interface Locations • Space Allocation; Satellite Closets
0900 - 0915	Break
0915 - 1045	Interface Locations • Space Allocation • Satellite Closets (cont'd)
1100 1000	Horizontal Distribution Systems • Components of an Underfloor
1100 - 1230	System; Cellular Floor Systems • Raised Floor Systems; EIA/TIA
	Standards • LAN Overview • ISDN
1230 - 1245	Break
	Horizontal Distribution Systems • Components of an Underfloor
1245 - 1430	System • Cellular Floor Systems • Raised Floor Systems • EIA/TIA
	Standards • LAN Overview • ISDN (cont'd)
1430	Lunch & End of Day Two



IE0650 - Page 5 of 9





#### Day 3

0730 - 0900	Ceiling Zone Distribution Systems • Voice & Data Requirements •
	Poke-Thru Method
0900 - 0915	Break
0915 - 1100	UTC Systems • How to Plan and Design
1100 - 1230	Conduit Distribution Systems • Design Standards for Public
	Telephones • NEC & National Electrical Safety Code • Wiring
	Guidelines
1230 - 1245	Break
1245 - 1430	Conduit Distribution Systems • Design Standards for Public
	Telephones, NEC • National Electrical Safety Code • Wiring
	Guidelines (cont'd)
1430	Lunch & End of Day Three

#### Day 4

0730 - 0900	Installation Costs versus Maintenance Costs
0900 - 0915	Break
0915 - 1100	Minimum Point of Presence • Fire Stopping
1100 - 1230	Minimum Point of Presence • Fire Stopping (cont'd)
1230 - 1245	Break
1245 - 1430	Main Terminal Planning & Equipment
1430	Lunch & End of Day Four
	0900 - 0915 0915 - 1100 1100 - 1230 1230 - 1245 1245 - 1430

#### Day 5

0730 - 0900	Service Entrances • NEC & NESC Standards
0900 - 0915	Break
0915 - 1045	Service Entrances • NEC & NESC Standards (cont'd)
1100 - 1230	Service Entrances • NEC & NESC Standards (cont'd)
1230 - 1245	Break
1245 – 1345	Service Entrances • NEC & NESC Standards (cont'd)
1345 – 1400	Course Conclusion
1400 - 1415	POST-TEST
1415 – 1430	Presentation of Certificates
1430	Lunch & End of Course



IE0650 - Page 6 of 9





## Simulator (Hands-on Practical Sessions)

Practical sessions will be organized during the course for delegates to practice the theory learnt. Delegates will be provided with an opportunity to carryout various exercises using one of our state-of-the-art simulators "Allen Bradley SLC 500", "AB Micrologix 1000 (Digital or Analog)", "AB SLC5/03", "AB WS5610 PLC", "Siemens S7-1200", Siemens S7-400" "Siemens SIMATIC S7-300", "Siemens S7-200" "GE Fanuc Series 90-30 PLC", "Siemens SIMATIC Step 7 Professional Software", and "HMI SCADA".



Allen Bradley SLC 500 Simulator



Allen Bradley Micrologix 1000 Simulator (Analog)



Allen Bradley WS5610 PLC Simulator PLC5



<u>Allen Bradley Micrologix 1000</u> <u>Simulator (Digital)</u>



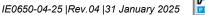
Allen Bradley SLC 5/03



#### Siemens S7-1200 Simulator



IE0650 - Page 7 of 9









Siemens S7-400 Simulator



Siemens SIMATIC S7-300






GE Fanuc Series 90-30 PLC Simulator



IE0650 - Page 8 of 9







# **Course Coordinator**

Mari Nakintu, Tel: +971 2 30 91 714, Email: mari1@haward.org



IE0650 - Page 9 of 9

