

# COURSE OVERVIEW ME0384 Practical Fundamentals of HVAC

#### **Course Title**

Practical Fundamentals of HVAC

#### **Course Date/Venue**

Session 1: June 16-20, 2025/Fujairah Meeting Room, Grand Millennium Al Wahda Hotel, Abu Dhabi, UAE

Session 2: November 23-27, 2025/Boardroom 1, Elite Byblos Hotel Al Barsha, Sheikh Zayed Road, Dubai, UAE



ME0384

#### **Course Duration/Credits**

Five days/3.0 CEUs/30 PDHs

#### **Course Description**

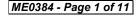






- (1) Industrial Facility Visit: Course participants will be taken to an industrial facility where they will practice testing, maintenance and troubleshooting. In case that this course is organized inside client premises (In-House), then client shall provide access to its HVAC and refrigeration workshop for practical sessions.
- (2) <u>HVAC Simulator</u>: Participants will use in the class the state-of-the-art HVAC Simulator to practice some of the skills learnt.

This course is designed to provide participants with a detailed and up-to-date overview of HVAC Systems. It covers the importance and components of an HVAC system; the basic principles of heat transfer and thermodynamics; the heating systems, cooling systems, ventilation systems and air distribution systems; the HVAC system controls, control strategies, building automation systems (BAS) and energy management and optimization; the energy efficiency measures for HVAC systems, energy-saving technologies, HVAC system maintenance and optimization and green building standards and certifications; and the factors affecting indoor air quality, pollutant sources and their health effects and air filtration and purification systems.























During this interactive course, participants will learn the importance of indoor air quality through ventilation strategies and load calculation and system sizing; the HVAC system installation best practices, commissioning process, testing and balancing procedures and start-up and performance verification; the preventive maintenance tasks for HVAC systems, troubleshooting, safety precautions during maintenance and repairs and documentation and record-keeping; the hydronic systems and types of air conditioning systems; and the ductwork design and installation.

#### **Course Objectives**

Upon the successful completion of this course, each participant will be able to:-

- Apply and gain an in-depth knowledge on HVAC systems
- Discuss the importance and components of an HVAC system including the basic principles of heat transfer and thermodynamics
- Recognize the heating systems, cooling systems, ventilation systems and air distribution systems
- Carryout HVAC system controls, control strategies, building automation systems (BAS) and energy management and optimization
- Apply energy efficiency measures for HVAC systems, energy-saving technologies, HVAC system maintenance and optimization and green building standards and certifications
- Identify the factors affecting indoor air quality, pollutant sources and their health effects and air filtration and purification systems
- Improve indoor air quality through ventilation strategies and apply load calculation and system sizing
- Employ HVAC system installation best practices, commissioning process, testing and balancing procedures and start-up and performance verification
- Implement preventive maintenance tasks for HVAC systems, troubleshooting, safety precautions during maintenance and repairs and documentation and record-keeping
- Recognize hydronic systems and types of air conditioning systems as well as apply ductwork design and installation

#### Exclusive Smart Training Kit - H-STK®



Participants of this course will receive the exclusive "Haward Smart Training Kit" (**H-STK**®). The **H-STK**® consists of a comprehensive set of technical content which includes **electronic version** of the course materials conveniently saved in a **Tablet PC**.

#### **Who Should Attend**

This course provides an overview of all significant aspects and considerations of HVAC systems for HVAC technicians, mechanical engineers, facility managers, building contractors, building inspectors, energy auditors and architects.











#### Course Certificate(s)

Internationally recognized certificates will be issued to all participants of the course who completed a minimum of 80% of the total tuition hours.

#### **Certificate Accreditations**

Certificates are accredited by the following international accreditation organizations:

BAC

#### **British Accreditation Council (BAC)**

Haward Technology is accredited by the British Accreditation Council for Independent Further and Higher Education as an International Centre. BAC is the British accrediting body responsible for setting standards within independent further and higher education sector in the UK and overseas. As a BAC-accredited international centre, Haward Technology meets all of the international higher education criteria and standards set by BAC.

The International Accreditors for Continuing Education and Training (IACET - USA)

Haward Technology is an Authorized Training Provider by the International Accreditors for Continuing Education and Training (IACET), 2201 Cooperative Way, Suite 600, Herndon, VA 20171, USA. In obtaining this authority, Haward Technology has demonstrated that it complies with the ANSI/IACET 2018-1 Standard which is widely recognized as the standard of good practice internationally. As a result of our Authorized Provider membership status, Haward Technology is authorized to offer IACET CEUs for its programs that qualify under the ANSI/IACET 2018-1 Standard.

Haward Technology's courses meet the professional certification and continuing education requirements for participants seeking Continuing Education Units (CEUs) in accordance with the rules & regulations of the International Accreditors for Continuing Education & Training (IACET). IACET is an international authority that evaluates programs according to strict, researchbased criteria and guidelines. The CEU is an internationally accepted uniform unit of measurement in qualified courses of continuing education.

Haward Technology Middle East will award 3.0 CEUs (Continuing Education Units) or 30 PDHs (Professional Development Hours) for participants who completed the total tuition hours of this program. One CEU is equivalent to ten Professional Development Hours (PDHs) or ten contact hours of the participation in and completion of Haward Technology programs. A permanent record of a participant's involvement and awarding of CEU will be maintained by Haward Technology. Haward Technology will provide a copy of the participant's CEU and PDH Transcript of Records upon request.











#### Course Instructor(s)

This course will be conducted by the following instructor(s). However, we have the right to change the course instructor(s) prior to the course date and inform participants accordingly:



Mr. Mustafa Fadel is a Senior HVAC Engineer with over 25 years of industrial experience in the field. His specialization widely covers Aspen HYSYS, HVAC System, HVAC Equipment Terminology, HVAC System Block Load Calculation, HVAC System Development of Drawings, Air Distribution System, Basic Chiller Water System Design & Selection, Pump Design & Selection, Rotating & Static Equipment, Cooling Tower Design, Boiler

Design & Selection, Energy Management & Value Engineering for Mechanical System, Mechanical Ventilation, Smoke Ventilation, Staircase Pressurization, System Design & Development of Drawings, Data Center Design, Precision AC Equipment Selection, Refrigeration Systems, Air Cooler Design, Chillers, Mass & Heat Transfer, Electromechanical, Rotating & Static Equipment including Heat Exchangers, Piping & Pipeline, Pressure Vessels, Valves, Tanks Turbines, Compressors, Motors, Pumps, Evaporators, Condensers, Blowers and Fans, Maintenance Planning & Scheduling, Root Cause Failure Analysis, Performance Calculations, Reliability Maintenance and Corrective & Preventive Maintenance. Further, he is also well-versed in HSE Management, KPI's, CMMS and AutoCAD as well as in various international standards such as the ASHRAE, API, ASTM, ASME, AMCA, NFPA and SMACNA. Currently, he is the HVAC&R Specialist in SEGAS LNG Plant wherein he is responsible for the implementation, construction and maintenance strategy for industrial HVAC&R equipment.

During his career life, Mr. Fadel has gained his practical and field experience through his various significant positions and dedication as the **Section Head**, **Project Manager**, **HVAC System Consultant Engineer**, **Mechanical Engineer**, **HVAC&R Instructor** and **Senior Technical Consultant** for international companies and universities like the **Foster Wheeler**, **Technip**-Italy, Borner Company, Union FENOSA Gas, Asphalt Bitumen, King Khalid University, Alexandria Petroleum Company, FAWAZ Company, Marium Corporation and many more.

Mr. Fadel has a **Bachelor** degree in **Power Mechanical Engineering**. Further, he is a **Certified Instructor/Trainer**, a **Certified Internal Verifier/Assessor/Trainer** by the **Institute of Leadership & Management (ILM)** and an active member of the American Society of Heating Refrigetaring and Air Conditioning Engineers (**ASHRAE**), **USA**. He has further delivered and participated numerous engineering and inspection projects, trainings, courses, seminars and conferences globally.

#### **Course Fee**

**US\$ 5,500** per Delegate + **VAT**. This rate includes H-STK<sup>®</sup> (Haward Smart Training Kit), buffet lunch, coffee/tea on arrival, morning & afternoon of each day.

#### Accommodation

Accommodation is not included in the course fees. However, any accommodation required can be arranged at the time of booking.















#### **Training Methodology**

All our Courses are including **Hands-on Practical Sessions** using equipment, State-of-the-Art Simulators, Drawings, Case Studies, Videos and Exercises. The courses include the following training methodologies as a percentage of the total tuition hours:-

30% Lectures

20% Practical Workshops & Work Presentations

30% Hands-on Practical Exercises & Case Studies

20% Simulators (Hardware & Software) & Videos

In an unlikely event, the course instructor may modify the above training methodology before or during the course for technical reasons.

#### **Course Program**

The following program is planned for this course. However, the course instructor(s) may modify this program before or during the course for technical reasons with no prior notice to participants. Nevertheless, the course objectives will always be met:

Day 1

<u> j   ·                                  </u>	
0730 - 0800	Registration & Coffee
0800 - 0815	Welcome & Introduction
0815 - 0830	PRE-TEST
0830 - 0930	Introduction to HVAC Systems  HVAC (Heating, Ventilation, and Air Conditioning) Systems • Importance of HVAC Systems in Residential, Commercial, and Industrial Buildings • Basic Principles of Heat Transfer and Thermodynamics • Components of an HVAC System: Heating Units, Cooling Units, Air Handlers, Ductwork, and Controls
0930 - 0945	Break
0945 - 1100	Heating Systems Types of Heating Systems: Furnaces, Boilers, Heat Pumps • Heat Generation and Distribution Methods • Energy Sources for Heating: Gas, Oil, Electricity • Heating System Components: Burners, Heat Exchangers, Fans, and Controls
1100 – 1215	Cooling Systems Types of Cooling Systems: Air Conditioners, Chillers • Refrigeration Cycle and its Components: Compressors, Condensers, Expansion Valves, Evaporators • Refrigerants and their Environmental Impact • Cooling System Controls and Maintenance
1215 - 1230	Break
1230 - 1330	Ventilation Systems Importance of Ventilation in Maintaining Indoor Air Quality • Natural Ventilation vs. Mechanical Ventilation • Ventilation System Components: Fans, Ductwork, Air Filters • Ventilation Rates and Standards
1330 - 1420	Air Distribution Systems  Types of Air Distribution Systems: Ducted Systems, Ductless Systems •  Ductwork Design and Layout • Airflow Calculations and Balancing • Air Registers, Diffusers, and Grilles
1420 - 1430	Recap Using this Course Overview, the Instructor(s) will Brief Participants about the Topics that were Discussed Today and Advise Them of the Topics to be Discussed Tomorrow
1430	Lunch & End of Day One















Day 2

0730 - 0930	Controls & Automation  HVAC System Controls: Thermostats, Sensors, Actuators • Control Strategies:  On/Off Control, Proportional Control, PID Control • Building Automation Systems (BAS) • Energy Management and Optimization
0930 - 0945	Break
0945 - 1100	Energy Efficiency & Sustainability Energy Efficiency Measures for HVAC Systems • Energy-saving Technologies: Variable Speed Drives, Heat Recovery Systems • HVAC System Maintenance and Optimization • Green Building Standards and Certifications
1100 – 1215	Indoor Air Quality Factors Affecting Indoor Air Quality • Pollutant Sources and their Health Effects • Air Filtration and Purification Systems • Ventilation Strategies for Improving Indoor Air Quality
1215 - 1230	Break
1230 - 1330	Load Calculation & System Sizing Load Calculation Methods • Factors Influencing Heat Gain and Heat Loss in Buildings • Sizing HVAC Equipment Based on Load Calculations • Equipment Selection and Efficiency Considerations
1330 - 1420	Installation & Commissioning  HVAC System Installation Best Practices • Commissioning Process and its Importance • Testing and Balancing Procedures • Start-up and Performance Verification
1420 – 1430	Recap Using this Course Overview, the Instructor(s) will Brief Participants about the Topics that were Discussed Today and Advise Them of the Topics to be Discussed Tomorrow
1430	Lunch & End of Day Two

Day 3

Day 3	
0730 – 0930	Maintenance & Troubleshooting Preventive Maintenance Tasks for HVAC Systems • Troubleshooting Common HVAC Problems • Safety Precautions during Maintenance and Repairs • Documentation and Record-keeping
0930 - 0945	Break
0945 – 1100	Hydronic Systems Hydronic Heating and Cooling Systems • Components of Hydronic Systems: Boilers, Pumps, Piping, and Valves • Balancing and Zoning in Hydronic Systems • Maintenance and Optimization of Hydronic Systems
1100 – 1215	Air Conditioning Systems Types of Air Conditioning Systems: Central Air Conditioners, Split Systems, Packaged Units • Air Distribution in Air Conditioning Systems • System Controls and Refrigerant Charging • Troubleshooting Common Air Conditioning Issues
1215 - 1230	Break
1230 - 1330	Ductwork Design & Installation  Ductwork Design Principles: Pressure Losses, Air Velocity, Duct Sizing •  Duct Materials and Insulation • Duct Sealing and Leakage Testing • Airflow Measurement and Balancing Techniques













1330 - 1420	Building Energy Management Systems Building Energy Management Systems (BEMS) • Components and Functionality of BEMS • Energy Monitoring and Optimization through BEMS • Integration of HVAC Systems with BEMS
1420 – 1430	Recap Using this Course Overview, the Instructor(s) will Brief Participants about the Topics that were Discussed Today and Advise Them of the Topics to be Discussed Tomorrow
1430	Lunch & End of Day Three

Day 4	
0730 – 0930	Advanced HVAC Technologies  Emerging Trends in HVAC Technology • Energy-efficient HVAC Equipment and Systems • Smart HVAC Controls and Connectivity • Integration of
	Renewable Energy Sources with HVAC Systems  Break
0930 - 0945	
0945 - 1100	Retrofitting & Upgrading HVAC Systems  Assessment of Existing HVAC Systems • Energy-saving Opportunities in Retrofit Projects • Upgrading and Optimizing HVAC Equipment • Financial and Environmental Considerations in Retrofitting
	Energy Auditing & Performance Evaluation
1100 – 1215	Energy Auditing • Energy Audit Process and Methodologies • Performance
	Evaluation of HVAC Systems • Energy-saving Opportunities through Audits
1215 - 1230	Break
1230 - 1330	Refrigerants & Environmental Considerations  Environmental Impact of Refrigerants • Transitioning to Low-GWP (Global Warming Potential) Refrigerants • Refrigerant Management and Leak Detection • Compliance with Regulations and Standards
1330 - 1420	HVAC System Controls & Integration
	Advanced Control Strategies for HVAC Systems • Integration of Multiple
	HVAC Systems • Communication Protocols and Interfaces • Demand
	Response and Load Management
1420 – 1430	Recap
	Using this Course Overview, the Instructor(s) will Brief Participants about the
	Topics that were Discussed Today and Advise Them of the Topics to be
	Discussed Tomorrow
1430	Lunch & End of Day Four











### Day 5

Day 5	
0730 – 0930	Commissioning & Retro-commissioning Commissioning Process for New HVAC Systems • Retro-commissioning of Existing HVAC Systems • Performance Testing and Verification • Continuous Commissioning for Ongoing Optimization
0930 - 0945	Break
0945 – 1100	Energy Codes & Standards Energy Codes and Standards related to HVAC Systems • ASHRAE Standards and Guidelines • Compliance Requirements and Certification Programs • Impact of Energy Codes on HVAC System Design and operation
1100 – 1215	Maintenance & Service Contracts Importance of Regular Maintenance for HVAC systems • Components of a Maintenance Plan • Service Contracts and Agreements • Troubleshooting and Repair Procedures
1215 - 1230	Break
1230 - 1300	Building Automation & Control Systems (BACS)  Building Automation and Control Systems • Integration of HVAC Systems with BACS • Remote Monitoring and Control Capabilities • Energy Optimization through BACS
1300 - 1345	HVAC System Life Cycle Analysis Life Cycle Assessment (LCA) of HVAC Systems • Environmental Impact of HVAC System Components • Evaluating Energy Consumption and Emissions • Designing for Sustainability and Life Cycle Cost Analysis
1345 – 1400	Course Conclusion Using this Course Overview, the Instructor(s) will Brief Participants about the Course Topics that were Covered During the Course
1400 – 1415	POST-TEST
1415 – 1430	Presentation of Course Certificates
1430	Lunch & End of Course











# **Practical Sessions/Site Visit**
































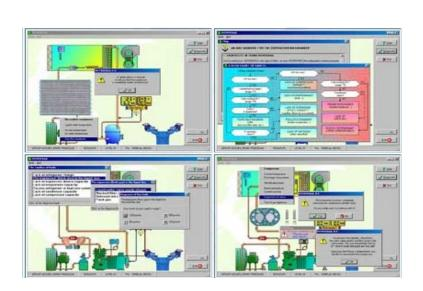




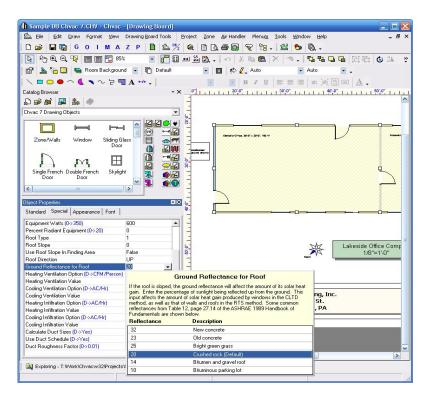




### **Simulator (Hands-on Practical Sessions)**



### **KOTZA HVAC Simulator**



**Elite CHVAC Simulator** 

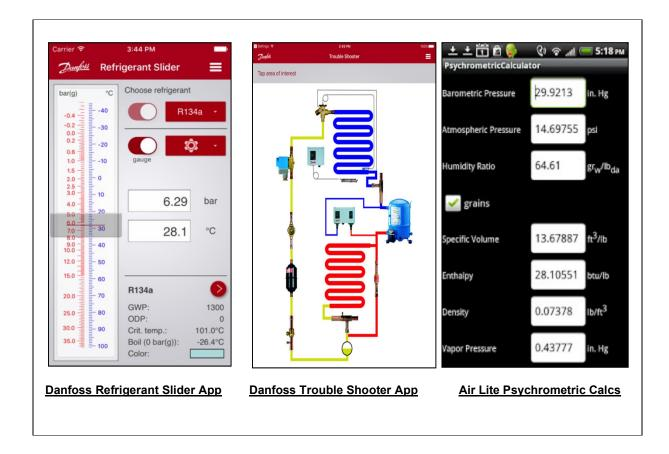












## **Course Coordinator**

Mari Nakintu, Tel: +971 2 30 91 714, Email: mari1@haward.org



