

# **COURSE OVERVIEW ME0027** Centrifugal Pump Selection, Construction, Operation, Maintenance, **Repair & Troubleshooting**

o CEUS

30 PDHs)

## **Course Title**

Centrifugal Pump Selection, Construction, Operation, Maintenance, Repair & Troubleshooting

#### **Course Date/Venue**

January 05-09, 2025/TBA Meeting Room, Hilton Kuwait Resort, Mangaf, Kuwait City, Kuwait

**Course Reference** ME0027

**Course Duration/Credits** Five days/3.0 CEUs/30 PDHs

### **Course Description**







This practical and highly-interactive course includes various practical sessions and exercises. Theory learnt will be applied using our state-of-the-art simulators.

This course is designed to provide participants a detailed and up-to-date overview of centrifugal pump selection, operation, construction. maintenance. repair and troubleshooting. It covers the pump types and terminology; the operating characteristics of centrifugal pumps; the centrifugal pump specification and selection; the pump and system hydraulics; the pump construction; the packing and mechanical seals; and the mechanical seal systems.

At the completion of the course, participants will be able to apply proper mechanical seal failure analysis and troubleshooting; mechanical seal maintenance and repair; bearing care and maintenance; couplings and alignment; and centrifugal pump maintenance and repair.

The course will also cover the pump reliability including predictive/preventive. the systematic approach, addressing pump vibrations, building availability data, analyzing pump costs and initiating pump reliability improvement program.



ME0027 - Page 1 of 7





#### **Course Objectives**

Upon the successful completion of this course, each participant will be able to: -

- Apply and gain an in-depth knowledge on the selection, construction, operation, maintenance, repair and troubleshooting of centrifugal pumps
- Discuss the different types of pumps, terminology, specifications and standards •
- Identify the pump and system hydraulics and classify the hydraulic components in pump construction
- Properly maintain bearings and describe the importance of couplings, mechanical seals, • alignment and various maintenance and reliability programs to analyze and minimize pump costs and improve its reliability

### **Exclusive Smart Training Kit - H-STK**



Participants of this course will receive the exclusive "Haward Smart Training Kit" (H-STK®). The H-STK® consists of a comprehensive set of technical content which includes electronic version of the course materials conveniently saved in a Tablet PC.

#### Who Should Attend

This course provides an overview of all significant aspects and considerations of centrifugal pump for those who are involved in the selection, construction, operation, maintenance, repair and troubleshooting. Plant and maintenance engineers, process engineers, maintenance personnel, supervisors and reliability specialists working in a wide variety of process plant environments such as petrochemical, plastics, power utilities, oil, gas, refineries, water utilities and wastewater treatment facilities will definitely benefit from the practical approach of this course. Further, the course is highly valuable to senior maintenance technical staff involved with pump operation, maintenance and troubleshooting.

#### Training Methodology

All our Courses are including Hands-on Practical Sessions using equipment, State-of-the-Art Simulators, Drawings, Case Studies, Videos and Exercises. The courses include the following training methodologies as a percentage of the total tuition hours: -

#### 30% Lectures

- 20% Practical Workshops & Work Presentations
- 30% Hands-on Practical Exercises & Case Studies
- Simulators (Hardware & Software) & Videos 20%

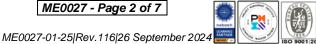
In an unlikely event, the course instructor may modify the above training methodology before or during the course for technical reasons.

#### **Course Fee**

US\$ 5,500 per Delegate. This rate includes H-STK® (Haward Smart Training Kit), buffet lunch, coffee/tea on arrival, morning & afternoon of each day.



ME0027 - Page 2 of 7





## Course Certificate(s)

Internationally recognized certificates will be issued to all participants of the course who completed a minimum of 80% of the total tuition hours.

### **Certificate Accreditations**

Certificates are accredited by the following international accreditation organizations:-



The International Accreditors for Continuing Education and Training (IACET - USA)

Haward Technology is an Authorized Training Provider by the International Accreditors for Continuing Education and Training (IACET), 2201 Cooperative Way, Suite 600, Herndon, VA 20171, USA. In obtaining this authority, Haward Technology has demonstrated that it complies with the ANSI/IACET 2018-1 Standard which is widely recognized as the standard of good practice internationally. As a result of our Authorized Provider membership status, Haward Technology is authorized to offer IACET CEUs for its programs that qualify under the ANSI/IACET 2018-1 Standard.

Haward Technology's courses meet the professional certification and continuing education requirements for participants seeking Continuing Education Units (CEUs) in accordance with the rules & regulations of the International Accreditors for Continuing Education & Training (IACET). IACET is an international authority that evaluates programs according to strict, research-based criteria and guidelines. The CEU is an internationally accepted uniform unit of measurement in gualified courses of continuing education.

Haward Technology Middle East will award 3.0 CEUs (Continuing Education Units) or 30 PDHs (Professional Development Hours) for participants who completed the total tuition hours of this program. One CEU is equivalent to ten Professional Development Hours (PDHs) or ten contact hours of the participation in and completion of Haward Technology programs. A permanent record of a participant's involvement and awarding of CEU will be maintained by Haward Technology. Haward Technology will provide a copy of the participant's CEU and PDH Transcript of Records upon request.

#### \*\*\* BAC

# British Accreditation Council (BAC)

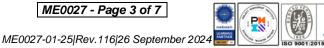
Haward Technology is accredited by the British Accreditation Council for Independent Further and Higher Education as an International Centre. BAC is the British accrediting body responsible for setting standards within independent further and higher education sector in the UK and overseas. As a BAC-accredited international centre, Haward Technology meets all of the international higher education criteria and standards set by BAC.

# Accommodation

Accommodation is not included in the course fees. However, any accommodation required can be arranged at the time of booking.



ME0027 - Page 3 of 7





#### Course Instructor(s)

This course will be conducted by the following instructor(s). However, we have the right to change the course instructor(s) prior to the course date and inform participants accordingly:



Mr. Mohamed Refaat, MSc, BSc, is a Senior Maintenance & Reliability Engineer with almost 30 years of extensive experience in Rotating Equipment and Machinery including Pumps, Compressors, Turbines, Motors, Turbo-expanders, Gears, etc. His wide experience also covers Modern Maintenance & Reliability Management, Maintenance Errors, Maintenance Audit & Site Inspection, Maintenance Management Best **Rotating Equipment** Reliability Optimization, Practices. Practical Machinery Vibration. Vibration Techniques, Effective Reliability Maintenance, Excellence in Maintenance & Reliability Management, Preventive & Predictive Maintenance, Machinery Failure Analysis Optimization (RCFA). Reliability & Continuous Improvement,

Maintenance Planning, Scheduling & Work Control, Maintenance Management Strategy, Mechanical & Rotating Equipment Troubleshooting, Preventive Maintenance, Predictive Maintenance, Reliability Centered Maintenance (RCM), Condition Based Monitoring (CBM), Centrifugal Compressor & Steam Turbine, Centrifugal Pump, Pump Technology, Gas Turbine Technology, Heat Exchanger, Turbines & Motors, Variable Speed Drives, Seals, Control Valves, Advanced Valve Technology, Dry Seal, Fired Heaters, Air Coolers, Crude Desalter, Process Vessels & Valves, Industrial Equipment & Rotating Machinery, Mechanical Engineering, Mechanical Equipment & Turbomachinery, Piping, Pipelines, Valves, Lubrication Technology, Vibration Analysis, Power System Hydraulics, Security Detection Systems & Operation, Process Plant Equipment, Troubleshooting Process Operations, FMEA and Troubleshooting of machinery and rotating equipment including turbines, bearings, compressors, pumps etc. He is currently the Mechanical Maintenance Section Head of the Arab Petroleum Pipelines Company where he is in charge of planning, scheduling & managing the execution of preventive & corrective mechanical maintenance activities for all equipment. He is responsible for executing the scheduled inspections & major overhauls for gas turbines, valves & pumps, carrying out off-line vibration monitoring plans, troubleshooting, fault diagnosing & investigating failures of machinery.

During his career life, Mr. Mohamed was able to modify the gas turbines self-cleansing system to improve its maintainability and extend the air filters' lifetime. He was responsible for defining & updating the equipment codes and parameters for replacing the old **CMMS** with **MAXIMO**. He also worked as the Operations Supervisor wherein he was closely involved with the operation of the crude oil internal **pipeline** system between the tankers and tank farm, operation & control of the booster pumps for pumping crude oil for main pipelines and the development & implementation of the plans & procedures for draining the main terminal internal lines for maintenance purposes. He also held the position of Measurement Engineer where he was responsible for the crude oil custody transfer, performing loss control analysis and operating the crude oil automatic sampler & related equipment. Prior to that, he was the Design Engineer responsible for the design phase of the Truck Mixer Manufacturing Project of the Mechanical Design Department.

Mr. Refaat has **Master** and **Bachelor** degrees in **Mechanical Engineering** and a General Certificate of Education (GCE) from the University of London, UK. Further, he is a Certified Instructor/Trainer, a Certified Internal Verifier/Assessor/Trainer by the Institute of Leadership & Management (ILM) and a member of the Engineering Syndicate of Egypt. He has further delivered numerous training, courses, workshops, seminars and conferences worldwide.



ME0027 - Page 4 of 7







### Course Program

The following program is planned for this course. However, the course instructor(s) may modify this program before or during the course for technical reasons with no prior notice to participants. Nevertheless, the course objectives will always be met:

Day 1:	Sunday, 05 <sup>th</sup> of January 2025
0730 – 0800	Registration & Coffee
0800 - 0815	Welcome & Introduction
0815 - 0830	PRE-TEST
0830 - 0930	Pump Types and Terminology
	Pumps • Pump Terminology • Nomenclature and Definitions • Pump Types
0930 - 0945	Break
0945 - 1100	Centrifugal Pumps
	Centrifugal Pump Theory • Operating Characteristics • Centrifugal Pump
	Operation • Cavitations and NPSH • Elements of Minimum Continuous Safe
	Flow (MCSF) • How to Calculate MCSF • Types of Centrifugal Pumps
1100 - 1200	Centrifugal Pump Specification and Selection
	Selecting a Pump Vendor • Industry Standards • API vs. ANSI Standards •
	Driver Size Selection
1200 - 1215	Break
1215 - 1420	Centrifugal Pump Specification and Selection (cont'd)
	Variable Speed Drive Selection • Pump Design Audit/Review
1420 - 1430	Recap
1430	Lunch & End of Day One

Day 2:	Monday, 06 <sup>th</sup> of January 2025
0730 - 0930	Pump and System HydraulicsElements of Required Head• Calculation of System-Head Curves• Pump
0730 - 0330	Performance Curves • Affinity Law
0930 - 0945	Break
0945 – 1100	Pump and System Hydraulics (cont'd)Specific Speed ConceptRating CurvesLimitation of Suction ConditionsEffect of Viscosity on Pump Performance
1100 – 1200	Pump and System Hydraulics (cont'd)Operation at Off-Design ConditionsInternal Recirculation in ImpellerPumps and Energy Conservation
1200 - 1215	Break
1215 – 1420	Pump ConstructionBasic Configurations and Classification • Hydraulic Components (Impellers, Collectors, Wearing Rings, Axial Thrust Balancing) • Pressure Containment (Casings, Shaft Seals) • Rotor Support (Shafts, Bearings, Bearing Housings) • Turning Gear • Jacking Oil System • Lubrication System • Governing Valves
1420 - 1430	Recap
1430	Lunch & End of Day Two



ME0027 - Page 5 of 7







Day 3:	Tuesday, 07 <sup>th</sup> of January 2025
0730 - 0930	Pump Construction (cont'd)
	<i>Emergency Stop Valves</i> • <i>Reheat Emergency Stop Valves</i> • <i>Intercept Valves</i> •
	Feedwater Heating • Open or Direct-Contact Feedwater Heaters • Closed-Type
	Feedwater Heater with Drains Cascaded Backwards • Efficiency & Heat Rate of
	Power Plants
0930 - 0945	Break
0045 1100	Pump Construction (cont'd)
	Supercritical Plants • Maintenance of Steam Power Plants • Co-Generation •
0945 – 1100	Types of Co-Generation • Topping & Bottoming Cycles • Arrangements of Co-
	Generation Plants • Economics of Co-Generation
	Packing and Mechanical Seals
1100 – 1200	Compression Packing • Molded (Automatic) Packing • Basic Principles of
	Mechanical Seals • Face Materials • Secondary Seal Materials • Single Mechanical
	Seals • Single Mechanical Seal Flushing Plans
1200 - 1215	Break
1215 - 1420	Mechanical Seal Systems
	Dual Sealing Systems & Flushing Plans • API 682 Reference Guide • Gas Barrier
	Seal Technology • Tough Applications: Slurries, Pulp & Paper, Abrasives,
	Crystallizing Fluids, High Temperature Fluids, Autoclaves, Mixers & Reactors •
	Mechanical Seal Selection Strategies
1420 - 1430	Recap
1430	Lunch & End of Day Three

Day 4:	Wednesday, 08 <sup>th</sup> of January 2025
0730 - 0930	Mechanical Seal Failure Analysis and Troubleshooting
	Failure Analysis • Mechanical Seal Troubleshooting • Determining Leakage Rates
	• Ascertaining Seal Stability • Troubleshooting Hydraulic Instability
0930 - 0945	Break
0945 - 1100	Mechanical Seal Maintenance and Repair
	Bellows Seal Repair • Cartridge Seal Installation and Management • Seal Face Care
	• Seal Consolidation and Standardization Programs
	Bearing Care and Maintenance
1100 – 1200	Basic Concepts of Bearings • Bearing Classifications • Bearing Care and
	Maintenance • Lubrication Management
1200 – 1215	Break
	Couplings and Alignment
1215 - 1330	Purpose of Couplings • Types of Couplings • Alignment Methods • Foundation
	and Grouting Guidelines • Inlet Piping Configuration and Piping Installation
	Guidelines
1330 - 1420	Centrifugal Pump Maintenance and Repair
	Parts of Centrifugal Pumps • Bearing Basics • Balancing Criteria • Installation
	and Startup
1420 – 1430	Recap
1430	Lunch & End of Day Four



ME0027 - Page 6 of 7



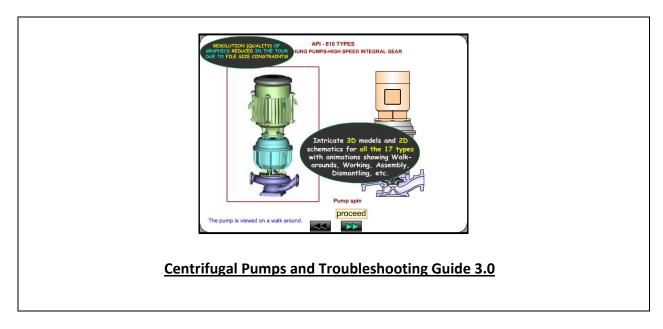




Day 5:	Thursday, 09 <sup>th</sup> of January 2025
0730 - 0930	Centrifugal Pump Maintenance and Repair (cont'd)
	Troubleshooting Centrifugal Pumps • Inspecting Centrifugal Pump Components
	for Wear • Centrifugal Pump Overhaul • Case Studies
0930 - 0945	Break
0945 - 1100	Pump Reliability
	A Systems Approach to Pump Reliability • Predictive/Preventive
	Pump Reliability (cont'd)
1100 – 1200	Addressing Pump Vibrations - Mechanical & Hydraulic • Fifty Upgrading
	Opportunities for Centrifugal Pumps
1200 – 1215	Break
1215 - 1345	Reliability Programs
	Building Availability Data • Availability and Reliability Goals • How to Analyze
	<i>Pump Costs</i> • <i>How to Initiate a Pump Reliability Improvement Program</i>
1345 – 1400	Course Conclusion
1400 – 1415	POST-TEST
1415 – 1430	Presentation of Course Certificates
1430	Lunch & End of Course

# Simulators (Hands-on Practical Sessions)

Practical sessions will be organized during the course for delegates to practice the theory learnt. Delegates will be provided with an opportunity to carryout various exercises using our state-of-the-art Simulator "Centrifugal Pumps and Troubleshooting Guide 3.0".



# **Course Coordinator**

Jaryl Castillo, Tel: +974 4423 1327, Email: jaryl@haward.org



ME0027 - Page 7 of 7



