

# **COURSE OVERVIEW EE0625 High Voltage Electrical Safety** (OSHA, NFPA & EN Standards)

### **Course Title**

High Voltage Electrical Safety (OSHA, NFPA & EN Standards)

### **Course Date/Venue**

Session 1: April 20-24, 2025/Boardroom 1, Elite Byblos Hotel Al Barsha, Sheikh Zayed Road, Dubai, UAE

Session 2: July 14-18, 2025/Fujairah Meeting Room, Grand Millennium Al Wahda Hotel, Abu Dhabi, UAE



Course Duration/Credits

Five days/3.0 CEUs/30 PDHs

## **Course Description**









This practical and highly-interactive course includes various practical sessions and exercises. Theory learnt will be applied using our state-of-the-art simulators.

High voltage electrical systems require the special application of maintenance, repair, test, and safety procedures. Personnel must be trained in special precautions to ensure both personnel and workplace safety. OSHA requires training for all qualified employees performing operations or maintenance work, or who have access to electrical power generation, transmission and distribution installations as well as HSE personnel who are in charge of the safety and health of the employees, public and facilities.

This course covers the knowledge and skills needed to safely work with energized high-voltage high-energy electric power systems. Principles and procedures for the safe operation and maintenance of high voltage systems are covered. Insulated hand tools, "hot-sticks", proper grounding procedures, proper protective clothing, and thorough job-planning procedures are stressed throughout the course.

Properties of electric charge, energy, electric potential, dielectric stress, capacitive and inductive coupling, and material behavior in electromagnetic fields are covered. The effects of electrical energy on humans and various protection concepts are addressed, as are basic first aid practices.













Differential protection schemes, insulation materials, Faraday cages, equi-potential grounding, live-line tools, and isolation techniques are covered from both the technical and practical perspectives.

Various OSHA, IEEE, IEC, European and NFPA safety procedures are reviewed. In this interactive course, group exercises include the development of safe-work protocols, use of lockout/tagout (LOTO), maintenance task rehearsal, and equipment preparation. Calculations of fault current, arc-flash hazards, and proper PPE selection are studied. Other technical topics covered include insulation testing (IR/PI/DAR/DD), four-wire Kelvin low-resistance testing, corona detection by ultrasonic and RF detectors, and signature analysis using an infrared imager.

Successful course participants who attend the course and pass competency exam, will be certified to work on high voltage electrical power systems. Course participants are introduced to the hazards of electrical work and the philosophies of preventing accident and minimizing outage time due to improper safety or work practices. Also included as part of the curriculum are study materials participants may use at their own pace to continue their learning experience. This course addresses OSHA training requirements established in OSHA 29 CFR 1910,269.

### **Course Objectives**

Upon the successful completion of this course, each participant will be able to:-

- Get certified on high voltage electrical safety in accordance with OSHA, NFPA, IEC, IEEE and EN standards
- Apply proper techniques and procedures on High Voltage (HV) electrical safety in accordance with the international standards OSHA, NFPA, IEEE and EN
- Explain the electrical safety standards and regulations including voltages
- Discuss basic electricity and HV installations
- Describe HV equipment including power transformers, switches, isolators and fuses, circuit breakers, instrument transformers, surge arrestors, capacitor banks as well as earth and shunt reactors
- Recognized the characteristics and applications of gas insulted substations (GIS) and review metal-enclosed and metal clad switchgears
- Analyze motor controllers, protection relays and carryout testing and commissioning
- Illustrate test equipment and discuss electrical switching as well as electrical and special hazards
- Apply hazardous area classification, classify hazardous materials, identify and control ignition sources, discuss HAC standards, identify and reduce/eliminate the risk and select electrical and equipment in hazardous areas
- Employ safety management and review de-energized and energized work
- Identify confined space as well as apply permit to work procedures and implementation
- Carryout personnel protection and emergency planning as well as identify portable cables







# **Exclusive Smart Training Kit - H-STK®**



Participants of this course will receive the exclusive "Haward Smart Training Kit" (**H-STK**<sup>®</sup>). The **H-STK**<sup>®</sup> consists of a comprehensive set of technical content which includes **electronic version** of the course materials conveniently saved in a **Tablet PC**.

## **Who Should Attend**

This course is designed for electrical engineers, industrial & utility engineers, HSE personnel and other staff exposed to high voltages. Supervisors or managers concerned with the safety of electrical workers will find this course especially useful in providing an insight into electrical safety. Course participants are introduced to the hazards of electrical work and the philosophies of preventing accident and minimizing outage time due to improper safety or work practices. Also included as part of the curriculum are study materials participants may use at their own pace to continue their learning experience. This course addresses OSHA training requirements established in OSHA 29 CFR 1910.269 and other international standards.

### **Training Methodology**

All our Courses are including **Hands-on Practical Sessions** using equipment, State-of-the-Art Simulators, Drawings, Case Studies, Videos and Exercises. The courses include the following training methodologies as a percentage of the total tuition hours:-

30% Lectures

20% Practical Workshops & Work Presentations

30% Hands-on Practical Exercises & Case Studies

20% Simulators (Hardware & Software) & Videos

In an unlikely event, the course instructor may modify the above training methodology before or during the course for technical reasons.

### **Course Fee**

**US\$ 5,500** per Delegate + **VAT**. This rate includes H-STK<sup>®</sup> (Haward Smart Training Kit), buffet lunch, coffee/tea on arrival, morning & afternoon of each day.

#### **Accommodation**

Accommodation is not included in the course fees. However, any accommodation required can be arranged at the time of booking.





EE0625 - Page 3 of 13



# **Course Certificate(s)**

(1) Internationally recognized Competency Certificates and Plastic Wallet Cards will be issued to participants who completed a minimum of 80% of the total tuition hours and successfully passed the exam at the end of the course. Successful candidate will be certified to work on high voltage electrical power systems. Certificates are valid for 3 years.

### Recertification is FOC for a Lifetime.

# Sample of Certificates

The following are samples of the certificates that will be awarded to course participants:-













(2) Official Transcript of Records will be provided to the successful delegates with the equivalent number of ANSI/IACET accredited Continuing Education Units (CEUs) earned during the course.



















### **Certificate Accreditations**

Certificates are accredited by the following international accreditation organizations: -



### British Accreditation Council (BAC)

Haward Technology is accredited by the **British Accreditation Council** for **Independent Further and Higher Education** as an **International Centre**. BAC is the British accrediting body responsible for setting standards within independent further and higher education sector in the UK and overseas. As a BAC-accredited international centre, Haward Technology meets all of the international higher education criteria and standards set by BAC.



The International Accreditors for Continuing Education and Training (IACET - USA)

Haward Technology is an Authorized Training Provider by the International Accreditors for Continuing Education and Training (IACET), 2201 Cooperative Way, Suite 600, Herndon, VA 20171, USA. In obtaining this authority, Haward Technology has demonstrated that it complies with the **ANSI/IACET 2018-1 Standard** which is widely recognized as the standard of good practice internationally. As a result of our Authorized Provider membership status, Haward Technology is authorized to offer IACET CEUs for its programs that qualify under the **ANSI/IACET 2018-1 Standard**.

Haward Technology's courses meet the professional certification and continuing education requirements for participants seeking **Continuing Education Units** (CEUs) in accordance with the rules & regulations of the International Accreditors for Continuing Education & Training (IACET). IACET is an international authority that evaluates programs according to strict, research-based criteria and guidelines. The CEU is an internationally accepted uniform unit of measurement in qualified courses of continuing education.

Haward Technology Middle East will award **3.0 CEUs** (Continuing Education Units) or **30 PDHs** (Professional Development Hours) for participants who completed the total tuition hours of this program. One CEU is equivalent to ten Professional Development Hours (PDHs) or ten contact hours of the participation in and completion of Haward Technology programs. A permanent record of a participant's involvement and awarding of CEU will be maintained by Haward Technology. Haward Technology will provide a copy of the participant's CEU and PDH Transcript of Records upon request.







### Course Instructor(s)

This course will be conducted by the following instructor(s). However, we have the right to change the course instructor(s) prior to the course date and inform participants accordingly:



Mr. Pan Marave, PE, MSc, BEng, is a Senior Electrical & Instrumentation Engineer with over 30 years of extensive experience in Oil, Gas, Petrochemical, Refinery & Power industries. expertise includes Safety Instrumented Systems (SIS), Safety Integrity Level (SIL), Emergency Shutdown (ESD); DCS, SCADA & PLC; Measurement (Flow, Temperature, Pressure); Process Analyzers & Analytical Instrumentation: Process Control, Instrumentation &

Safeguarding: Process Controller, Control Loop & Valve Tuning: Industrial Distribution Systems; Industrial Control & Control Systems, Power Systems Protection & Relaying; Earthing, Bonding, Grounding, Lightning & Surge **Protection**; Electric Power **Substation** & **Systems**; Electrical Engineering Principles; Motor Control Circuit; Electrical Fault Analysis; Electrical Networks & Distribution Circuit Breakers, Switchgears, Transformers, **Hazardous Areas** Classification and Detailed Engineering Drawings, Codes & Standards. Furthermore, he is also well-versed in Microprocessors Structure, Lead Auditor (ISO 9000:2000), ISO 9002, Quality Assurance, and Projects & Contracts Management.

Presently, Mr. Marave is the Technical Advisor of Chamber of Industry & Commerce in Greece. Prior to this, he gained his thorough practical experience through several positions as the Technical Instructor, Engineering Manager, Electronics & Instruments Head, Electrical, Electronics & Instruments Maintenance Superintendent, Assistant General Technical Manager Engineering Supervisor of various international companies such as the Alumil Mylonas, Athens Papermill, Astropol and the Science Technical Education.

Mr. Marave is a Registered Professional Engineer and has Master's and Bachelor's degrees in Electrical Engineering from the Polytechnic Institute of New York and Pratt Institute of New York (USA) respectively. Further, he is a Certified Instructor/Trainer, a Certified Internal Verifier/Assessor/Trainer by the Institute of Leadership & Management (ILM) and an active member of the Technical Chamber and the Institute of Electrical and Electronics Engineer (IEEE) in Greece. He has presented and delivered numerous international courses, conferences, trainings and workshops worldwide.

#### **Course Program**

The following program is planned for this course. However, the course instructor(s) may modify this program before or during the course for technical reasons with no prior notice to participants. Nevertheless, the course objectives will always be met:

#### Day 1

0730 - 0800	Registration & Coffee
0800 - 0815	Welcome & Introduction
0815 - 0830	PRE-TEST
0830 - 1045	Standards & Regulations
	IEC • OSHA • NFPA • IEEE • EN















1045 - 1145	Standard Voltage
	$LV \bullet MV \bullet HV \bullet EHV \bullet UHV$
1145 - 1200	Break
1200 – 1230	Basic Electricity
	Direct Current
1230 - 1300	Basic Electricity (cont'd)
1230 - 1300	Alternating Current
1300 - 1315	Break
1315 - 1420	Basic of HV Installations
1420 - 1430	Recap
1430	Lunch & End of Day One

Dav 2

HV Equipment - Power Transformers  Types ● Connections ● Hazards & Testing ● Troubleshooting ● High Pot Testing ● Step Regulators  0930 - 0945  Break  HV Equipment - Switches, Isolators & Fuses Characteristics and Functions ● Types & Ratings ● Testing & Hazards  HV Equipment - Circuit Breakers Characteristics and Functions ● Types & Ratings ● Testing & Hazards  HV Equipment - Instrument Transformers  Characteristics and Functions ● Types & Ratings ● Connections ● Grounding● Testing  1230 - 1245  Break	Day Z
Testing • Step Regulators  0930 - 0945  Break  1045 - 1045  HV Equipment - Switches, Isolators & Fuses Characteristics and Functions • Types & Ratings • Testing & Hazards  HV Equipment - Circuit Breakers Characteristics and Functions • Types & Ratings • Testing & Hazards  HV Equipment - Instrument Transformers  Characteristics and Functions • Types & Ratings • Connections • Grounding•  Testing  1230 - 1245  Break	
0930 - 0945 Break  0945 - 1045 HV Equipment - Switches, Isolators & Fuses Characteristics and Functions ● Types & Ratings ● Testing & Hazards  HV Equipment - Circuit Breakers Characteristics and Functions ● Types & Ratings ● Testing & Hazards  HV Equipment - Instrument Transformers  1145 - 1230 Characteristics and Functions ● Types & Ratings ● Connections ● Grounding● Testing  1230 - 1245 Break	0730 - 0930
HV Equipment - Switches, Isolators & Fuses Characteristics and Functions • Types & Ratings • Testing & Hazards  HV Equipment - Circuit Breakers Characteristics and Functions • Types & Ratings • Testing & Hazards  HV Equipment - Instrument Transformers Characteristics and Functions • Types & Ratings • Connections • Grounding• Testing  1230 - 1245  Break	
Characteristics and Functions • Types & Ratings • Testing & Hazards  1045 - 1145  HV Equipment - Circuit Breakers Characteristics and Functions • Types & Ratings • Testing & Hazards  HV Equipment - Instrument Transformers Characteristics and Functions • Types & Ratings • Connections • Grounding• Testing  1230 - 1245  Break	0930 - 0945
Characteristics and Functions • Types & Ratings • Testing & Hazards  HV Equipment - Circuit Breakers Characteristics and Functions • Types & Ratings • Testing & Hazards  HV Equipment - Instrument Transformers Characteristics and Functions • Types & Ratings • Connections • Grounding•  Testing  1230 - 1245 Break	0045 1045
Characteristics and Functions • Types & Ratings • Testing & Hazards  HV Equipment - Instrument Transformers  Characteristics and Functions • Types & Ratings • Connections • Grounding•  Testing  1230 - 1245 Break	0943 - 1043
Characteristics and Functions • Types & Ratings • Testing & Hazards  HV Equipment - Instrument Transformers  Characteristics and Functions • Types & Ratings • Connections • Grounding•  Testing  1230 - 1245 Break	1045 1145
1145 – 1230 Characteristics and Functions • Types & Ratings • Connections • Grounding•  Testing  1230 – 1245 Break	1043 - 1143
Testing 1230 – 1245 Break	
1230 – 1245 Break	1145 - 1230
IIV Facional Constant	1230 – 1245
1245 – 1330 HV Equipment – Surge Arrestors	1245 1220
Characteristics and Functions • Types & Ratings • Testing & Hazards	1243 - 1550
HV Equipment - Capacitor Banks	1330 – 1420
Theory of Operation • Application & Hazards	
Recap	
1420 – 1430 Using this Course Overview, the Instructor(s) will Brief Participants about the Topics	1420 - 1430
that were Discussed Today and Advise Them of the Topics to be Discussed Tomorrow	
1430 Lunch & End of Day Two	1430

Day 3

Day 3	
0730 - 0830	HV Equipment - Earth & Shunt Reactors
0/30 - 0830	Characteristics and Functions ● Types
0830 - 0900	Gas Insulated Substations (GIS)
	Characteristics • Applications
0000 0030	Metal-Enclosed & Metal Clad Switchgears
0900 – 0930	Characteristics • Cubicles and Equipments
0930 - 0945	Break
0945 - 1045	Motor Controllers
1045 - 1145	Protection Relays
1145 - 1230	Testing & Commissioning
	Test Equipment
1230 - 1300	Ammeters, Ohmmeters, Voltmeters • Phase Angle Meters • Phasing Sticks/Devices
	• Oscilloscopes • Voltage Testers-Wiggy, etc. • Thumpers • Relay & Meter Test
	Equipment • Insulation Testers













1300 - 1315	Break
1315 – 1420	Electrical Switching Switching Programmes • Loads • Transformers • Capacitors • Switches and Isolators
1420 – 1430	Recap Using this Course Overview, the Instructor(s) will Brief Participants about the Topics that were Discussed Today and Advise Them of the Topics to be Discussed Tomorrow
1430	Lunch & End of Day Three

Day 4

Day 4	
	Electrical Hazards
0730 - 0830	Electrical Shock and Effects • Electrical Arc • Safety Distances • Arc Blast •
	Accident Discussions
0830 - 0930	Special Hazards
	Unique Designs ● Special Operating Requirements
0930 - 0945	Break
	Hazardous Area Classification (HAC)
	Defining Hazardous Areas (Zoning) • Why Area Classification? • Classifying
0945 – 1100	Hazardous Materials • Ignition Sources - Identification and Control • Hazardous
	Area Classification (HAC) Standards • Identify & Reduce/Eliminate the Risk •
	Selection of Electrical Equipment in Hazardous Areas
	Safety Management
1100 – 1215	Quality Management System • Work Health and Safety System • Forms and Records
	● Audits ● Policies ● Costs
1215 – 1230	Break
	De-Energized Work
1230– 1420	Policies and Procedures ● Voltage Detection Equipment ● Lock and Tag Out ● Permit
	to Work (PTW) • Grounds Grounds/Grounding • Personal Protective Grounds
	Recap
1420 – 1430	Using this Course Overview, the Instructor(s) will Brief Participants about the Topics
	that were Discussed Today and Advise Them of the Topics to be Discussed Tomorrow
1430	Lunch & End of Day Four

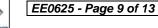
Day 5: Thursday, 10<sup>th</sup> of July 2025

Day J.	Thursday, To Or July 2025
	Energized Work
0730 - 0830	Policies and Procedures • Recognition • Work Zones (Controlled Areas) • Work
	Clearances • Planning A Job • Proper Tools
0830 0000	Confined Space
0830 – 0900	Scope and Application ● Training Requirements ● Duties of Employers and Employees
	Permit to Work (PTW) Procedure & Implementation
0900 - 0930	Guidance Notes on Permit to Work (Site Specific if Requested) • Legal Responsibilities
	• Permit to Work (PTW) Key Players • Relationship between those Issuing Permits
	and those Working under PTW • When Should a Permit be Used • Who Issues Them
	● PTW Documentation ● PTW Implementation
0930 - 0945	Break
	Personnel Protection
0945 – 1045	Personal Protective Equipment (PPE) • Rubber Gloves/Blanket • Flash Suits • Eye
	Protection ● Hard Hats ● Explosion Protection
1045 - 1145	Emergency Planning
	Communications • Electrical Fires and Fire Fighting • Phone Numbers • Panic
	Button ● Tools/Equipment
and the same of th	



















1145 – 1200	Break
1200 – 1300	Portable Cables
1200 - 1300	Application ● Hazards
	Course Conclusion
1300 - 1315	Using this Course Overview, the Instructor(s) will Brief Participants about the Course
	Topics that were Covered During the Course
1315 - 1415	COMPETENCY EXAM
1415 – 1430	Presentation of Course Certificates
1430	Lunch & End of Course

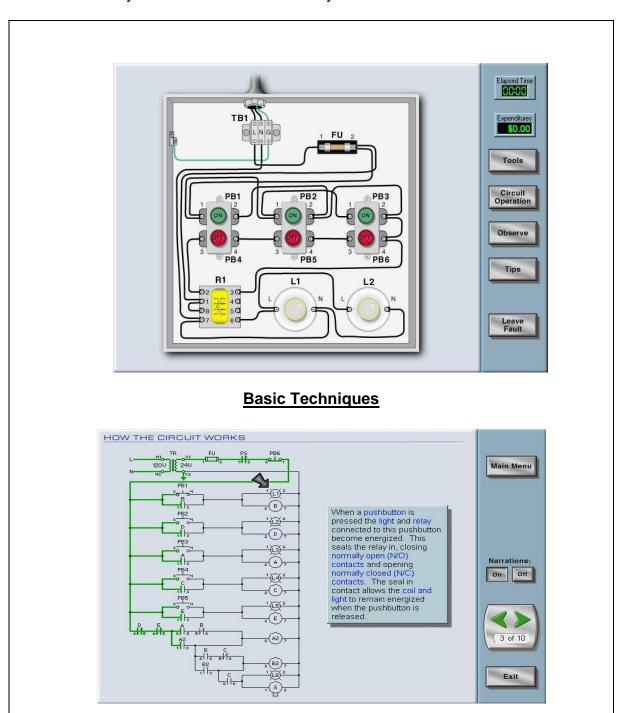






# **Simulators (Hands-on Practical Sessions)**

Practical sessions will be organized during the course for delegates to practice the theory learnt. Delegates will be provided with an opportunity to carryout various exercises using our state-of-the-art simulators "Haward Troubleshooting", "Power World", "GE Multilin Relay 469" and "GE Multilin Relay 750.

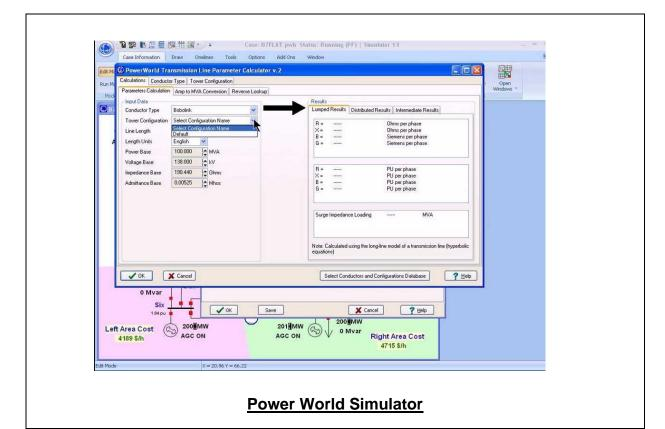








**Motor Control Techniques** 















# **GE Multilin Relay 469 Simulator**





## **GE Multilin Relay 750 Simulator**

# **Course Coordinator**

Mari Nakintu, Tel: +971 2 30 91 714, Email: mari1@haward.org



