

## **COURSE OVERVIEW IE0150 Distributed Control System (DCS) Applications, Selection &** Troubleshooting

### **Course Title**

Distributed Control System (DCS) Applications, Selection & Troubleshooting

### **Course Date/Venue**

September 14-18, 2025/TBA Meeting Room, Hilton Kuwait Resort, Mangaf, Kuwait City, Kuwait 3.0 CEUS

(30 PDHs)

Course Reference IE0150

AWAR **Course Duration/Credits** Five days/3.0 CEUs/30 PDHs

### **Course Description**









This practical and highly-interactive course includes various practical sessions and exercises. Theory learnt will be applied using one of our state-of-the-art simulators.

Since its inception, the concept of Distributed Control Systems has swept alternative control technologies from the field. The substantial growth in grass-roots construction of plants in the traditional heavy process industries, such as power generation, refining, oil and gas, water and petrochemicals are driving significant growth in the utilization of Distributed Control Systems (DCS). The broad architecture of a solution involves either a direct connection to physical equipment, such as switches, pumps and valves or connection via a fieldbus communication system.

With the advent of high-speed data highways and locally collected plant information, Distributed Control Systems are being used to reduce cabling costs, as well as the implementation of advanced control strategies. The course will cover the practical applications of Distributed Control Systems. The course is based on a selection of subjects that either have had a strong impact on distributed systems today, or explore novel ideas which may be important in the future. Other subjects cover important aspects of distributed systems such as data communications, SCADA and Safety Instrumented Systems plus PLC applications.



IE0150 - Page 1 of 11

IE0150-09-25|Rev.435|26 September 2024



The evolution of computer control systems is discussed in this course and the architecture of contemporary DCS offerings is described in general terms. The course covers hardware, configuration, data communications, user interfaces and I/O devices. In addition, the course introduces the general maintenance requirements of the DCS. It covers troubleshooting techniques using DCS self-diagnostics and the various diagnostic displays available to the engineers and technicians as well as safe and proper component replacement procedures for cards, modules and power supplies.

The course also looks at the different methods of tuning three term controllers using the various Zeigler- Nichols approaches.

#### **Course Objectives**

Upon the successful completion of this course, each participant will be able to: -

- Apply an in-depth knowledge and skills in DCS systems and implement systematic principles, applications, selection and troubleshooting techniques and methods
- Identify the DCS hardware & software particularly the traditional process controllers, programming, execution time, configuration, etc
- List the parts and configuration of the SCADA system and determine its basic architecture and levels of hierarchy
- Differentiate DCS from PLC and SCADA and discuss their features and functions
- Determine the types of DCS used in petroleum refining processes and explain their specific function in each process
- Employ the concepts of alarm management system including its types, features, architecture and functions
- Discuss the concepts of humans in control and identify the factors that contribute in the following concept
- Recognize the safety considerations involved in DCS such as intrinsic safety, explosion, approval standards, oxygen, etc
- Identify types of redundancy and recognize how it works
- Appreciate the principles analogue and digital field communications and discuss its transmitter classifications, intrinsic safety, fieldbus communications & technologies, etc
- Discuss the concepts of safety instrumented systems and explain its functions, integration and hazard and risk analysis
- Explain the maintenance considerations of DCS and identify the various types of failures and faults
- Select the proper DCS system for each application and determine the system specification, its functional description and diagrams



IE0150 - Page 2 of 11





## **Exclusive Smart Training Kit - H-STK**®



Participants of this course will receive the exclusive "Haward Smart Training Kit" (**H-STK**<sup>®</sup>). The **H-STK**<sup>®</sup> consists of a comprehensive set of technical content which includes **electronic version** of the course materials conveniently saved in a **Tablet PC**.

#### Who Should Attend

This course provides an overview of all significant aspects and considerations of distributed control system for managers, engineers and other technical staff who are responsible for the selection, application, implementation and troubleshooting of distributed control systems (DCS). Personnel in technical positions who want to know more about distributed control systems will also benefit from the practical approach of this course.

#### Training Methodology

All our Courses are including **Hands-on Practical Sessions** using equipment, State-ofthe-Art Simulators, Drawings, Case Studies, Videos and Exercises. The courses include the following training methodologies as a percentage of the total tuition hours:-

30% Lectures

- 20% Practical Workshops & Work Presentations
- 30% Hands-on Practical Exercises & Case Studies
- 20% Simulators (Hardware & Software) & Videos

In an unlikely event, the course instructor may modify the above training methodology before or during the course for technical reasons.

#### Course Fee

**US\$ 5,500** per delegate. This rate includes H-STK<sup>®</sup> (Haward Smart Training Kit), buffet lunch, coffee/tea on arrival, morning & afternoon of each day.

#### **Accommodation**

Accommodation is not included in the course fees. However, any accommodation required can be arranged at the time of booking.



IE0150 - Page 3 of 11



IE0150-09-25|Rev.435|26 September 2024



## Course Certificate(s)

Internationally recognized certificates will be issued to all participants of the course who completed a minimum of 80% of the total tuition hours.

#### **Certificate Accreditations**

Certificates are accredited by the following international accreditation organizations: -

The International Accreditors for Continuing Education and Training (IACET - USA)

Haward Technology is an Authorized Training Provider by the International Accreditors for Continuing Education and Training (IACET), 2201 Cooperative Way, Suite 600, Herndon, VA 20171, USA. In obtaining this authority, Haward Technology has demonstrated that it complies with the **ANSI/IACET 2018-1 Standard** which is widely recognized as the standard of good practice internationally. As a result of our Authorized Provider membership status, Haward Technology is authorized to offer IACET CEUs for its programs that qualify under the **ANSI/IACET 2018-1 Standard**.

Haward Technology's courses meet the professional certification and continuing education requirements for participants seeking **Continuing Education Units** (CEUs) in accordance with the rules & regulations of the International Accreditors for Continuing Education & Training (IACET). IACET is an international authority that evaluates programs according to strict, research-based criteria and guidelines. The CEU is an internationally accepted uniform unit of measurement in qualified courses of continuing education.

Haward Technology Middle East will award **3.0 CEUs** (Continuing Education Units) or **30 PDHs** (Professional Development Hours) for participants who completed the total tuition hours of this program. One CEU is equivalent to ten Professional Development Hours (PDHs) or ten contact hours of the participation in and completion of Haward Technology programs. A permanent record of a participant's involvement and awarding of CEU will be maintained by Haward Technology. Haward Technology will provide a copy of the participant's CEU and PDH Transcript of Records upon request.



## British Accreditation Council (BAC)

Haward Technology is accredited by the **British Accreditation Council** for **Independent Further and Higher Education** as an **International Centre**. BAC is the British accrediting body responsible for setting standards within independent further and higher education sector in the UK and overseas. As a BAC-accredited international centre, Haward Technology meets all of the international higher education criteria and standards set by BAC.



IE0150 - Page 4 of 11





## Course Instructor(s)

This course will be conducted by the following instructor(s). However, we have the right to change the course instructor(s) prior to the course date and inform participants accordingly:

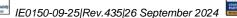
Dr. Ahmed El-Sayed, PhD, MSc, BSc, is a Senior Electrical & Instrumentation Engineer with 35 years of extensive experience within the Oil, Gas, Power, Petroleum, Petrochemical and Utilities industries. His experience widely covers in the areas of Advanced Distributed Control System (DCS), DCS Operation & Configuration, DCS Troubleshooting, DCS Yokogawa ProSafe-RS Safety Instrumented System, DCS Yokogawa Centum VP, DCS Emerson DeltaV, DCS GE Mark VI, Programable Logic Controller (PLC), Supervisory Control & Data Acquisition (SCADA) Systems, Siemens PLC Simatic S7-400/S7-300/S7-200, Siemens SIMATIC S7 Maintenance & Configuration, Siemens WINCC, SCADA System: Siemens SIMATIC & WinCC, Process Control, Control Systems & Data Communications, Instrumentation, Automation, Valve Tuning, Safety Instrumented Systems (SIS), Safety Integrity Level (SIL), Emergency Shutdown (ESD), Telemetry Systems, Boiler Control & Instrumentation, Advanced Process Control (APC) Technology, Bently Vibration Rack 3500 Training, Maintenance & Troubleshooting of 11KV Breaker ABB type VD4, Rotork make MOVS Operation & Maintenance, Air Compressor "Atlas Copco", Practical Fiber-Optics Technology, Compressor Control & Protection, GE Gas Turbines, Alarm Management Systems, Engine Management System, Fieldbus Systems, NEC (National Electrical Code), NESC (National Electrical Safety Code), Electrical Safety, Electrical Hazards Assessment, Electrical Equipment, Electrical Transient Analysis Program (ETAP), Power Quality, Power Network, Power Distribution, Distribution Systems, Power Systems Control, Power Systems Security, Power Electronics, Power System Harmonics, Power System Planning, Control & Stability, Power Flow Analysis, Smart Grid & Renewable Integration, Power System Protection & Relaying, Economic Dispatch & Grid Stability Constraints in Power Plants, Electrical Demand Side Management (DSM), Electrical Substations, Substation Automation Systems & Application (IEC 61850), Distribution Network System Design, Distribution Network Load, Electrical Distribution Systems, Generator Maintenance & Troubleshooting, Generator Excitation Systems & AVR, Transformer Maintenance & Testing, Lock-Out & Tag-Out (LOTO), Confined Workspaces and Earthing & Grounding, He is currently the Systems Control Manager of Siemens where he is in-charge of Security & Control of Power Transmission Distribution & High Voltage Systems and he further takes part in the Load Records Evaluation & Transmission Services Pricing.

During his career life, Dr. Ahmed has been actively involved in different Power System Activities including Roles in Power System Planning, Analysis, Engineering, **HV Substation** Design, Electrical Service Pricing, Evaluations & Tariffs, Project Management, Teaching and Consulting. His vast industrial experience was honed greatly when he joined many International and National Companies such as **Siemens**, **Electricity Authority**, Egyptian Electricity Holding, Egyptian Refining Company (ERC), **GASCO**, Tahrir Petrochemicals Project, and **ACETO** industries as the **Instrumentation & Electrical Service Project Manager**, **Energy Management Engineer**, **Department Head**, **Assistant Professor**, **Project Coordinator**, **Project Assistant and Managing Board Member** where he focused more on dealing with Technology Transfer, System Integration Process and Improving Localization. He was further greatly involved in manufacturing some of **Power System** and **Control & Instrumentation Components** such as Series of Digital Protection **Relays**, MV **VFD**, **PLC** and **SCADA** System with intelligent features.

Dr. Ahmed has PhD, Master's & Bachelor's degree in Electrical Engineering from the University of Wisconsin Madison, USA and Ain Shams University, respectively. Further, he is a Certified Instructor/Trainer, a Certified Internal Verifier/ Assessor/Trainer by the Institute of Leadership and Management (ILM), an active member of IEEE and ISA as well as numerous technical and scientific papers published internationally in the areas of Power Quality, Superconductive Magnetic Energy Storage, SMES role in Power Systems, Power System Blackout Analysis, and Intelligent Load Shedding Techniques for preventing Power System Blackouts, HV Substation Automation and Power System Stability.



IE0150 - Page 5 of 11





## **Course Program**

The following program is planned for this course. However, the course instructor(s) may modify this program before or during the course for technical reasons with no prior notice to participants. Nevertheless, the course objectives will always be met:

Day 1:	Sunday, 14 <sup>th</sup> of September 2025
0730 - 0800	Registration & Coffee
0800 - 0815	Welcome & Introduction
0815 - 0830	PRE-TEST
0830 - 0845	Review of Course
	<i>Objectives of Course</i> • <i>Timetables</i>
	Basic Control Concepts
0845 - 0900	Definitions • Variables • Basic Elements • Manual Control • Feedback Control
	• System Responses • ON – OFF Control • Three Term Control
0900 - 0930	Video Presentation
0900 - 0930	Three Term Control
0930 - 0945	Break
	Introduction to Control Systems
0945 – 1200	History • Direct Digital Control • Centralised Computer Control • Distributed
	Control Systems • Programmable Logic Controllers
1200 – 1230	Video Presentation
1200 - 1230	Distributed Control Systems
1230 - 1245	Break
	Modes of Control
1245 – 1400	Stability • Ultimate Gain • Tuning Methods • Quarter Decay Ratio • Ratio
	Control • Application Examples
1400 – 1420	Video Presentation
	Advanced Process Control
1420 - 1430	Recap
	Using this Course Overview, the Instructor(s) will Brief Participants about the Topics
	that were Discussed Today & Advise Them of the Topics to be Discussed Tomorrow
1430	Lunch & End of Day One

Day 2:	Monday, 15 <sup>th</sup> of September 2025
0730 - 0830	DCS Hardware & Software
	Traditional Process Controllers • Architecture of Controllers • Software •
	Programming • Execution Time • Programming vs Configuration • Function
	Blocks • Connections to the Controller
0020 0020	Video Presentation
0830 - 0930	Kent Freelance 800F
0930 - 0945	Break
	SCADA Systems
0945 – 1030	Basic Architecture • Levels of Hierarchy • Communication Systems • SCADA
	Configuration
1030 - 1100	Video Presentation
	SCADA Case Study
1100 - 1230	DCS vs PLC vs SCADA
	General • Distributed Control Systems • Programmable Logic Controllers •
	SCADA Systems • Major Differences • Hybrid Systems • Summary
1230 - 1245	Break



IE0150 - Page 6 of 11

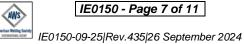




1245 - 1300	<b>DCS in Petroleum Refining</b> Distillation/Fractionation • Cracking • Treatment • Reforming • Oil & Gas Applications • Case Study	
1300 – 1420	<b>DCS Types</b> Main Concepts – General • Honeywell Experion PKS • Emerson Delta V • Yokogawa CENTUM • FoxboroI/A	
1420 - 1430	<b>Recap</b> Using this Course Overview, the Instructor(s) will Brief Participants about the Topics that were Discussed Today & Advise Them of the Topics to be Discussed Tomorrow	
1430	Lunch & End of Day Two	

Day 3:	Tuesday, 16 <sup>th</sup> of September 2025
0730 – 0900	Alarm ManagementIntroduction • Architecture • Update Times • Speed of Response • OperatorConsiderations • Alarm Types • Alarm Displays • Alarm Priorities • AlarmFunctions • Hierarchies • Summaries • Seven Steps to Alarm Management
0900 - 0930	<i>Video Presentation</i> <i>Explosion at BP Refinery, Texas City</i>
0930 - 0945	Break
0945 – 1100	Humans in Control   The Process of Control Touring the Plant with all the Senses Control Panel   Considerations Work Stations Look & Feel Displays
1100 – 1230	<i>Safety Considerations</i> <i>Intrinsic Safety</i> • <i>Explosion–proof Standard</i> • <i>Approval Standards</i> • <i>Oxygen</i>
1230 - 1245	Break
1245 - 1400	<b>Redundancy</b> General • How Does It Work? • Device Redundancy • Network Redundancy • Port Redundancy • System Redundancy • Power Supply Redundancy • Cable Reliability
1400 - 1420	Video Presentation PLC Redundancy
1420 - 1430	<b>Recap</b> Using this Course Overview, the Instructor(s) will Brief Participants about the Topics that were Discussed Today & Advise Them of the Topics to be Discussed Tomorrow
1430	Lunch & End of Day Three

Day 4:	Wednesday, 17 <sup>th</sup> of September 2025
	Analogue Field Communications
0730 - 0930	Introduction • Transmitter Classifications • Intrinsic Safety • HART & 4 – 2-
	$mA \bullet Driving$ the Circuit
0930 - 0945	Break
0945 - 1030	Smart Measurement
	Introduction • Features • Brief Specification • Overview • Application •
	Multi-variable Transmitter
1030 - 1130	Digital Field Communications
	Data Highway • Fieldbus Communications • Advantages of Fieldbus • Fieldbus
	Technologies • HART • Foundation Fieldbus • Profibus



ICMI K

NI I

ilm

ASNT

BAC





1130 – 1230	Video Presentation HART Protocol
1230 – 1245	Break
1245 – 1420	Safety Instrumented SystemsPreview • Concept • Safety Instrumented Function (SIF) • Safety InstrumentedSystems (SIS) • Safety Integrity Level (SIL) • Hazard & Risk Analysis • SafetyPLC • General Notes
1420 - 1430	<b>Recap</b> Using this Course Overview, the Instructor(s) will Brief Participants about the Topics that were Discussed Today & Advise Them of the Topics to be Discussed Tomorrow
1430	Lunch & End of Day Four

Day 5	Thursday, 18th of September 2025
	Maintenance Considerations
0730 - 0930	Mean Time Between Failures • Spare Parts • Types of Failures • Types of Faults
	Diagnostics
0930 - 0945	Break
0945 - 1030	System Specification
	Functional Description • Process Diagrams • P & ID's • Loop Diagrams •
	HAZOP • Instrument Index
	New Trends Wireless Technology
1030 – 1230	Introduction • Application • Installation • Network Architecture • System
	Integrity • Wireless in Oil & Gas • Wireless Transmitters
1230 – 1245	Break
1245 - 1300	Review
1300 - 1345	Wrap-up Session
1345 - 1400	Course Conclusion
	Using this Course Overview, the Instructor(s) will Brief Participants about the Course
	Topics that were Covered During the Course
1400 - 1415	POST-TEST
1415 – 1430	Presentation of Course Certificates
1430	Lunch & End of Course



IE0150 - Page 8 of 11





## Simulator (Hands-on Practical Sessions)

Practical sessions will be organized during the course for delegates to practice the theory learnt. Delegates will be provided with an opportunity to carryout various exercises using one of our state-of-the-art simulators "Allen Bradley SLC 500", "AB Micrologix 1000 (Digital or Analog)", "AB SLC5/03", "AB WS5610 PLC", "Siemens S7-1200", Siemens S7-400" "Siemens SIMATIC S7-300", "Siemens S7-200" "GE Fanuc Series 90-30 PLC", "Siemens SIMATIC Step 7 Professional Software", "HMI SCADA", "RSLogix 5000", "Logix5555", "Schneider Electric Magelis HMISTU" and "Automation Simulator".



Allen Bradley SLC 500 Simulator



Allen Bradley Micrologix 1000 Simulator (Analog)



Allen Bradley WS5610 PLC Simulator PLC5



Allen Bradley Micrologix 1000 Simulator (Digital)



Allen Bradley SLC 5/03



Siemens S7-1200 Simulator



IE0150 - Page 9 of 11



IE0150-09-25|Rev.435|26 September 2024





Siemens S7-400 Simulator



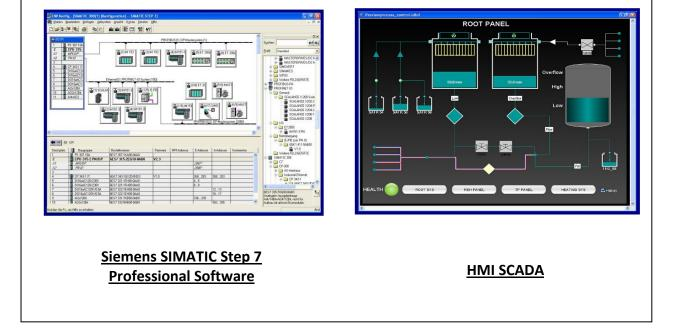
Siemens SIMATIC S7-300



Siemens S7-200 Simulator



GE Fanuc Series 90-30 PLC Simulator






IE0150 - Page 10 of 11







# Course Coordinator

Jaryl Castillo, Tel: +974 4423 1327, Email: jaryl@haward.org



IE0150 - Page 11 of 11



<sup>IE0150-09-25|Rev.435|26 September 2024</sup>