

COURSE OVERVIEW ME0045J1 Design, Fabrication & Testing of ASME VIII Pressure Vessels

Course Title

Design, Fabrication & Testing of ASME VIII Pressure Vessels

Course Date/Venue

February 02-06, 2025/ Boardroom 1, Elite Byblos Hotel Al Barsha, Sheikh Zayed Road, Dubai, UAE

Course Reference

ME0045J1

Course Duration/Credits

Five days/3.0 CEUs/30 PDHs









This practical and highly-interactive course includes various practical sessions and exercises. Theory learnt will be applied using our state-of-the-art simulators.

This course is designed to provide participants with a detailed and up-to-date overview of ASME Boiler and Pressure Vessel Code Section 8.D.1. It covers the development and significance of ASME BPVC code; the ASME BPVC Section VIII Divisions 1, 2, and 3; the scope and applicability of Division 1; the basic design principles covering materials, design stress and factors of safety; the types of pressure vessels; the categories, configurations and their specific considerations; the material specifications, allowable stress values and sourcing of pressure vessel; and the shells under internal pressure, heads and formed sections and opening and reinforcements around nozzles, manways and other penetrations.

Further, the course will also discuss the welding considerations, processes, joint efficiencies and material compatibility; the effects of vacuum and external loads and their design implications; the post-weld heat treatment, stress relieving and other necessary procedures; the examination and inspection techniques covering radiography, ultrasonic testing and other non-destructive tests; the pressure testing procedures, certification and stamping, and the compilation of proper documentation and manufacturer's data reports.



















During this interactive course, participants will learn the welding documentation and qualifications; the special service requirements, considerations of external loads and usage of appendices in Division 1; the bolting, gasket selection and design as per ASME standards; the popular software tools and their applicability; comparing Division 2 and 3 and their differences in design rules, materials and inspection requirements; keep updated with the latest code revisions; the pressure vessel repairs and alterations within the ASME standards; integrating with other ASME sections.

Course Objectives

Upon the successful completion of this course, each participant will be able to:-

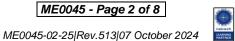
- Apply and gain an in-depth knowledge on ASME boiler and pressure vessel code Section 8.D.1
- Discuss the development and significance of ASME BPVC code as well as the ASME BPVC Section VIII Divisions 1, 2, and 3
- Explain the scope and applicability of Division 1 including the basic design principles covering materials, design stress and factors of safety
- Identify the types of pressure vessels as well as the categories, configurations and their specific considerations
- Recognize the material specifications, allowable stress values and sourcing of pressure vessel
- Design shells under internal pressure, heads and formed sections and opening and reinforcements around nozzles, manways and other penetrations
- Apply welding considerations, processes, joint efficiencies and material compatibility
- Recognize the effects of vacuum and external loads and their design implications
- Employ post-weld heat treatment, stress relieving and other necessary procedures
- Implement examination and inspection techniques covering radiography, ultrasonic testing and other non-destructive tests
- Apply pressure testing procedures, certification and stamping and compilation of proper documentation and manufacturer's data reports
- Review welding documentation and qualifications and identify special service requirements, considerations of external loads and usage of appendices in Division
- Discuss bolting, gasket selection and design as per ASME standards and identify the popular software tools and their applicability
- Compare Division 2 and 3 and their differences in design rules, materials and inspection requirements
- Keep updated with the latest code revisions, carryout pressure vessel repairs and alterations within the ASME Standards and integrate with other ASME sections















Exclusive Smart Training Kit - H-STK®



Participants of this course will receive the exclusive "Haward Smart Training Kit" (H-STK®). The H-STK® consists of a comprehensive set of technical content which includes electronic version of the course materials conveniently saved in a Tablet PC.

Who Should Attend

This course provides an overview of all significant aspects and considerations of ASME VIII pressure vessel for those who are involved in the design, fabrication and testing of pressure vessels and for engineers who want to know more or move to this very interesting engineering area. Further, engineers involved in maintenance, repair and flaw evaluation of pressure vessels will also have a need for this course.

Training Methodology

All our Courses are including Hands-on Practical Sessions using equipment, Stateof-the-Art Simulators, Drawings, Case Studies, Videos and Exercises. The courses include the following training methodologies as a percentage of the total tuition hours:-

30% Lectures

20% Practical Workshops & Work Presentations

30% Hands-on Practical Exercises & Case Studies

20% Simulators (Hardware & Software) & Videos

In an unlikely event, the course instructor may modify the above training methodology before or during the course for technical reasons.

Course Fee

US\$ 5,500 per Delegate + VAT. This rate includes H-STK® (Haward Smart Training Kit), buffet lunch, coffee/tea on arrival, morning & afternoon of each day

Accommodation

Accommodation is not included in the course fees. However, any accommodation required can be arranged at the time of booking.





















Course Certificate(s)

Internationally recognized certificates will be issued to all participants of the course who completed a minimum of 80% of the total tuition hours.

Certificate Accreditations

Certificates are accredited by the following international accreditation organizations:-



The International Accreditors for Continuing Education and Training (IACET - USA)

Haward Technology is an Authorized Training Provider by the International Accreditors for Continuing Education and Training (IACET), 2201 Cooperative Way, Suite 600, Herndon, VA 20171, USA. In obtaining this authority, Haward Technology has demonstrated that it complies with the ANSI/IACET 2018-1 Standard which is widely recognized as the standard of good practice internationally. As a result of our Authorized Provider membership status, Haward Technology is authorized to offer IACET CEUs for its programs that qualify under the ANSI/IACET 2018-1 Standard.

Haward Technology's courses meet the professional certification and continuing education requirements for participants seeking Continuing Education Units (CEUs) in accordance with the rules & regulations of the International Accreditors for Continuing Education & Training (IACET). IACET is an international authority that evaluates programs according to strict, research-based criteria and guidelines. The CEU is an internationally accepted uniform unit of measurement in qualified courses of continuing education.

Haward Technology Middle East will award 3.0 CEUs (Continuing Education Units) or 30 PDHs (Professional Development Hours) for participants who completed the total tuition hours of this program. One CEU is equivalent to ten Professional Development Hours (PDHs) or ten contact hours of the participation in and completion of Haward Technology programs. A permanent record of a participant's involvement and awarding of CEU will be maintained by Haward Technology. Haward Technology will provide a copy of the participant's CEU and PDH Transcript of Records upon request.



British Accreditation Council (BAC)

Haward Technology is accredited by the British Accreditation Council for Independent Further and Higher Education as an International Centre. BAC is the British accrediting body responsible for setting standards within independent further and higher education sector in the UK and overseas. As a BAC-accredited international centre, Haward Technology meets all of the international higher education criteria and standards set by BAC.

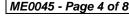




















Course Instructor(s)

This course will be conducted by the following instructor(s). However, we have the right to change the course instructor(s) prior to the course date and inform participants accordingly:



Mr. Steve Magalios, CEng, PGDip (on-going), MSc, BSc, is a Senior Mechanical & Maintenance Engineer with almost 40 years of extensive Onshore/Offshore experience in the Oil & Gas, Construction, Refinery and Petrochemical industries. His expertise widely covers in the areas of Preventive & Predictive Maintenance, Reliability Centered Maintenance, Applied Maintenance Management, Reliability Modelling, Reliability Techniques, Reliability Design Techniques, Advanced Root Causes Analysis & Techniques, Reliability Management, Pipeline Hot Tapping, Hot Tapping

Equipment, Hot Tapping Operation, Boiler Inspection & Maintenance, Boiler Systems, Boiler instrumentation & Controls, Boiler Start-up & Shutdown, Boiler Operation & Steam System Management, Pipe Cuttings, Flange Bolt Tightening Sequence, Hydro Testing, Pump Technology, Fundamentals of Pumps, Pump Selection & Installation, Centrifugal Pumps & Troubleshooting, Reciprocating & Centrifugal Compressors, Screw Compressor, Compressor Control & Protection, Gas & Steam Turbines, Turbine Operations, Gas Turbine Technology, Valves, Process Control Valves, Bearings & Lubrication, Advanced Machinery Dynamics, Rubber Compounding, Elastomers, Thermoplastic, Industrial Rubber Products, Rubber Manufacturing Systems, Heat Transfer, Vulcanization Methods, Welding Engineering, Fabrication & Inspection, Welding Techniques, Practical Welding Technology, Welding Inspection, Welding & Machine Shop, Welding & Machining, Welding Types & Applications, Welding Safety, Welding Defects Analysis, TIG & Arc Welding, Shielded Metal Arc Welding, Gas Tungsten & Gas Metal Arc Welding, Welding Procedure Specifications & Qualifications (WPS & WPQ), Aluminium Welding, Safe Welding, International Welding Codes, Welding Procedure Specifications, Welding & Brazing, Welder Performance Qualification, Pipeline Operation & Maintenance, Pipeline Systems, Pipeline Design & Construction, Pipeline Repair Methods, Pipeline Engineering, Pipeline Integrity Management System (PIMS). Currently, he is the Chartered Professional Surveyor Engineer & Urban-Regional Planner wherein he is deeply involved in providing exact data, measurements and determining properly boundaries. He is also responsible in preparing and maintaining sketches, maps, reports and legal description of surveys.

During his career, Mr. Magalios has gained his expertise and thorough practical experience through challenging positions such as a Project Site Construction Manager, Supervision Head/Construction Manager, Construction Site Manager, Project Manager, Deputy PMS Manager, Head of the Public Project Inspection Field Team, Technical Consultant, Senior Consultant, Consultant/Lecturer, Construction Team Leader, Lead Pipeline Engineer, Project Construction Lead Supervising Engineer, Lead Site Engineer, Senior Site Engineer Lead Engineer, Senior Site Engineer, Mechanical Engineer, R.O.W. Coordinator, Site Representative, Supervision Head, Contractor, Client Site Representative and Acting Client Site Representative for international Companies such as the Public Gas Corporation, Penspen International Limited, Eptista Servicios de Ingeneria S.I., J/V ILF Pantec TH. Papaioannou & Co. – Emenergy Engineering, J/V Karaylannis S.A. – Intracom Constructions S.A., Ergaz Ltd., Alkyonis 7, Palaeo Faliro, Piraeus, Elpet Valkaniki S.A., Asprofos S.A., J/V Depa S.A. just to name a few.

Mr. Magalios is a Registered Chartered Engineer and has Master and Bachelor degrees in Surveying Engineering from the University of New Brunswick, Canada and the National Technical University of Athens, Greece, respectively. Further, he is currently enrolled for Postgraduate in Quality Assurance from the Hellenic Open University, Greece. He has further obtained a Level 4B Certificates in Project Management from the National & Kapodistrian University of Athens, Greece and Environmental Auditing from the Environmental Auditors Registration Association (EARA). Moreover, he is a Certified Instructor/Trainer, a Chartered Engineer of Technical Chamber of Greece and has delivered numerous trainings, workshops, seminars, courses and conferences internationally.

















Course Program

The following program is planned for this course. However, the course instructor(s) may modify this program before or during the course for technical reasons with no prior notice to participants. Nevertheless, the course objectives will always be met:

Day 1: Sunday, 02nd of February 2025

Sunday, 02 ^m of February 2025
Registration & Coffee
Welcome & Introduction
PRE-TEST
Course Introduction & Objectives
Overview, Goals & Expected Outcomes
Break
History & Evolution of the ASME BPVC
The Need, Development & Significance of The Code
Overview of ASME BPVC Section VIII
<i>Introduction to Divisions 1, 2 & 3</i>
Scope & Applicability of Division 1
Defining the Boundaries of D.1 – which Vessels it Covers & Doesn't
Break
Basic Design Principles
Materials, Design Stress & Factors of Safety
Types of Pressure Vessels Covered
Categories, Configurations & their Specific Considerations
Recap
Lunch & End of Day One

Day 2: Monday, 03rd of February 2025

Monday, 05 Of February 2025
Materials for Pressure Vessels Material Specifications, Allowable Stress Values & Sourcing
1 7
Design of Shells Under Internal Pressure
Calculations, Thickness Determinations & Joint Efficiencies
Break
Design of Heads & Formed Sections
Types of Heads, their Design Parameters & Considerations
Opening & Reinforcements
Design around Nozzles, Manways & Other Penetrations
Break
Welding Considerations
Welding Processes, Joint Efficiencies & Material Compatibility
External Pressure Design & Considerations
Effects of Vacuum & External Loads & their Design Implications
Recap
Lunch & End of Day Two

















Day 3: Tuesday, 04th of February 2025

	: accady, c: c:: c:: ac: ac: y = c= c
0730 - 0830	Heat Treatment Requirements Post-Weld Heat Treatment, Stress Relieving & Other Necessary Procedures
0830 - 0930	Examination & Inspection Techniques
	Radiography, Ultrasonic Testing & Other Non-Destructive Tests
0930 - 0945	Break
0945 – 1100	Pressure Testing Procedures
	Hydrostatic & Pneumatic Tests, Their Safety Protocols & Execution
1100 – 1215	Certification & Stamping
	U-Stamp, R-Stamp & Other Applicable Certifications
1215 - 1230	Break
1230 – 1300	Documentation & Manufacturer's Data Reports
	Importance & Compilation of Proper Documentation
1300 - 1420	Welding Documentation & Qualifications
	WPS, PQR & Welder Qualifications as per ASME Standards
1420 - 1430	Recap
1430	Lunch & End of Day Three

Day 4: Wednesday, 05th of February 2025

Day 4.	Wednesday, 05 Of February 2025
0730 - 0830	Special Service Requirements
	Considerations for Vessels in Cyclic or Hazardous Services
0830 - 0930	Considerations for External Loads
	Effects of Wind, Seismic Activity & Other External Forces
0930 - 0945	Break
0945 - 1100	Use of Appendices in Division 1
	Importance, Interpretations & Specific Cases
1100 – 1215	Flange & Gasket Design
	Bolting, Gasket Selection & Design as per ASME Standards
1215 – 1230	Break
1230 – 1300	Use of Software in Design & Analysis
	Popular Software Tools & their Applicability
1300 - 1420	Case Study: Pressure Vessel Failure Analysis
	Real-World Failure Cases, Lessons Learned $\&$ the Role of ASME Standards
1420 – 1430	Recap
1430	Lunch & End of Day Four

Day 5: Thursday, 06th of February 2025

Day o.	That Saay, oo of I coldary 2020
0830 - 0930	Comparison with Division 2 & 3
	Differences in Design Rules, Materials & Inspection Requirements
0930 - 0945	Break
0945 - 1130	Recent Updates & Amendments
	Staying Updated with the Latest Code Revisions
1130 – 1230	Pressure Vessel Repairs & Alterations
	How Repairs are Addressed within the ASME Standards
1230 - 1245	Break
1245 – 1345	Integration with Other ASME Sections
	Relation with other Sections Like Piping, B31 Codes, Etc.
1345 - 1400	Course Conclusion
1400 – 1415	POST-TEST
1415 – 1430	Presentation of Course Certificates
1430	Lunch & End of Course















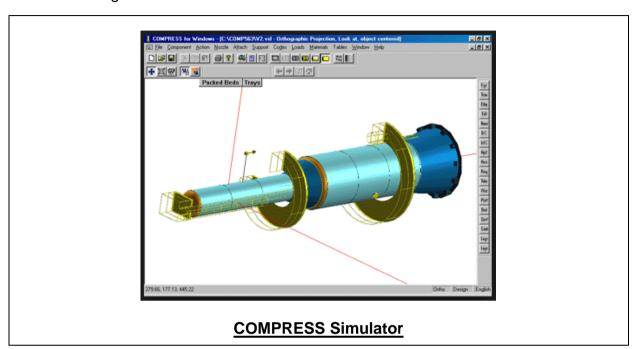






Simulator (Hands-on Practical Sessions)

Practical sessions will be organized during the course for delegates to practice the theory learnt. Delegates will be provided with an opportunity to carryout various exercises using the state-of-the-art "COMPRESS" simulator.



Course Coordinator

Mari Nakintu, Tel: +971 2 30 91 714, Email: mari1@haward.org







