

COURSE OVERVIEW HE0890 Lifting Equipment and Mobile Cranes Inspection

Course Title

Lifting Equipment and Mobile Cranes Inspection

Course Date/Venue

Session 1: June 16-20, 2025/Glasshouse Meeting Room, Grand Millennium Al Wahda Hotel, Abu Dhabi, UAE

Session 2: September 28-October 02, 2025/Boardroom 1, Elite Byblos Hotel Al Barsha, Sheikh Zayed Road, Dubai, UAE



Course Reference HE0890 Course Reference (30 PDHs)

Course Duration/Credits

Five days/3.0 CEUs/30 PDHs

Course Description



This practical and highly-interactive course practical includes various sessions exercises. Theory learnt in the class will be applied using the following practical methods: -



- (1) Industrial Facility Visit: Course participants will be taken to an industrial facility where they will practice lifting equipment and mobile crane inspection. In case this course is organized inside client premises (In-House), the client shall provide access to its lifting equipment, mobile cranes, and maintenance areas for practical sessions.
- (2) Compu Crane Simulator: Participants will use in the class our state-of-the-art "Compu Crane Simulator" to practice some of the skills learnt.



The course will discuss the causes and results of crane accidents and understand the responsibilities of operator, rigger and supervisor; identify the different types of components and terminology of mobile and overhead cranes; provide knowledge on how mobile and overhead cranes are rated; and how to interpret and use load charts.





















Participants of the course will be able to implement safe operating practices and procedures including pre-lift considerations; perform pre-operational inspections; prepare for a critical lift; conduct pick and carryout operations safely; perform multi-crane lifts; apply the procedures for boom assembly/disassembly; determine correct hand signals and responsibility of signal persons; implement the procedures for working cranes around power lines and avoid crane contact with power lines; comply with OSHA and ANSI/ASME safety requirements, especially when hoisting personnel with cranes; practice various rigging skills including wire rope, slings, chain, rigging hardware, lifting devices, calculating sling load, reeving, determining load weight, safe rigging practices and procedures; and prepare lift plan.

Course Objectives

Upon the successful completion of this course, each participant will be able to:-

- Apply a comprehensive knowledge and skills on the operation of mobile and overhead cranes and solve practical lift problems in a professional manner
- Discuss causes and results of crane accidents and understand the responsibilities of operator, rigger and supervisor
- Identify the different types of components and terminology of mobile & overhead cranes
- Acquire knowledge on how mobile & overhead cranes are rated and how to interpret and use load charts
- Implement safe operating practices and procedures including pre-lift considerations
- Perform pre-operational inspections and prepare for a critical lift
- Conduct pick and carry operations safely and perform multi-crane lifts
- Apply the procedures for boom assembly/disassembly and determine correct hand signals and responsibility of signal persons
- Implement the procedures for working cranes around power lines and avoid crane contact with power lines
- Comply with OSHA and ANSI/ASME safety requirements, especially when hoisting personnel with cranes
- Practice various rigging skills including wire rope, slings, chain, rigging hardware, lifting devices, calculating sling load, reeving, determining load weight, safe rigging practices and procedures and how to prepare lift plan

Exclusive Smart Training Kit - H-STK®



Participants of this course will receive the exclusive "Haward Smart Training Kit" (H-STK®). The H-STK® consists of a comprehensive set of technical content which includes electronic version of the course materials conveniently saved in a Tablet PC.

Who Should Attend

This course provides an overview of all significant aspects and considerations of mobile and overhead crane operation and troubleshooting for crane operators, rigging supervisors and site foremen. Further, the course is suitable for project managers, engineers and HSE staff.

Course Fee

US\$ 5,500 per Delegate + VAT. This rate includes H-STK® (Haward Smart Training Kit), buffet lunch, coffee/tea on arrival, morning & afternoon of each day.

Accommodation

Accommodation is not included in the course fees. However, any accommodation required can be arranged at the time of booking.


























Course Certificate(s)

(1) Internationally recognized Competency Certificates and Plastic Wallet Cards will be issued to participants who completed a minimum of 80% of the total tuition hours and successfully passed the exam at the end of the course. Certificates are valid for 5 years.

Recertification is FOC for a Lifetime.

Sample of Certificates

The following are samples of the certificates that will be awarded to course participants:-





















(2) Official Transcript of Records will be provided to the successful delegates with the equivalent number of ANSI/IACET accredited Continuing Education Units (CEUs) earned during the course



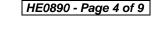
























Certificate Accreditations

Certificates are accredited by the following international accreditation organizations: -



British Accreditation Council (BAC)

Haward Technology is accredited by the British Accreditation Council for Independent Further and Higher Education as an International Centre. BAC is the British accrediting body responsible for setting standards within independent further and higher education sector in the UK and overseas. As a BAC-accredited international centre, Haward Technology meets all of the international higher education criteria and standards set by BAC.

The International Accreditors for Continuing Education and Training (IACET - USA)

Haward Technology is an Authorized Training Provider by the International Accreditors for Continuing Education and Training (IACET), 2201 Cooperative Way, Suite 600, Herndon, VA 20171, USA. In obtaining this authority, Haward Technology has demonstrated that it complies with the ANSI/IACET 2018-1 Standard which is widely recognized as the standard of good practice internationally. As a result of our Authorized Provider membership status, Haward Technology is authorized to offer IACET CEUs for its programs that qualify under the ANSI/IACET 2018-1 Standard.

Haward Technology's courses meet the professional certification and continuing education requirements for participants seeking Continuing Education Units (CEUs) in accordance with the rules & regulations of the International Accreditors for Continuing Education & Training (IACET). IACET is an international authority that evaluates programs according to strict, research-based criteria and guidelines. The CEU is an internationally accepted uniform unit of measurement in qualified courses of continuing education.

Haward Technology Middle East will award 3.0 CEUs (Continuing Education Units) or 30 PDHs (Professional Development Hours) for participants who completed the total tuition hours of this program. One CEU is equivalent to ten Professional Development Hours (PDHs) or ten contact hours of the participation in and completion of Haward Technology programs. A permanent record of a participant's involvement and awarding of CEU will be maintained by Haward Technology. Haward Technology will provide a copy of the participant's CEU and PDH Transcript of Records upon request.

Training Methodology

All our Courses are including Hands-on Practical Sessions using equipment, State-ofthe-Art Simulators, Drawings, Case Studies, Videos and Exercises. The courses include the following training methodologies as a percentage of the total tuition hours:-

30% Lectures

20% Practical Workshops & Work Presentations

30% Hands-on Practical Exercises & Case Studies

20% Simulators (Hardware & Software) & Videos

In an unlikely event, the course instructor may modify the above training methodology before or during the course for technical reasons.

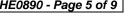
























Course Instructor(s)

This course will be conducted by the following instructor(s). However, we have the right to change the course instructor(s) prior to the course date and inform participants accordingly:



Mr. Raymond Tegman is an International Expert in Lifting & Rigging Operations with extensive experience within the Oil & Gas, Petrochemical and Refinery industries. His broad expertise widely covers in the areas of **Forklift** Inspection, **Forklift** Operations, MEWP Operations, Safe Rigging & Lifting Tools, Scaffolding Inspection, Lifting & Slinging, Crane Inspection, Lifting & Rigging, Manlift Safety Operations, Scissor Lift Operations, Mobile & Overhead Crane, Electrical Overhead Travel Crane (EOT), Safe Crane Operations, Crane Inspection & Operations, Certified

Crane Lift Supervisor, Rigging, Crane Inspection & Operations, Overhead Cranes Operation, Inspection & Maintenance, Safety Rules, Machinery & Hydraulic Lifting Equipment, Handling Hazardous Chemicals, Spill Containment, Fire Protection, Fire Precautions, Incidents & Accidents Reporting, HSEQ Audits & Inspection, HSEQ Procedures, Environmental Awareness, Waste Management Monitoring, Emergency Planning, Emergency Management, Working at Heights, Root Cause Analysis, HSE Rules & Regulations, Process Safety Management (PSM), Process Hazard Analysis (PHA), Techniques, HAZOP, HSE Risk, Pre-Start-up Safety Reviews, HSE Risk Identification, Assessments & Audit, HSE Risk Assessment & Management Concepts, HSE Management Policy & Standards, HSSE Emergency Response & Crisis Management Operations, Confined Space Entry, Quantitative Risk Assessment (QRA), Hazardous Materials & Chemicals Handling, Safety Precaution & Response Action Plan, Hazard & Risk Assessment, Task Risk Assessment (TRA), Incident Command, Accident & Incident Investigation, Emergency Response Procedures, Job Safety Analysis (JSA), Behavioural Based Safety (BBS), Fall Protection, Work Permit & First Aid, Lock-out/Tag-out (LOTO), Emergency Response, Construction Supervision, Scaffolding Inspection, HAZCHEM, Manual Material Handling, Road Traffic Supervision, ISO 9001 and OHSAS 18001.

During his career life, Mr. Tegman has gained his practical and field experience through his various significant positions and dedication as the Operations Manager, Safety & Maintenance Manager, Safety Manager, Road/Traffic Supervisor, Crane Supervisor, Assessor/Moderator, Safety Consultant, Safety Advisor, Safety Officer and Liaison Officer from Zero Harm, SHRA Training & Services (Health & Safety), Road Crete, Balwin Property Development, DEME International, Gladstone Australia, Godavari Gas Pipeline and New Castle NCIG.

Course Program

The following program is planned for this course. However, the course instructor(s) may modify this program before or during the course for technical reasons with no prior notice to participants. Nevertheless, the course objectives will always be met:

Day 1

0730 - 0800	Registration & Coffee
0800 - 0815	Welcome & Introduction
0815 - 0830	PRE-TEST
0830 - 0900	Introduction
	ASME B30.5 Mobile Crane Types BS7121
0900 - 0930	Crane Nomenclature
	Boom • Jig • Outriggers • Sheaves • Block • Drum, etc.























0930 - 0945	Break
0945 – 1030	Defining Areas of Operation
	Front • Sides • Rear • Reasons
1030 - 1130	Leveling and Stability
1130 – 1230	General Information on Wire Rope
	Wire Rope Lays ● IWRC Rope ● Identifying Rope Damage
1230 - 1245	Break
1245 - 1400	Use of Load Chart
1400 – 1420	Line Speed & Line Pull
	SAE J881
1420 - 1430	Recap
1430	Lunch & End of Day One

Day 2

Duy L	
0730 - 0830	Reeving Boom Noze Sheaves ● Effect of Multi-Lines on Load Capacity and Hook Velocity
0830 - 0930	Proper Interpretation of International Crane Hand Signals
0930 - 0945	Break
0945 - 1030	Correct Method of Setting the Machine on Outriggers Lift Site Preparation • Proper Leveling of Cranes • Cribbing • Ground Bearing Pressures
1030 - 1130	Solving Practical Lift Problems Using Load Chart
1130 – 1245	Video Presentation Haward VME-12, "Rigging and Lifting with Small Hydraulic Cranes"
1245 - 1300	Break
1300 - 1320	OSHA General Checklist for this Type of Machine
1320 - 1345	Operation of Hydraulic Cranes vs. Lattice Boom Cranes
1345 – 1420	Video Presentation Haward VME-14, "Rigging and Lifting with Mobile Construction Equipment"
1420 – 1430	Recap
1430	Lunch & End of Day Two

Day 3

0730 - 0830	Correct Methods of Load Blocks and Rigging
0830 - 0930	Simultaneous Operation of Several Crane Functions
0930 - 0945	Break
0945 - 1030	Solving Stress Problems with Wire Rope
1030 - 1130	Maximum Permissible Radius of a Given Crane
1130 – 1245	The Use of Personnel Baskets
	Construction ● Standards ● Types
1245 - 1300	Break
1300 - 1345	"Tracking" Loads
1345 – 1420	Video Presentation
	Haward VME-13, "Tips from the Pros – Rigging and Lifting"
1420 - 1430	Recap
1430	Lunch & End of Day Three























Day 4

Transportation to Site for Practice on Mobile Crane
Practical Session 1 Identification of All Cab Controls (Upper and Lower) and Instruments, Including Warning Devices ● Set Up Crane for Traveling, Check Oil, Fuel and etc. Before Starting ● Axle Lockout Operation
Break
Practical Session 2 When and how to Use Crab and Cramp Steering ● Pick and Carry Operation (Load Chart, Tire Pressure, Outrigger, etc.) ● Positioning Crane to Make a Pickup (Cribbing, Outriggers, Levelling, etc.)
Practical Session 3 Crane Operation (with Small Load 4,000 lbs., Safety First, Swinging, Telescoping, Two Blocking, by Telescoping and Booming Down, Hoisting, Booming, Hand Signals)
Practical Session 4 Crane Operation (cont'd) (Load Chart, Mostly in Classroom, Boom Angle Indicator, Reeving, Attachments, Manuals and Jibs, Cable, Simulate a Concrete Pour)
Break
Practical Session 5 Crane and Configuration on Outriggers (The use of Personnel Baskets, Cribbing, Outrigger Extended, Leveling Machine, HOW-TO-BOOM)
Practical Session 6 Crane and Configuration on Outriggers (cont'd) (WINCH, PICK AND CARRY)
Recap Using this Course Overview, the Instructor(s) will Brief Participants about the Topics that were Discussed Today and Advise Them of the Topics to be Discussed Tomorrow
Lunch & End of Day Four

Day 5

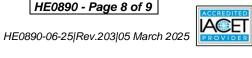
<i>Crane Inspections Inspecting Slings, Chains, Shackles, etc.</i> ● <i>Inspection Checklist</i>
Calculation of Weights of Materials such as Steel, Concrete, etc.
Break
Proper Crane Operation and Avoiding Sudden Stops BS7121 Parts 1 and 3 ● Maintenance Checklists
Crane Shutdown Procedures
Crane Lift Plan Method and Risk Assessment Safety Management
Break
Class Forum Questions and Answers Session
Course Conclusion
COMPETENCY EXAM (Theory & Practice)
Presentation of Course Certificates
Lunch & End of Course





















Practical Sessions/Site Visit

Site visit will be organized during the course for delegates to practice the theory learnt: -



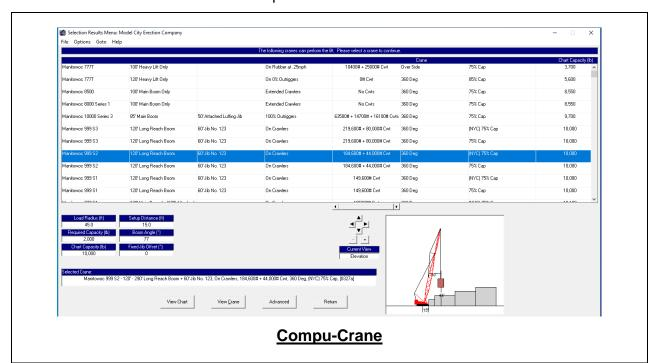






Simulators (Hands-on Practical Sessions)

Practical sessions will be organized during the course for delegates to practice the theory learnt. Delegates will be provided with an opportunity to carryout various exercises using one of our state-of-the-art simulators "Compu-Crane" simulator.



Course Coordinator

Mari Nakintu, Tel: +971 2 30 91 714, Email: mari1@haward.org





















