

COURSE OVERVIEW PE0390 Distillation Column Design and Operations

Course Title

Distillation Column Design and Operations

Course Reference

PE0390

Course Duration/Credits

Five days/3.0 CEUs/30 PDHs

Course Date/Venue

Session(s)	Date	Venue
1	May 04-08, 2025	Tamra Meeting Room, Al Bandar Rotana Creek, Dubai, UAE
2	July 21-25, 2025	Glasshouse Meeting Room, Grand Millennium Al Wahda Hotel, Abu Dhabi, UAE
3	September 08-12,2025	Glasshouse Meeting Room, Grand Millennium Al Wahda Hotel, Abu Dhabi, UAE
6	November 09-13,2025	Tamra Meeting Room, Al Bandar Rotana Creek, Dubai, UAE

Course Description



This practical and highly-interactive course includes various practical sessions and exercises. learnt will be applied using our state-of-the-art simulators.



The Distillation Process is used in many industries to separate mixtures into components. It is defined as a process in which a liquid or vapor mixture of two or more substances is separated into its component fractions of desired purity by the application and removal of heat. The application and removal of heat makes the distillation process energy intensive as it consuming up to 50 percent of a refinery's operating costs due to intense heating and cooling cycles. Having accurate measurements to feed the control system is critical for energy efficient, safe and reliable operation.



Improving distillation columns has always challenging as problems can occur when operators and engineers have insufficient information about operating conditions. Failing to properly monitors and control process variables can result in decreased product quality and throughput, increased energy costs and unsafe operations that put employees and capital equipment at risk.





















This course is designed to provide delegates with a detailed and up-to-date knowledge on the operation, design and troubleshooting of distillation process. It covers distillation technology; different distillation methods; and distillation process that involve normal operation of bubble plate, vapor velocity and velocity distribution.

The course will also discuss the factors influencing plate efficiency; the scope of distillation column including flash stages, process design basic and reflux ratio; how tray works; the various types and function of reboilers; features and use of condensers in the operation of distillation columns; instrumentation and control application; the importance of steam stripper and its efficiency; the purpose of pump around; as well as pump around heat removal, vapor flow and fractionation.

At the completion of the course, participants will be able to operate the vacuum system; explain the functional and structural efficiency of packed towers; employ distillation column packing as well as tray columns; recognize the guidelines and methods on how to determine the column diameter; and troubleshoot various distillation column problems.

Course Objectives

Upon the successful completion of this course, each participant will be able to: -

- Operate, control and troubleshoot distillation process in a professional manner
- Apply and gain an in-depth knowledge on distillation technology
- Identify the different distillation methods and implement distillation process involving the normal operation of bubble plate, vapor velocity and velocity distribution
- Determine the factors influencing plate efficiency and explain the scope of distillation column including flash stages, process design basic and reflux ratio
- Demonstrate how tray works and explain the types & function of reboilers
- Discuss the features & use of condensers in the operation of distillation columns and apply instrumentation & control
- Enumerate the importance of steam stripper and emphasize its efficiency
- Discuss the purpose of pump around and become familiar with pump around heat removal, vapor flow and fractionation
- Demonstrate the operation of the vacuum system and explain the functional and structural efficiency of packed towers
- Employ distillation column packing as well as tray columns and recognize the guidelines & methods on how to determine the column diameter
- Troubleshoot various distillation column problems

Exclusive Smart Training Kit - H-STK®



Participants of this course will receive the exclusive "Haward Smart Training Kit" (H-STK®). The H-STK® consists of a comprehensive set of technical content which includes electronic version of the course materials conveniently saved in a Tablet PC.


























Who Should Attend

This course provides an overview of all significant aspects and considerations of distillation process for those who are involved in the operation, control and troubleshooting of such system. Process engineers, production engineers, operations engineers, maintenance engineers and other technical staff will definitely benefit from the technical and operational aspects of the course.

Course Certificate(s)

Internationally recognized certificates will be issued to all participants of the course completed a minimum of 80% of the total tuition hours.

Certificate Accreditations

Certificates are accredited by the following international accreditation organizations:-

British Accreditation Council (BAC)

Haward Technology is accredited by the British Accreditation Council for Independent Further and Higher Education as an International Centre. BAC is the British accrediting body responsible for setting standards within independent further and higher education sector in the UK and overseas. As a BAC-accredited international centre, Haward Technology meets all of the international higher education criteria and standards set by BAC.

The International Accreditors for Continuing Education and Training (IACET - USA)

Haward Technology is an Authorized Training Provider by the International Accreditors for Continuing Education and Training (IACET), 2201 Cooperative Way, Suite 600, Herndon, VA 20171, USA. In obtaining this authority, Haward Technology has demonstrated that it complies with the ANSI/IACET 2018-1 Standard which is widely recognized as the standard of good practice internationally. As a result of our Authorized Provider membership status, Haward Technology is authorized to offer IACET CEUs for its programs that qualify under the ANSI/IACET 2018-1 Standard.

Haward Technology's courses meet the professional certification and continuing education requirements for participants seeking Continuing Education Units (CEUs) in accordance with the rules & regulations of the International Accreditors for Continuing Education & Training (IACET). IACET is an international authority that evaluates programs according to strict, research-based criteria and guidelines. The CEU is an internationally accepted uniform unit of measurement in qualified courses of continuing education.


Haward Technology Middle East will award 3.0 CEUs (Continuing Education Units) or 30 PDHs (Professional Development Hours) for participants who completed the total tuition hours of this program. One CEU is equivalent to ten Professional Development Hours (PDHs) or ten contact hours of the participation in and completion of Haward Technology programs. A permanent record of a participant's involvement and awarding of CEU will be maintained by Haward Technology. Haward Technology will provide a copy of the participant's CEU and PDH Transcript of Records upon request.























Course Instructor(s)

This course will be conducted by the following instructor(s). However, we have the right to change the course instructor(s) prior to the course date and inform participants accordingly:



Mr. Mervyn Frampton, BSc, PMI-PMP, CSSBB, is a Senior Process Engineer with over 30 years of industrial experience within the Oil & Gas, Refinery, Petrochemical and Utilities industries. His expertise lies extensively in the areas of Operations Asset Integrity, Flare, Blowdown & Pressure Relief Systems Operation, Maintenance & Troubleshooting, Dynamics of the Petrochemicals Industry, Understanding the Global Petrochemical Industry, Petrochemicals Analysis, Natural Gas Liquids &

Petrochemical Industry and Markets, Refinery & Process Industry, Refinery Optimization, Refinery Operations Troubleshooting, Refinery Production Operations, Refinery Process Safety, Petroleum Refinery Process, Asset Operational Integrity, Refinery Induction, Crude Distillation, Crude Oil Properties, Distillation Column Operation & Control, Oil Movement Storage & Troubleshooting, Process Equipment Design, Applied Process Engineering Elements, Process Plant Optimization, Revamping & Debottlenecking, Process Plant Troubleshooting & Engineering Problem Solving, Process Plant Monitoring, Catalyst Selection & Production Optimization, Operations Abnormalities & Plant Upset, Process Plant Start-up & Commissioning, Clean Fuel Technology & Standards, Oil & Gas Field Commissioning Techniques, Pressure Vessel Operation, Gas Processing, Chemical Engineering, Process Reactors Start-Up & Shutdown, Gasoline Blending for Refineries, Urea Manufacturing Process Technology, Continuous Catalytic Reformer (CCR), De-Sulfurization Technology, Advanced Operational & Troubleshooting Skills, Principles of Operations Planning, Rotating Equipment Maintenance & Troubleshooting, Hazardous Waste Management & Pollution Prevention, Heat Exchangers & Fired Heaters Operation & Troubleshooting, Energy Conservation Skills, Catalyst Technology, Chemical Analysis, Process Plant, Commissioning & Start-Up, Alkylation, Hydrogenation, Dehydrogenation, Isomerization, Hvdrocracking & De-Alkvlation. Fluidized Catalytic Cracking. Hydrodesulphuriser, Kerosene Hydrotreater, Thermal Cracker, Catalytic Reforming, Polymerization, Polyethylene, Polypropylene, Pilot Water Treatment Plant, Gas Cooling, Cooling Water Systems, Effluent Systems, Material Handling Systems, Gasifier, Gasification, Coal Feeder System, Sulphur Extraction Plant, Acid Plant Revamp and Crude Pumping. Further, he is also well-versed in HSE Leadership, Project and Programme Management, Project Coordination, Project Cost & Schedule Monitoring, Control & Analysis, Team Building, Relationship Management, Quality Management, Performance Reporting, Project Change Control, Commercial Awareness and Risk Management.

During his career life, Mr. Frampton held significant positions as the **Site Engineering Manager**, **Senior Project Manager**, **Project Engineering Manager**, **Construction Manager**, **Site Manager**, **Area Manager**, **Procurement Manager**, **Factory Manager**, **Technical Services Manager**, **Senior Project Engineer**, **Project Engineer**, **Assistant Project Manager**, **Handover Coordinator** and **Engineering Coordinator** from various international companies such as the **Fluor Daniel**, **KBR** South Africa, **ESKOM**, MEGAWATT PARK, CHEMEPIC, PDPS, CAKASA, **Worley Parsons**, Lurgi South Africa, **Sasol**, **Foster Wheeler**, **Bosch** & **Associates**, **BCG** Engineering Contractors, Fina Refinery, Sapref Refinery, Secunda Engine Refinery just to name a few.

Mr. Frampton has a Bachelor's degree in Industrial Chemistry from The City University in London. Further, he is a Certified Project Management Professional (PMI-PMP), a Certified Six Sigma Black Belt (CSSBB) from The International Six Sigma Institute, a Certified Internal Verifier/Trainer/Assessor by the Institute of Leadership & Management (ILM), a Certified Instructor/Trainer and has delivered numerous trainings, courses, workshops, co





















Training Methodology

All our Courses are including Hands-on Practical Sessions using equipment, State-of-the-Art Simulators, Drawings, Case Studies, Videos and Exercises. The courses include the following training methodologies as a percentage of the total tuition hours:-

30% Lectures

20% Practical Workshops & Work Presentations

30% Hands-on Practical Exercises & Case Studies

20% Simulators (Hardware & Software) & Videos

In an unlikely event, the course instructor may modify the above training methodology before or during the course for technical reasons.

Course Fee

US\$ 5,500 per Delegate + **VAT**. This rate includes H-STK® (Haward Smart Training Kit), buffet lunch, coffee/tea on arrival, morning & afternoon of each day.

Accommodation

Accommodation is not included in the course fees. However, any accommodation required can be arranged at the time of booking.

Course Program

The following program is planned for this course. However, the course instructor(s) may modify this program before or during the course for technical reasons with no prior notice to participants. Nevertheless, the course objectives will always be met:

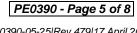
Day 1

<u> , </u>	
0730 - 0800	Registration & Coffee
0800 - 0815	Welcome & Introduction
0815 - 0830	PRE-TEST
	Theory of Distillation
0830 - 0930	Introduction • Boiling Point Diagram • Roault's Law • Vapor - Liquid
	Equilibrium • Exercise • Solution • Azeotropic Mixture
0930 - 0945	Break
	Distillation Methods & Definition
0945 - 1100	Flash Distillation • Steam Distillation • Rectification • Combination
	Rectification & Stripping • Exercise • Solution • Distillation Basic Definition
	Distillation Process
1100 - 1230	Normal Operation of Bubble Plate • Vapor Velocity • Velocity Distribution •
	Factors Influencing Plate Efficiency • Sieve-plate Towers
1230 - 1245	Break
	Distillation Column
1245 - 1330	Flash Stages • Process Design Basic • Reflux Ratio • Minimum Reflux Ratio
	■ Minimum Number of Plates ■ Optimum Reflux
	How Trays Work
1330 – 1420	Down Common Backup & Flooding • Dumping & Weeping • Optimizing
	Tower Pressure
	Recap
1420 -1430	Using this Course Overview, the instructor(s)will Brief Participants about the
1420 1430	Topics that were Discussed Today & Advise Them of the Topics to be Discussed
	Tomorrow
1430	Lunch & End of Day One





















Day 2

Duy L		
0730 - 0930	Reboilers Function	
	<i>Reboilers Function</i> ● <i>The Reboiler</i> ● <i>Heat-Balance Calculations</i>	
0930 - 0945	Break	
	Types of Reboiler	
0945 - 1100	Thermosyphon, Gravity Feed & Forced ● Thermosyphon Reboilers ● Forced	
	Circulation Reboilers ● Kettle Reboilers ● Don't Forget Fouling	
	Condensers	
1100 - 1230	Flooded Condenser Control • Subcooling, Vapor Binding, & Condensation •	
	Condensation & Condenser Design ● Pressure Control	
1230 - 1245	Break	
	Instrumentation	
1245 - 1330	<i>Levels, Pressures, Flows & Temperatures</i> ● <i>Pressure Control</i> ● <i>Flow Control</i> ●	
1243 - 1550	Level Control • Crude Tower Kerosene Side Stream Control • Cascade Level −	
	Flow Control	
1220 1420	Steam Stripper	
1330 – 1420	Heat of Evaporation ● Stripper Efficiency	
	Recap	
1420 - 1430	Using this Course Overview, the instructor(s)will Brief Participants about the	
1420 - 1430	Topics that were Discussed Today & Advise Them of the Topics to be Discussed	
	Tomorrow	
1430	Lunch & End of Day Two	

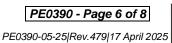
Day 3

Day 3	
	Pumparound
0730 - 0930	Closing the Tower Enthalphy Balance • Pumparound Heat Removal • Purpose
	of a Pumparound • Do Pumparounds Fractionate? • Vapor Flow •
	Fractionation
0930 - 0945	Break
0045 1100	Vacuum System
0945 – 1100	Theory of Operation ● Measuring Deep Vacuums
	Packed Towers
1100 - 1230	How Packed Towers Work • Maintaining Functional & Structural Efficiency
	in Packed Towers
1230 – 1245	Break
	Distillation Column Packing
	Tray Columns - Packings • Tray Columns - Type of Packings • Tray
1245 1420	Columns - Packings Correlations • Comparison Trays versus Packing •
1245 – 1420	Randomly Packed Towers Sizing • Determine the Column Diameter •
	Randomly Packed Towers Column Height • Randomly Packed Towers
	Pressure Drop Correlation
	Recap
1420 - 1430	Using this Course Overview, the instructor(s)will Brief Participants about the
	Topics that were Discussed Today & Advise Them of the Topics to be Discussed
	Tomorrow
1430	Lunch & End of Day Three





















Day 4

0730 - 0930	Inspection, Troubleshooting & Case Studies
0730 - 0930	Tray Deck Levelness • Loss of Downcomer Seal due to Leaks
0930 - 0945	Break
0945 – 1100	Inspection, Troubleshooting & Case Studies (cont'd)
0943 - 1100	Effect of Missing Caps Repairing Loose Tray Panels
1100 - 1230	Inspection, Troubleshooting & Case Studies (cont'd)
1100 - 1230	Improper Downcomer Clearance • Inlet Weirs
1230 - 1245	Break
1245 – 1420	Inspection, Troubleshooting & Case Studies (cont'd)
1243 - 1420	Seal Pans
1420 - 1430	Recap
1430	Lunch & End of Day Four

Day 5

buy o	
0730 - 0930	Inspection, Troubleshooting & Case Studies (cont'd)
	Drain Holes ● Vortex Breakers
0930 - 0945	Break
0945 - 1100	Inspection, Troubleshooting & Case Studies (cont'd)
0343 - 1100	Chimney Tray Leakage
1100 - 1230	Inspection, Troubleshooting & Case Studies (cont'd)
1100 - 1230	Shear Clips
1230 - 1245	Break
1245 – 1345	Inspection, Troubleshooting & Case Studies (cont'd)
1243 - 1343	Bubble-Cap Trays ● Final Inspection
1345 - 1400	Course Conclusion
1400 – 1415	POST-TEST
1415 - 1430	Presentation of Course Certificates
1430	Lunch & End of Course















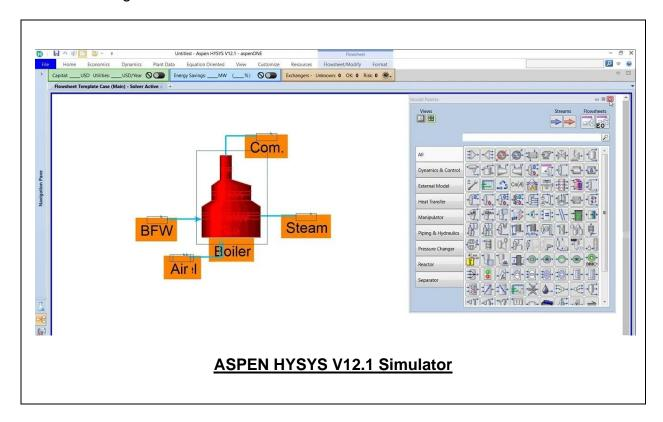






Simulator (Hands-on Practical Sessions)

Practical session will be organized during the course for delegates to practice the theory learnt. Delegates will be provided with an opportunity to carryout various exercises using the state-of-the-art simulators "ASPEN HYSYS" simulator.



Course Coordinator

Mari Nakintu, Tel: +971 2 30 91 714, Email: mari1@haward.org



