

COURSE OVERVIEW EE0295 Variable Frequency Drives (VFD)

Course Title

Variable Frequency Drives (VFD)

Course Date/Venue

Session 1: January 19-13, 2025/Boardroom 1, Elite Byblos Hotel Al Barsha, Sheikh Zayed Road, Dubai, UAE

Session 2: July 20-24, 2025/Al Khobar Meeting Room, Hilton Garden Inn, Al Khobar, KSA



EE0295

Course Duration/Credits

Five days/3.0 CEUs/30 PDHs

Course Description



This practical and highly-interactive course includes reallife case studies and exercises Theory learnt will be applied using our state-of-the-art simulators.

It is estimated that electrical drives and other rotating equipment consume about 50% of the total electrical energy consumed in the world today. The cost of maintaining electrical motors can be a significant amount in the budget item of manufacturing, oil, gas, petrochemical and power industries. This course gives you a thorough understanding of operation, maintenance and failure modes of the Variable Frequency Drives (VFD) and gives you the tools to maintain and troubleshoot such Variable Frequency Drives (VFD).



Maximum efficiency, reliability, and longevity of the various types of Variable Frequency Drives (VFD) are of great concern to many industries. These objectives can only be achieved by understanding the characteristics, selection criteria, common problems and repair techniques, preventive and predictive This course is a MUST for anyone who is maintenance. involved in the selection, applications, operation or maintenance of Variable Frequency Drives (VFD). It provides the latest in technology. The course covers how these equipment operate and provides guidelines and rules that must be followed for a successful operation. Their basic design, operating characteristics, specification, selection criteria, advanced fault detection techniques, critical components as well as all maintenance issues are covered in detail.























The course is designed to provide participants with a comprehensive understanding of the various types of Variable Frequency Drives. Participants will be able to specify, select, commission and maintain these equipment for their applications. The excellent knowledge and skills that participants gained in this course will help their companies in achieving reduced capital, operating and maintenance costs along with increase in efficiency.

Course Objectives

Upon the successful completion of this course, each participant will be able to:-

- Apply and gain a good working knowledge on variable frequency drives (VFDs)
- Explain the basic principles of electrical machines, electrical devices, symbols and circuits
- Discuss electric motor types, operations and performance as well as the 3-phase AC induction motors including its basic construction, principles of operation, electrical and mechanical performance, etc
- Describe motor speed control, power electronic converters, protection of AC converters and motors
- Illustrate the control systems for AC variable frequency drives (VFD)
- Select AC converters and install and commission AC variable frequency speed drives (VFD)

Exclusive Smart Training Kit - H-STK®



Participants of this course will receive the exclusive "Haward Smart Training Kit" (H-STK®). The H-STK® consists of a comprehensive set of technical content which includes electronic version of the course materials conveniently saved in a Tablet PC.

Who Should Attend

This course provides an overview of all significant aspects and considerations of variable frequency drives (VFD) for those in charge of variable frequency drives and electrical motors including engineers, managers, technologists and other technical personnel.

Training Methodology

All our Courses are including Hands-on Practical Sessions using equipment, State-ofthe-Art Simulators, Drawings, Case Studies, Videos and Exercises. The courses include the following training methodologies as a percentage of the total tuition hours:-

30% Lectures

20% Practical Workshops & Work Presentations

30% Hands-on Practical Exercises & Case Studies

20% Simulators (Hardware & Software) & Videos

In an unlikely event, the course instructor may modify the above training methodology before or during the course for technical reasons.



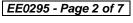






















Course Certificate(s)

Internationally recognized certificates will be issued to all participants of the course who completed a minimum of 80% of the total tuition hours.

Certificate Accreditations

Certificates are accredited by the following international accreditation organizations: -



The International Accreditors for Continuing Education and Training (IACET - USA)

Haward Technology is an Authorized Training Provider by the International Accreditors for Continuing Education and Training (IACET), 2201 Cooperative Way, Suite 600, Herndon, VA 20171, USA. In obtaining this authority, Haward Technology has demonstrated that it complies with the ANSI/IACET 2018-1 Standard which is widely recognized as the standard of good practice internationally. As a result of our Authorized Provider membership status, Haward Technology is authorized to offer IACET CEUs for its programs that qualify under the ANSI/IACET 2018-1 Standard.

Haward Technology's courses meet the professional certification and continuing education requirements for participants seeking Continuing Education Units (CEUs) in accordance with the rules & regulations of the International Accreditors for Continuing Education & Training (IACET). IACET is an international authority that evaluates programs according to strict, research-based criteria and guidelines. The CEU is an internationally accepted uniform unit of measurement in qualified courses of continuing education.

Haward Technology Middle East will award 3.0 CEUs (Continuing Education Units) or 30 PDHs (Professional Development Hours) for participants who completed the total tuition hours of this program. One CEU is equivalent to ten Professional Development Hours (PDHs) or ten contact hours of the participation in and completion of Haward Technology programs. A permanent record of a participant's involvement and awarding of CEU will be maintained by Haward Technology. Haward Technology will provide a copy of the participant's CEU and PDH Transcript of Records upon request.



British Accreditation Council (BAC)

Haward Technology is accredited by the British Accreditation Council for Independent Further and Higher Education as an International Centre. BAC is the British accrediting body responsible for setting standards within independent further and higher education sector in the UK and overseas. As a BAC-accredited international centre, Haward Technology meets all of the international higher education criteria and standards set by BAC.

Course Fee

US\$ 5,500 per Delegate + **VAT**. This rate includes H-STK® (Haward Smart Training Kit), buffet lunch, coffee/tea on arrival, morning & afternoon of each day.



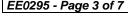






















Course Instructor(s)

This course will be conducted by the following instructor(s). However, we have the right to change the course instructor(s) prior to the course date and inform participants accordingly:



Mr. Pan Marave, PE, MSc, BEng, is a Senior Electrical & Instrumentation Engineer with over 45 years of extensive experience in Oil, Gas, Petrochemical, Refinery & Power industries. expertise includes Safety Instrumented Systems (SIS), Safety Integrity Level (SIL), Emergency Shutdown (ESD); DCS, SCADA & PLC; Measurement (Flow, Temperature, Pressure); Process Analyzers & Analytical Instrumentation; Process Control, Instrumentation &

Safeguarding; Process Controller, Control Loop & Valve Tuning; Industrial Distribution Systems; Industrial Control & Control Systems, Power Systems Protection & Relaying; Earthing, Bonding, Grounding, Lightning & Surge Protection; Electric Power Substation & Systems; Electrical Engineering Principles; Motor Control Circuit; Electrical Fault Analysis; Electrical Networks & Distribution Cables: Circuit Breakers. Switchgears, Transformers. Hazardous Classification and Detailed Engineering Drawings, Codes & Standards. Furthermore, he is also well-versed in Microprocessors Structure, Lead Auditor (ISO 9000:2000), ISO 9002, Quality Assurance, and Projects & Contracts Management.

Presently, Mr. Marave is the Technical Advisor of Chamber of Industry & Commerce in Greece. Prior to this, he gained his thorough practical experience through several positions as the Technical Instructor, Engineering Manager, Electronics & Instruments Head. Electrical. **Electronics** & Instruments Maintenance Superintendent, Assistant General Technical Manager and Engineering Supervisor of various international companies such as the Alumil Mylonas, Athens Papermill, Astropol and the Science Technical Education.

Mr. Marave is a Registered Professional Engineer and has Master's and Bachelor's degrees in Electrical Engineering from the Polytechnic Institute of New York and Pratt Institute of New York (USA) respectively. Further, he is a Certified Instructor/Trainer, a Certified Internal Verifier/Assessor/Trainer by the Institute of Leadership & Management (ILM) and an active member of the Technical Chamber and the Institute of Electrical and Electronics Engineer (IEEE) in Greece. He has presented and delivered numerous international courses, conferences, trainings and workshops worldwide.

Accommodation

Accommodation is not included in the course fees. However, any accommodation required can be arranged at the time of booking.

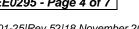






















Course Program

The following program is planned for this course. However, the course instructor(s) may modify this program before or during the course for technical reasons with no prior notice to participants. Nevertheless, the course objectives will always be met:

Dav 1

Day I	
0730 - 0745	Registration & Coffee
0745 - 0800	Welcome & Introduction
0800 - 0815	PRE-TEST
	Basic Principles of Electrical Machines
0815 – 0930	Introduction to Electrical Machines • AC Power Systems • Meters Used in
	Troubleshooting
0930 - 0945	Break
0945 - 1100	Electrical Devices, Symbols & Circuits
	Devices and Symbols • Electrical Circuits • Reading and Understanding
0343 - 1100	Electrical Drawings • Reading and Understanding Ladder Logic • Wires and
	Terminal Numbering
	Electric Motors Types, Operations & Performance
1100 - 1230	Fundamentals of Motor Technology • Basic Principles of Rotating Electrical Machines • Fundamental Principles of Speed Control • Efficiency, Torque, Inertia, Horsepower/Power Factor
1230 - 1245	Break
	Electric Motors Types, Operations & Performance (cont'd)
1245 – 1420	Torque-Speed Curves • Induction/Wound Rotor/Synchronous Motor Types •
	Basic Construction of a Motor • Principles of Operation and Performance
1420 - 1430	Recap
1430	Lunch & End of Day One

Dav 2

3-Phase AC Induction Motors
Basic Construction • Principles of Operation • The Equivalent Circuit •
Electrical and Mechanical Performance
Break
3-Phase AC Induction Motors (cont'd)
Motor Acceleration • AC Induction Generator Performance • Efficiency of
Electric Motors
3-Phase AC Induction Motors (cont'd)
Rating of AC Induction Motors • Electric Motor Duty Cycles • Cooling and
Ventilation of Electric Motors (IC) • Degree of Protection of Motor Enclosures (IP)
Break
3-Phase AC Induction Motors (cont'd)
Construction and Mounting of AC induction Motors • Anti-Condensation Heaters
Methods of Starting AC Induction Motors
Recap
Lunch & End of Day Two

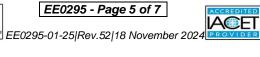






















Day 3

<u> / </u>	
0730 - 0930	Motor Speed Control
	The Need for Variable Speed Drives • Fundamental Principles • Torque-Speed
	Curves for Variable Speed Drives • Types of Variable Speed Drives
0930 - 0945	Break
0945 – 1100	Motor Speed Control (cont'd)
	Mechanical Variable Speed Drive Methods • Hydraulic Variable Speed Drive
	Methods • Electromagnetic or 'Eddy Current' Coupling • Electrical Variable
	Speed Drive Methods
1100 - 1230	Power Electronic Converters
	Power Diodes • Power Thyristors • Commutation • Power Electronic Rectifiers
	(AC/DC Converters)
1230 - 1245	Break
1245 – 1420	Power Electronic Converters (cont'd)
	Gate Commutated Inverters (DC/AC Converters) • Gate Controlled Power
	Electronic Devices • Other Power Converter Circuit Components
1420 - 1430	Recap
1430	Lunch & End of Day Three

Day 4

Day 7	
	Protection of AC Converters & Motors
0730 - 0930	AC Frequency Converter Protection Circuits • Operator Information and Fault
	Diagnostics • Electric Motor Protection
0930 - 0945	Break
	Protection of AC Converters & Motors (cont'd)
0945 - 1100	Thermal Overload Protection - Current Sensors • Thermal Overload Protection -
	Direct Temperature Sensing
	Control Systems for AC Variable Frequency Drives (VFD)
1100 - 1230	The Overall Control System • Power Supply to the Control System • The DC Bus
	Charging Control System • The PWM Rectifier for AC Converters
1230 - 1245	Break
	Control Systems for AC Variable Frequency Drives (VFD) (cont'd)
1245 - 1420	Variable Speed Drive Control Loops • Vector Control for AC Drives • Current
	Feedback in AC Variable Speed Drives • Speed Feedback from the Motor
1420 - 1430	Recap
1430	Lunch & End of Day Four

Day 5

Day 0	
0730 - 0930	Selection of AC Converters The Basic Selection Procedure • The Load ability of Converter Fed Squirrel Cage Motors • Operation in the Constant Power Region • The Nature of the Machine Load
0930 - 0945	Break
0945 – 1100	Selection of AC Converters (cont'd) The Requirements for Starting • The Requirements for Stopping • Control of Speed, Torque and Accuracy • Selecting the Correct Size of Motor and Converter
1100 - 1230	Installation & Commissioning of AC Variable Frequency Drives (VFD) General Installation and Environmental Requirements • Power Supply Connections and Earthing Requirements • Start/Stop Control of AC Drives



















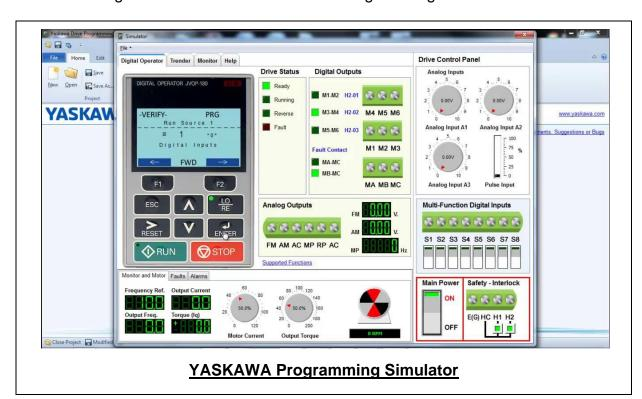




1230 - 1245	Break
1245 – 1345	Installation & Commissioning of AC Variable Frequency Drives (VFD) (cont'd) Installing AC Converters Into Metal Enclosures • Control Wiring for Variable Speed Drives • Commissioning Variable Speed Drives
1345 -1400	Course Conclusion
1400 – 1415	POST-TEST
1415 – 1430	Presentation of Course Certificates
1430	Lunch & End of Course

Simulators (Hands-on Practical Sessions)

Practical sessions will be organized during the course for delegates to practice the theory learnt. Delegates will be provided with an opportunity to carryout various exercises using our state-of-the-art "Yaskawa Programming Simulator".



Course Coordinator

Mari Nakintu, Tel: +971 2 30 91 714, Email: mari1@haward.org



















