

<u>COURSE OVERVIEW PE0020</u> <u>Process Equipment Design, Sizing,</u> <u>Selection, Applications & Troubleshooting</u>

Course Title

Process Equipment Design, Sizing, Selection, Applications & Troubleshooting

Course Date/Venue

Session 1: May 25-29, 2025/AI Khobar Meeting Room, Hilton Garden Inn, AI Khobar, KSA

Session 2: November 23-27, 2025/Boardroom 1, Elite Byblos Hotel Al Barsha, Sheikh Zayed Road, Dubai, UAE

> O CEUS (30 PDHS)

AWAT

Course Reference

PE0020

Course Duration/Credits

Five days/3.0 CEUs/30 PDHs

Course Description









This practical and highly-interactive course includes various practical sessions and exercises. Theory learnt will be applied using our state-of-the-art simulators.

This state-of-the-art course is designed to provide a comprehensive understanding of process equipment design concepts and techniques. Process design methods and criteria are presented and discussed to familiarize engineers with practical techniques for selection, sizing and design of process equipment for refineries, petrochemical and related oil and gas processing plants.

During the course period, participants will be trained on short-cut methods, rules-of-thumb and example problems on the course topics, which include process design, categories & constraints; hydrocarbon properties, parameters and definitions; development of process design data & methods; engineering flow diagrams & specifications; sizing, selection & design of major process equipment; mechanical & safety aspects; cost estimating; and process design specification packages.

In addition to basic calculation procedures for design and rating of process equipment, design approaches in revamp of existing plant facilities are also discussed and guidelines provided. Each session will be conducted in a lecture/discussion format designed to provide intensive instruction and guidance.



PE0020 - Page 1 of 9

PE0020-05-25|Rev.585|15 November 2024





Course Objectives

Upon the successful completion of this course, each participant will be able to:

- Apply proper principles, procedures and techniques in the design, sizing, selection, application and troubleshooting of process equipments
- Calculate, evaluate and compile basic process data essential for design of process equipment and plant
- Perform evaluations of existing equipment designs and revamp methods
- Prepare comprehensive process design specification document package
- Prepare scoping cost estimates and conduct evaluations of equipment and contractors' design proposals
- Maintain and troubleshoot process equipment and solve their related problems

Exclusive Smart Training Kit - H-STK®



Participants of this course will receive the exclusive "Haward Smart Training Kit" (**H-STK**[®]). The **H-STK**[®] consists of a comprehensive set of technical content which includes **electronic version** of the course materials conveniently saved in a **Tablet PC**.

Who Should Attend

This course is intended for process engineers engaged in the design of new process equipment and revamp of existing plants and who also in-charge of troubleshooting and maintaining of such equipment. The course is also recommended for mechanical, equipment and project engineers who wish to learn basic principles of process design and process equipment and who are willing to troubleshoot and maintain such equipment.

Training Methodology

All our Courses are including **Hands-on Practical Sessions** using equipment, Stateof-the-Art Simulators, Drawings, Case Studies, Videos and Exercises. The courses include the following training methodologies as a percentage of the total tuition hours:-

- 30% Lectures
- 20% Practical Workshops & Work Presentations
- 30% Hands-on Practical Exercises & Case Studies
- 20% Simulators (Hardware & Software) & Videos

In an unlikely event, the course instructor may modify the above training methodology before or during the course for technical reasons.

Course Fee

US\$ 5,500 per Delegate + **VAT**. This rate includes H-STK[®] (Haward Smart Training Kit), buffet lunch, coffee/tea on arrival, morning & afternoon of each day.



PE0020 - Page 2 of 9 PE0020-05-25|Rev.585|15 November 2024

IA



Course Certificate(s)

Internationally recognized certificates will be issued to all participants of the course who completed a minimum of 80% of the total tuition hours.

Certificate Accreditations

Certificates are accredited by the following international accreditation organizations:-

The International Accreditors for Continuing Education and Training (IACET - USA)

Haward Technology is an Authorized Training Provider by the International Accreditors for Continuing Education and Training (IACET), 2201 Cooperative Way, Suite 600, Herndon, VA 20171, USA. In obtaining this authority, Haward Technology has demonstrated that it complies with the ANSI/IACET 2018-1 Standard which is widely recognized as the standard of good practice internationally. As a result of our Authorized Provider membership status, Haward Technology is authorized to offer IACET CEUs for its programs that gualify under the ANSI/IACET 2018-1 Standard.

Haward Technology's courses meet the professional certification and continuing education requirements for participants seeking Continuing Education Units (CEUs) in accordance with the rules & regulations of the International Accreditors for Continuing Education & Training (IACET). IACET is an international authority that evaluates programs according to strict, research-based criteria and guidelines. The CEU is an internationally accepted uniform unit of measurement in gualified courses of continuing education.

Haward Technology Middle East will award **3.0 CEUs** (Continuing Education Units) or 30 PDHs (Professional Development Hours) for participants who completed the total tuition hours of this program. One CEU is equivalent to ten Professional Development Hours (PDHs) or ten contact hours of the participation in and completion of Haward Technology programs. A permanent record of a participant's involvement and awarding of CEU will be maintained by Haward Technology. Haward Technology will provide a copy of the participant's CEU and PDH Transcript of Records upon request.



British Accreditation Council (BAC)

Haward Technology is accredited by the British Accreditation Council for Independent Further and Higher Education as an International Centre. BAC is the British accrediting body responsible for setting standards within independent further and higher education sector in the UK and overseas. As a BAC-accredited international centre, Haward Technology meets all of the international higher education criteria and standards set by BAC.

Accommodation

Accommodation is not included in the course fees. However, any accommodation required can be arranged at the time of booking.



PE0020 - Page 3 of 9 PE0020-05-25|Rev.585|15 November 2024

IA



Course Instructor(s)

This course will be conducted by the following instructor(s). However, we have the right to change the course instructor(s) prior to the course date and inform participants accordingly:



Mr. Mike Poulos, MSc, BSc, is a Senior Process Engineer with over 35 years of industrial experience within the Utilities, Refinery, Petrochemical and Oil & Gas industries. His expertise lies extensively in the areas of **Process Equipment Design & Troubleshooting**, Petroleum Processing, Process Design Specifications, Process Calculation Methods, Equipment Sizing & Selection, Piping, Pumps, Compressors, Heat Exchangers, Air Coolers, Direct-Fired Fractionator Columns. Process Vessels. Heaters. Reactors.

Equipment, Estimation, Ancillarv Mechanical Safetv Aspects. Cost & Commissioning & Start-Up, Production & Cost Reduction, Reactor Building Ventilation System, PVC Initiators Storage Bunkers, PVC Modernization & Expansion, **PVC** Reactor, **PVC** Plant Reactors Pre-Heating, **PVC** Plant Start-Up & Commissioning, PVC Plant Shutdown, PVC Driers Automation, VCM Recovery, VCM Sphere Flooding System, VCM Storage Tanks, Steam Tripping Facilities, Solvents Plant Automation Commissioning & Start-Up and Inferential Properties System. Further, he is also wellversed in Advanced Process Control Technology, Designing Process Plant Fail-Safe Systems, Quantitative Risk Assessment, On-Line Statistical Process Control, Principles and Techniques of Contemporary Management, Rosemount RS3, Polymer Additives, Polymer Reaction Engineering, Polymer Rheology and Processing, GRID Management and Batch Process Engineering.

During his career life, Mr. Poulos held significant positions as the Chemical Plants Technology Engineer, PVC Plant Production Engineer, PVC Plant Shutdown Coordinator, PVC Plant/CC Solvents Plants Acting Section Head and Chemical **Distribution Section Head** from Hellenic Petroleum, wherein he was responsible for the development of integrated system.

Mr. Poulos has Master's and Bachelor's degrees in Chemical Engineering from the University of Massachusetts and Thessaloniki Polytechnic respectively. Further, he is a Certified Instructor/Trainer, a and a member of the Greek Society of Chemical Engineers and Greek Society of Engineers.

Course Program

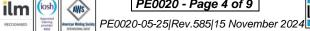
The following program is planned for this course. However, the course instructor(s) may modify this program before or during the course for technical reasons with no prior notice to participants. Nevertheless, the course objectives will always be met:

Day 1	
0730 – 0800	Registration & Coffee
0800 - 0815	Welcome & Introduction
0815 - 0830	PRE-TEST
0830 - 0930	Introduction
	Nature of Design • Design Constraints • Design Categories
0930 - 0945	Break

PE0020 - Page 4 of 9

IACET







0945 - 1130	Petroleum Properties & Definitions
	Composition of Petroleum • Petroleum Processing: An Overview •
	Hydrocarbon Properties: (Pure Hydrocarbons, Defined Mixtures, Undefined
	<i>Mixtures)</i> • <i>Characterization Parameters & Definitions</i>
1130 - 1230	Development of Process Data
	Process Design Tasks & Sequence • Process Calculations Methods: (Empirical
	Procedure, Rigorous Procedure)
1230 - 1245	Break
1245 – 1420	Development of Process Data (cont'd)
	Process Design Simulation Techniques: (Commercial Packages, Equipment
	Software, Process Data Packages) • Data Compilation and Presentation:
	(Process Flow Diagram, Equipment Data Sheets, Accuracy and Significance)
1420 - 1430	Recap
1430	Lunch & End of Day One

Dav 2

Day Z	
0730 – 0930	Equipment Sizing, Selection & Design
	Process Equipment Categories • Required vs. Calculated Data
0930 - 0945	Break
0945 - 1045	Piping
	Fluid Flow Equations • Pressure Loss Categories • Pipe Properties • Sizing
	Criteria • Two-Phase Flow • Sizing Methods • Maintenance &
	Troubleshooting
	Pumps
1045 1000	<i>Categories & Types • Performance Characteristics • Key Design Parameters</i>
1045 – 1230	• Calculation Method/Typical Format and Examples • Pump Selection
	Guidelines • Maintenance & Troubleshooting
1230 - 1245	Break
1245 - 1420	Compressors
	Categories and Types • Compression Process • Characteristics &
	Terminologies • Key Design Parameters • Compressor Control Methods •
	Calculation Method/Typical Format & Examples • Selection Guidelines •
	Maintenance & Troubleshooting
1420 - 1430	Recap
1430	Lunch & End of Day Two

Day 3

0730 - 0930	<i>Heat Exchangers</i> <i>Types</i> • <i>Shell-and-Tube Construction</i> – <i>TEMA</i> • <i>Heat Transfer Relation</i> • <i>Key Design Considerations, Fouling Factors, Process Applications</i>
0930 - 0945	Break
0945 - 1045	<i>Heat Exchangers (cont'd)</i> <i>Reboilers</i> • <i>Calculation Methods</i> – <i>Short-cut with Example</i> • <i>Rating Existing</i> <i>Exchangers with Example</i> • <i>Selection Guidelines</i> • <i>Maintenance &</i> <i>Troubleshooting</i>
1045 - 1230	<i>Air Coolers</i> <i>Types – Forced and Induced Air • Key Design Considerations • Air vs Water</i> <i>Cooling • Calculation Procedure – Approximate Method • Maintenance &</i> <i>Troubleshooting</i>
AC 💓 🎬	Image: Non-Windows PE0020 - Page 5 of 9 Non-Windows PE0020-05-25/Rev.585/15 November 2024





1230 - 1245	Break
	Direct-Fired Heaters
1245 – 1330	Types – Size and Configuration • Design Considerations – Process &
	Combustion Control Systems Maintenance
	Process Vessels
1330 – 1420	<i>Types & Functions, Design Considerations</i> • <i>Calculation Method & Examples</i> •
	Maintenance & Troubleshooting
1420 - 1430	Recap
1430	Lunch & End of Day Three

Day 4

Day 4	
	Fractionator Columns
0730 - 0930	Fractionator Types: Simple * Complex Columns • Design Methods -
	Process/Hardware • Process Design Procedure/Examples: Simple Column-
	Stabilizer; Complex Column-Crude Column
0930 - 0945	Break
	Fractionator Columns (cont'd)
0945 - 1045	Internals: Trays, Packing/Grids, etc • Hydraulic Criteria • Performance
0545 - 1045	Comparison • Process Specification Data Sheets • Maintenance &
	Troubleshooting
	Reactors
1045 – 1130	Fixed-Bed Reactors Types • Design Considerations • Sizing Methods – Press
	Drop Calc Internals Maintenance & Troubleshooting
1130 - 1230	Control Valves
	Types • Design Considerations • Valve Sizing • Valve Selection •
	Actuator Types • Actuator Selection • Calculation Methods & Examples
1230 – 1245	Break
	Ancillary Equipment
1245 – 1420	Steam Jet Ejectors • Pressure Relief Devices • Maintenance &
	Troubleshooting
1420 – 1430	Recap
1430	Lunch & End of Day Four

Day 5

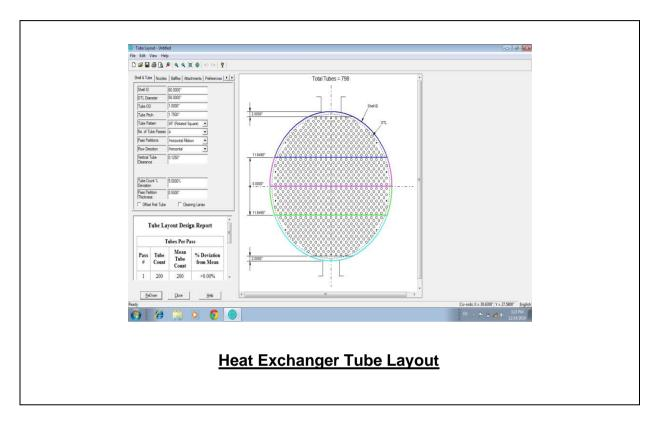
	Mechanical & Safety Aspects
0730 – 0930	Codes, Standards and Specifications • Materials of Construction – Overview •
	Safety in Design – Equipment Spacing
0930 - 0945	Break
	Cost Estimating
0945 - 1045	Cost Estimating Methods • Estimate Types and Accuracy • Equipment
	<i>Installation Factors</i> • <i>Contingency Allowances</i> • <i>Cost Escalation</i>
	Process Design Specifications
1045 – 1230	Purpose of Specification Package • Types of Specification Packages •
	Specification Package Contents
1230 – 1245	Break
1245 - 1330	Process Design Specifications (cont'd)
	Process Design in Project Cycle • Cost of Process Design
1330 – 1345	Q&A Discussion
1345 – 1400	Course Conclusion
1400 – 1415	POST-TEST
1415 – 1430	Presentation of Course Certificates
1430	Lunch & End of Course
C 🚮 🎇	ilm 🚳 🐟 PE0020 - Page 6 of 9





Simulator (Hands-on Practical Sessions)

Practical sessions will be organized during the course for delegates to practice the theory learnt. Delegates will be provided with an opportunity to carryout various exercises using our state-of-the-art simulators "Heat Exchanger Tube Layout", "Centrifugal Pumps and Troubleshooting Guide 3.0", "SIM 3300 Centrifugal Compressor", "CBT on Compressors", "Valve Sizing Simulator", "Valve Simulator 3.0", "Valvestar 7.2 Simulator", "PRV2SIZE Simulator" and "ASPEN HYSYS" simulator.

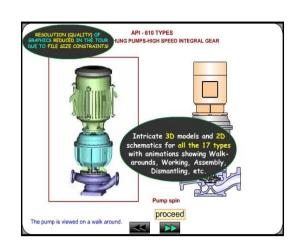




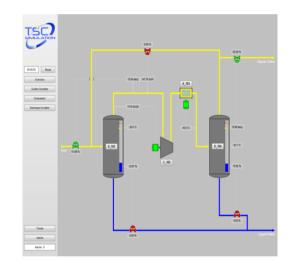
PE0020 - Page 7 of 9

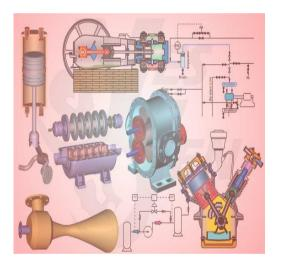






Centrifugal Pumps and Troubleshooting Guide 3.0





SIM 3300 Centrifugal Compressor Simulator

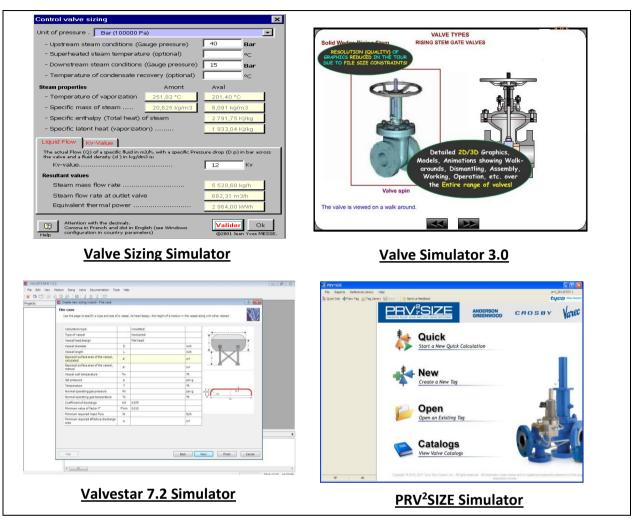
CBT on Compressors

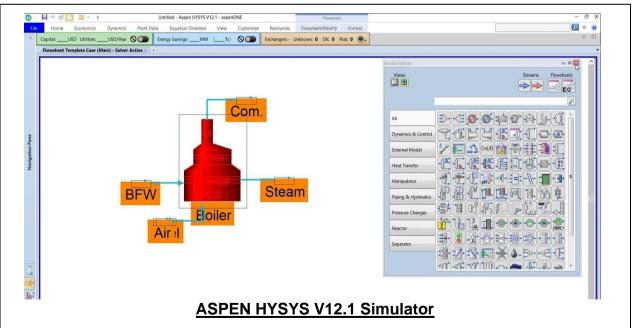


PE0020 - Page 8 of 9









Course Coordinator

Mari Nakintu, Tel: +971 2 30 91 714, Email: mari1@haward.org



PE0020 - Page 9 of 9

IACET 🔛 🔞 PE0020-05-25|Rev.585|15 November 2024

UKAS

FOA