

COURSE OVERVIEW PE0102 Certified Process Plant Operator Program

O CEUS

BO PDHS)

Course Title

Certified Process Plant Operator Program

Course Reference

PE0102

Course Duration/Credits

Five days/3.0 CEUs/30 PDHs

Course Date/Venue			
Session(s)	Date	Venue	
1	July 13-17, 2025	Meeting Plus 9, City Centre Rotana, Doha, Qatar	
2	September 07-11, 2025	Safir Meeting Room, Divan Istanbul, Turkey	
3	October 19-23, 2025	TBA Meeting Room, Four Seasons Hotels Cairo at Nile Plaza, Cairo, Egypt	
4	November 16-20, 2025	Boardroom 1, Elite Byblos Hotel Al Barsha, Sheikh Zayed Road, Dubai, UAE	
5	January 04-08, 2026	Boardroom 1, Elite Byblos Hotel Al Barsha, Sheikh Zayed Road, Dubai, UAE	
6	February 02-06, 2026	Hampstead Meeting Room, London Marriott Hotel Regents Park, London, United Kingdom	

Course Description







This practical and highly-interactive course includes various practical sessions and exercises. Theory learnt will be applied using our state-of-the-art simulators.

The abnormal process situations cost the processing industry billions of dollars a year. 40% of this lost is directly attributable to human errors, with the failure to properly troubleshoot the condition being the leading contributor. The operations team is the first line of defense against process upsets and equipment problems. Failure to identify and resolve these situations quickly can lead to lost production, off-spec product, equipment loss, and even catastrophic accidents. Therefore, the ability to troubleshoot process operations is one of the most valuable skills operations personnel can possess. However, in order to troubleshoot the process or equipment, you have to understand the theory laying behind such process and equipment. This is what this course all about.

The course is designed to provide participants with the application. operation. maintenance proper and troubleshooting of the various types of process equipment such as compressors, pumps, motors, turbines, turboexpanders, gears, heat exchangers, piping systems, distillation columns, reboilers, pressure vessels and valves.



PE0102 - Page 1 of 14





The course will feature a unique blend of practical application experience and basic analysis methods. Its aim is to convey a thorough understanding of equipment operating principles and troubleshooting techniques.

The course covers the various process control and instrumentation methods such as pressure measurement, level measurement, temperature measurement, flow measurement, basic principles of control systems, P&ID, wiring schematics & diagrams, control valves and process considerations. It will equip participants with the basic tools and techniques for troubleshooting real-world problems. The use of the troubleshooting methodology defined in this course can greatly improve the ability of the operations team to troubleshoot effectively. With an improved understanding of troubleshooting principles, you will be better equipped to react to process upsets in order to prevent downtime and/or accidents.

The course includes a comprehensive e-book entitled "Operator's Guide to Rotating Equipment: An Introduction to Rotating Equipment Construction, Operating Principles, Troubleshooting and Best Practices", published by AuthorHouse, which will be given to the participants to help them appreciate the principles presented in the course.

Course Objectives

Upon the successful completion of this course, each participant will be able to: -

- Get certified as a "Certified Process Plant Operator"
- Apply a comprehensive knowledge and skills in process operations, process control and troubleshooting techniques
- Operate, maintain and troubleshoot process equipment such as centrifugal pumps, positive displacement & vacuum pumps, centrifugal compressors, displacement compressors, steam turbine & expanders, gas turbines & engines, fan & blowers, etc.
- Identify and differentiate various types of electric motors, gears & transmission equipment, heat exchangers, distillation columns, reboilers, condensers and explain how trays work
- Discuss the piping layout and components including the piping arrangements, specifications, fittings, etc.
- Distinguish the various measurement in process control such as pressure measurement, level measurement, temperature measurement and flow measurement and differentiate their corresponding principles
- Recognize the principles of control valves including its body types, cavitation, valve coefficient and characteristics and list the main types of actuators and accessories
- Apply systematic techniques in troubleshooting process operations and carryout successful troubleshooting activities
- Analyze the mental problem-solving process and demonstrate the use of the troubleshooter's worksheet
- Practice the rules-of-thumb techniques for troubleshooting of process equipment



PE0102 - Page 2 of 14





Exclusive Smart Training Kit - H-STK[®]



Participants of this course will receive the exclusive "Haward Smart Training Kit" (H-STK[®]). The H-STK[®] consists of a comprehensive set of technical content which includes electronic version of the course materials conveniently saved in a Tablet PC.

Who Should Attend

This course provides a wide understanding and deeper appreciation of process plant operations and control for technical and operational staff.

Training Methodology

All our Courses are including Hands-on Practical Sessions using equipment, Stateof-the-Art Simulators, Drawings, Case Studies, Videos and Exercises. The courses include the following training methodologies as a percentage of the total tuition hours:-

30% Lectures 20% Practical Workshops & Work Presentations 30% Hands-on Practical Exercises & Case Studies 20% Simulators (Hardware & Software) & Videos

In an unlikely event, the course instructor may modify the above training methodology before or during the course for technical reasons.

Course Fee

Doha	US\$ 6,000 per Delegate. This rate includes H-STK [®] (Haward Smart Training Kit), buffet lunch, coffee/tea on arrival, morning & afternoon of each day.
Istanbul	US\$ 6,000 per Delegate + VAT . This rate includes H-STK [®] (Haward Smart Training Kit), buffet lunch, coffee/tea on arrival, morning & afternoon of each day.
Cairo	US\$ 5,500 per Delegate + VAT . This rate includes H-STK [®] (Haward Smart Training Kit), buffet lunch, coffee/tea on arrival, morning & afternoon of each day.
Dubai	US\$ 5,500 per Delegate + VAT . This rate includes H-STK [®] (Haward Smart Training Kit), buffet lunch, coffee/tea on arrival, morning & afternoon of each day.
Dubai	US\$ 5,500 per Delegate + VAT . This rate includes H-STK [®] (Haward Smart Training Kit), buffet lunch, coffee/tea on arrival, morning & afternoon of each day.
London	US\$ 8,800 per Delegate + VAT . This rate includes H-STK [®] (Haward Smart Training Kit), buffet lunch, coffee/tea on arrival, morning & afternoon of each day.

In addition to the Course Manual, participants will receive an e-book "Operator's Guide to Rotating Equipment: An Introduction to Rotating Equipment Construction, Operating Principles, Troubleshooting and Best Practices", published by AuthorHouse.



PE0102 - Page 3 of 14





Course Certificate(s)

(1) Internationally recognized Competency Certificates and Plastic Wallet Cards will be issued to participants who completed a minimum of 80% of the total tuition hours and successfully passed the exam at the end of the course. Successful candidate will be certified as a "Certified Process Plant Operator". Certificates are valid for 5 years.

Sample of Certificates

The following are sample of the certificates that will be awarded to courses participants: -









PE0102 - Page 4 of 14





(2) Official Transcript of Records will be provided to the successful delegates with the equivalent number of ANSI/IACET accredited Continuing Education Units (CEUs) earned during the course.

	CEU Official Trans	cript of Recor	ds	
R Issuance Dat				
ME No.	74851			
rticipant Name:	Waleed AI Habeeb			
Program Ref.	Program Title	Program Date	No. of Contact Hours	CEU's
	Certified Process Plant Operator: Plant	November 10-14, 2023	30	3.0
PE0102	Operations, Control & Troubleshooting		1	3.0
			TRUE COPY	3.0
			TRUE COPY Jaryl Castillo cademic Director	3.0
Harvert Technology (ACET), 2011 Coop- with the ANSIACE Provider membersh Standard.		the International Association for Co ig this approval, Halvard Technology atmitted of good practices internationals ACET CEUs for programs that quality actimuting education requirements for ternational Association for Continuing	Jaryl Castillo cademic Director miture Education and he denomizated that is As a result of ther A ander the ANSISTACE participants assessing Co Education 8 Training C	Training congress frocting f s-2016 r s-2016 settinuing WGET)
Harvert Technology (ACET), 2011 Coop- with the ANSIACE Provider membersh Standard.	's Earned as of TOR Issuance Date 's Earned as of TOR Issuance Date the baen approved as an Accredited Provider by environ Way, Succession, V. 20171, USA, In Objavia T 1-2018 Standard which is vicinity recognised as the o p status, Heward Technology is authorized to other U 's courses meet the professional certification and c Us) in accounting that evaluate program coording to other	the International Association for Co ig this approval, Halvard Technology atmitted of good practices internationals ACET CEUs for programs that quality actimuting education requirements for ternational Association for Continuing	Jaryl Castillo cademic Director miture Education and he denomizated that is As a result of ther A ander the ANSISTACE participants assessing Co Education 8 Training C	Training congress frocting f s-2016 r s-2016 settinuing WGET)





PE0102 - Page 5 of 14 PE0102-07-25|Rev.459|23 January 2025



Certificate Accreditations

Certificates are accredited by the following international accreditation organizations: -



British Accreditation Council (BAC)

Haward Technology is accredited by the **British Accreditation Council** for **Independent Further and Higher Education** as an **International Centre**. BAC is the British accrediting body responsible for setting standards within independent further and higher education sector in the UK and overseas. As a BAC-accredited international centre, Haward Technology meets all of the international higher education criteria and standards set by BAC.

The International Accreditors for Continuing Education and Training (IACET - USA)

Haward Technology is an Authorized Training Provider by the International Accreditors for Continuing Education and Training (IACET), 2201 Cooperative Way, Suite 600, Herndon, VA 20171, USA. In obtaining this authority, Haward Technology has demonstrated that it complies with the **ANSI/IACET 2018-1 Standard** which is widely recognized as the standard of good practice internationally. As a result of our Authorized Provider membership status, Haward Technology is authorized to offer IACET CEUs for its programs that qualify under the **ANSI/IACET 2018-1 Standard**.

Haward Technology's courses meet the professional certification and continuing education requirements for participants seeking **Continuing Education Units** (CEUs) in accordance with the rules & regulations of the International Accreditors for Continuing Education & Training (IACET). IACET is an international authority that evaluates programs according to strict, research-based criteria and guidelines. The CEU is an internationally accepted uniform unit of measurement in qualified courses of continuing education.

Haward Technology Middle East will award **3.0 CEUs** (Continuing Education Units) or **30 PDHs** (Professional Development Hours) for participants who completed the total tuition hours of this program. One CEU is equivalent to ten Professional Development Hours (PDHs) or ten contact hours of the participation in and completion of Haward Technology programs. A permanent record of a participant's involvement and awarding of CEU will be maintained by Haward Technology. Haward Technology will provide a copy of the participant's CEU and PDH Transcript of Records upon request.

Accommodation

Accommodation is not included in the course fees. However, any accommodation required can be arranged at the time of booking.



PE0102 - Page 6 of 14





Course Instructor(s)

This course will be conducted by the following instructor(s). However, we have the right to change the course instructor(s) prior to the course date and inform participants accordingly:



Mr. Jamal Khaled is a Senior Process & Petroleum Engineer with over 25 years of practical experience within the Oil & Gas, industry. His experience covers Operation of Upstream & Midstream Process Facilities, Operation of Process Equipment (Fired Heaters, Heat Exchangers, Air Coolers, Piping, Pumps, Compressors and Process Control & Troubles hooting), Heat Exchanger Design, Operation & Maintenance, Surface Production Operations, Advanced Oil Wells, Separation & Oil Treatment, Treatment of Oily Produced Water, Gas Dehydration &

Sweetening, Compressors & Utilities System, Flare & Disposal Systems Operation & Troubleshooting, Heat Exchangers, Fired Heaters, Process Plant Startup, Commissioning & Troubleshooting, Oil Movement Storage & Troubleshooting, Gas Compression & Foundation, Gas Compression Train Operations & Maintenance, Gas **Dehydration** (TEG) Principles, Operations & Maintenance, Gas Dehydration (Mole Sieve) Operations & Maintenance, Acid Gas Removal (AGRU) Operations & Maintenance, Gas Fractionation & Separation Operations Principles & Practices, Gas Processing Chemical Treatment Principles, Advanced Distillation Operation, Control, Design & Troubleshooting, Troubleshooting Process Operation & Problem Solving, Process Plant Troubleshooting & Engineering Problem Solving, Process Equipment Operation, Process Plant Operation, Process Plant Optimization, Oil & Gas Field Operation, Oil Movement, Storage & Petroleum Refinery Process, Process Reactor Troubleshooting, Operation & Troubleshooting, LNG & LPG Plants Gas Processing, Refinery Process Operations Technology, **Distillation Column** Design & Operation, **Gasoline & Diesel Fuel** Technology, Gas Sweetening & Sulfur Recovery, Gas Dehydration Units, Gas Sweetening Units, Fractionation Towers, Gas Compressors, Sulphur Recovery (SRU) & Utilities, Steam & Heat Recovery Systems, Flare & Pressure Relief Systems, NGL Recovery & Fractionation and Refrigerant & NGL Extraction. Further, he is also well-versed in Oil & Gas Producing Wells, Well Head Design & Selection H2S, Sour Gas Compatible Material Electrical Submersible Pumping (ESP) Operations, X-Mas Tree. Design Troubleshooting, Sucker Rod Pumping System Application, Operation, Troubleshooting & Maintenance, Well Integrity Management System, X-Mass Tree & Wellhead Operation & Testing, Artificial Lift Systems, Selection & Operation, Artificial Lift Surface Equipment, Advanced Stuck Pipe Prevention & Fishing Operation, Well Completion Design & Operations, Casing, Cementing & Fluid, Pipeline & Pigging Operations, HP/IP/LP Separation, Industrial Water Treatment System & Operations, H2S, Confined Space Entry, Permit To Work (PTW) and Authorized Gas Tester. He is currently the On Job Instructor/Trainer of Majnoon Oil Field.

During his career life, Mr. Jamal has gained his practical and field experience through his various significant positions and dedication as the Oil & Gas Operation Instructor, OJT Operation Trainer, Operation & HSE Instructor, Operation & Competency Assessor/Internal Verifier, Operation Engineer, Operation Supervisor, Operation Section Head, Production Supervisor, Senior Operator and Senior Instructor/Trainer from various international companies such as the AlFurat Petroleum Company (AFPC). ADCO, Basrah Gas Company-Iraq, North Rumaila NGL Plant, Anton Oilfield Services and Majnoon Oil Field-Iraq, just to name a few.

Mr. Jamal has a Bachelor's degree in Petroleum Engineering. Further, he is a Certified Training of Trainer (ToT), an Authorized H2S Trainer, a Certified OPITO Competency Assessor, an Authorized Assessor/Verifier in Oil & Gas Operation, a Certified Instructor/Trainer and has further delivered numerous trainings, courses, seminars, conferences and workshops internationally.



PE0102 - Page 7 of 14





Course Program

The following program is planned for this course. However, the course instructor(s) may modify this program before or during the course for technical reasons with no prior notice to participants. Nevertheless, the course objectives will always be met:

Day 1	
0730 – 0800	Registration & Coffee
0800 - 0815	Welcome & Introduction
0815 - 0830	PRE-TEST
0830 - 0915	<i>Introduction to Process Plant</i> <i>Process Overview</i> • <i>Plant Types</i> • <i>Plant Layout</i> • <i>Process Equipment</i> • <i>Piping</i> <i>System</i> • <i>Control & Instrumentation</i> • <i>Safety</i>
0915 – 1000	<i>Centrifugal Pumps</i> Configurations & Styles • Application Ranges and Constraints • Construction Features & Options • Pump Auxiliaries • Wear Components • Canned Motor & Magnetic Drive Pumps • High Speed/Low Flow Pumps • Servicing & Condition Monitoring • Operation • Control • Troubleshooting
1000 - 1015	Break
1015 – 1100	Positive Displacement & Vacuum PumpsReciprocating Steam & Power Pumps • Diaphragm Pumps • Plunger Pumps •Gear Screw & Progressive Cavity Pumps • Peristaltic Pumps • Conventional &Special Vacuum Pumps • Liquid Jet & Liquid Ring Pumps • Combination &Staged Vacuum Pumps • Operation • Control • Troubleshooting
1100 – 1215	Centrifugal Compressors Types, Styles & Configurations of Centrifugal & Axial Compressors • Construction Features • Mode of Operation • Compressor Auxiliaries and Support Systems • Condition Monitoring • Application Criteria • Performance Capabilities & Limitations • Operation • Control • Troubleshooting
1215 - 1230	Break
1230 - 1330	Displacement Compressors Classification • Reciprocating Compressors vs. Rotary Screw Compressors • Application Ranges & Limitations • Compression Processes • Construction Features & Components • Capacity Control • Operation • Troubleshooting
1330 - 1420	Steam Turbines & ExpandersImpulse Turbines • Reaction Turbines • Application Ranges • TurbineConfigurations • Applications Constraints • Maintenance • Turbo-expanderConstruction Features • Applications • Operation • Control • Troubleshooting
1420 - 1430	Recap Using this Course Overview, the Instructor(s) will Brief Participants about the Topics that were Discussed Today and Advise Them of the Topics to be Discussed Tomorrow
1430	Lunch & End of Day One

Dav 2

Duy L		
0730 – 0900	<i>Gas Turbines & Engines</i> Simple Cycle • Heat Recovery Cycles • Type Selection • Maintenance • Two- & Four-Cycle Gas Engines • Gas Engine Compressor Auxiliary Systems • Operation • Control • Troubleshooting	
0900 - 1000	Fans and BlowersTypes & Configurations • Performance & System Effects • PerformanceCorrection • Capacity Control Options • Operation • Troubleshooting	



PE0102 - Page 8 of 14





1000 - 1015	Break
1015 - 1100	<i>Electric Motors</i> <i>Design</i> • <i>Controls</i> • <i>Wiring Systems</i> • <i>Standard Motors</i> • <i>Special Designs</i> • <i>Major Components</i> • <i>The Motor as Part of a System</i> • <i>Adjustable Frequency Motors</i> • <i>Operation</i> • <i>Control</i> • <i>Troubleshooting</i>
1100 – 1215	<i>Gears & Transmission Equipment</i> <i>Types of Gears</i> • <i>Applications Constraints</i> • <i>Maintenance</i> • <i>Troubleshooting</i>
1215 – 1230	Break
1230 – 1330	Heat ExchangersHeat Exchangers • Shell-&-Tube Exchangers • Double-Pipe Exchangers • Plate-&-Frame Exchangers • Aerial Coolers • Fired Heater • Heat Recovery Units •Heat Exchanger Example Problem • Operation • Control • Troubleshooting
1330 - 1420	Distillation Column Flash Stages • Process Design Basic • Reflux Ratio • Minimum Reflux Ratio • Minimum Number of Plates • Optimum Reflux
1420 - 1430	Recap Using this Course Overview, the Instructor(s) will Brief Participants about the Topics that were Discussed Today & Advise Them of the Topics to be Discussed Tomorrow
1430	Lunch & End of Day Two

Dav 3

Day 3	
0730 - 0900	<i>How Trays Work</i> Down Common Backup & Flooding • Dumping & Weeping • Optimizing Tower Pressure
0900 - 1000	ReboilersReboilers Function • The Reboiler • Heat-Balance Calculations • Thermosyphon,Gravity Feed, & Forced • Thermosyphon Reboilers • Forced CirculationReboilers • Kettle Reboilers • Don't Forget Fouling
1000 - 1015	Break
1015 - 1100	Condensers Flooded Condenser Control • Subcooling, Vapor Binding, & Condensation • Condensation and Condenser Design • Pressure Control
1100 – 1215	<i>Introduction to Piping Layout</i> <i>P&ID's</i> • <i>Piping Arrangements</i> • <i>Isometrics</i> • <i>B.O.M.'s</i> • <i>Piping Specifications</i>
1215 - 1230	Break
1230 - 1330	Piping Components & Valves Fittings – Butt Weld • Socket Weld • Threaded, Valve Types and Application
1330 - 1420	Process & Utility Piping Design & Layout of Piping Containing Liquid • Vapour • Steam • Condensate • Slurries • Etc.
1420 - 1430	Recap Using this Course Overview, the Instructor(s) will Brief Participants about the Topics that were Discussed Today & Advise Them of the Topics to be Discussed Tomorrow
1430	Lunch & End of Day Three



PE0102 - Page 9 of 14





Day 4

	Valves
0730 - 0900	Valve Theory • Valve Types • Applications • Functions • Operation •
	Maintenance • Troubleshooting
	Process Control
0900 - 1000	Control History • Basic Measurement Concepts • Performance Terms • Basic
	Control Theory
1000 - 1015	Break
	Pressure Measurement
1015 – 1100	Basic Principles • Pressure Transducers-Mechanical • Pressure Transducers-
	<i>Electrical</i> • <i>Installation Considerations</i>
	Level Measurement
	Main Types • Simple Sight Glass • Gauging Rods • Buoyancy Tape Systems •
1100 – 1215	Hydrostatic Pressure • Ultrasonic Measurement • Radar Measurement •
	Vibration Switches • Radiation Measurement • Electrical Measurement •
	Installation Considerations
1215 - 1230	Break
	Temperature Measurement
1230 - 1330	Principles • Thermocouples • Resistance Temperature Detectors (RTD's) •
	Thermistors Non-Contact Types
	Flow Measurement
1330 - 1420	Basic Flow Theory • Differential Pressure Flow Measurement • Oscillatory Flow
1550 1420	Measurement • Magnetic Flowmeters • Ultrasonic Flow Measurement • Mass
	<i>Flow Meters</i> • <i>Installation Considerations</i> • <i>Impact on Overall Loop</i>
1420 - 1430	Recap
	Using this Course Overview, the Instructor(s) will Brief Participants about the
	<i>Topics that were Discussed Today and Advise Them of the Topics to be Discussed</i>
	Tomorrow
1430	Lunch & End of Day Four

Day 5

Duyo	
0730 – 0900	<i>Control Valves–Body Types</i> <i>Principles of Control Valves</i> • <i>What Happens Inside a Control Valve?</i> • <i>Choked</i> <i>Flow</i> • <i>Cavitation</i> • <i>Flashing</i> • <i>Valve Coefficient (Cv)</i> • <i>Control Valve Types</i> • <i>Valve Characteristics</i> • <i>Trim Characteristics</i> • <i>Control Valve Selection</i> • <i>Leakage</i> <i>Rates</i>
0900 - 1000	<i>Control Valves–Actuators & Accessories</i> <i>Main Types of Actuators • Linear Actuators • Rotary Actuators • Actuator</i> <i>Forces • Positioners • Fail Safe Actuators</i>
1000 - 1015	Break
1015 – 1100	P & ID, Wiring Schematics & Diagrams Block Flow Diagrams • Process Flow Diagrams • Mass Balance • Piping & Installation Diagrams • P & ID Symbols • HAZOP • P & ID Standards • Valves • Standardization of Symbols • Schedules • Layout Drawings
1100 - 1215	What is Troubleshooting? Characteristics of a Troubleshooting Problem • Characteristics of the Process Used to Solve Troubleshooting Problems
1215 – 1230	Break



PE0102 - Page 10 of 14

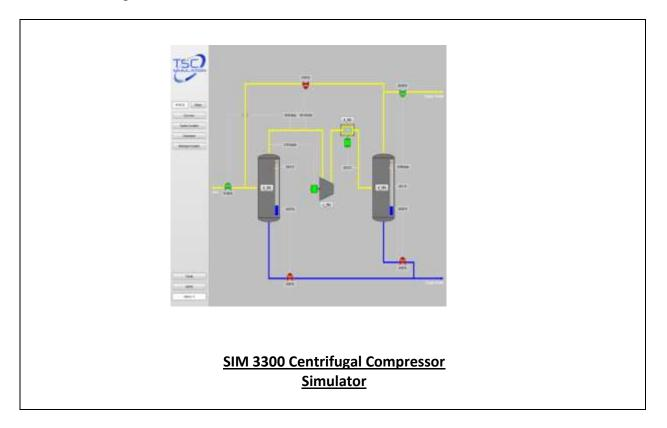




	The Mental Problem-Solving Process
1230 – 1245	Problem Solving • Troubleshooting • Overall Summary of Major Skills & a
	<i>Worksheet</i> • <i>Example Use of the Trouble-shooter's Worksheet</i>
	Rules of Thumb for Troubleshooting
	Overall • Transportation Problems • Energy Exchange • Homogenous
1245 – 1300	Separation • Heterogenous Separations • Reactor Problems • Mixing Problems
	• Size-Decrease Problems • Size Enlargement • Vessels, Bins, Hoppers &
	Storage Tanks • "Systems" Thinking • Health, Fire & Stability
	Course Conclusion
1300 - 1315	Using this Course Overview, the Instructor(s) will Brief Participants about the
	Course Topics that were Covered During the Course
1315 – 1415	COMPETENCY EXAM
1415 – 1430	Presentation of Course Certificates
1430	Lunch & End of Course

Simulator (Hands-on Practical Sessions)

Practical session will be organized during the course for delegates to practice the theory learnt. Delegates will be provided with an opportunity to carryout various exercises using the state-of-the-art simulators.

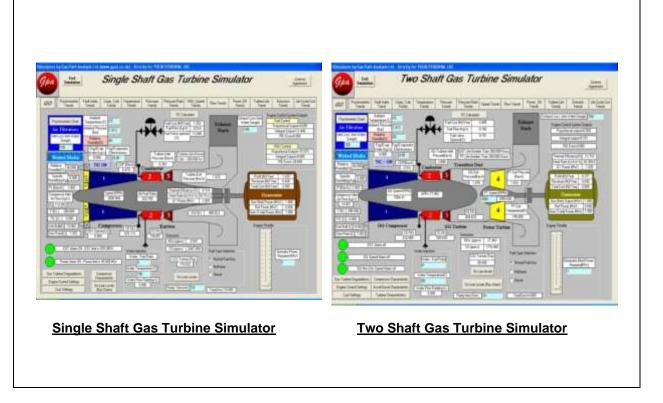


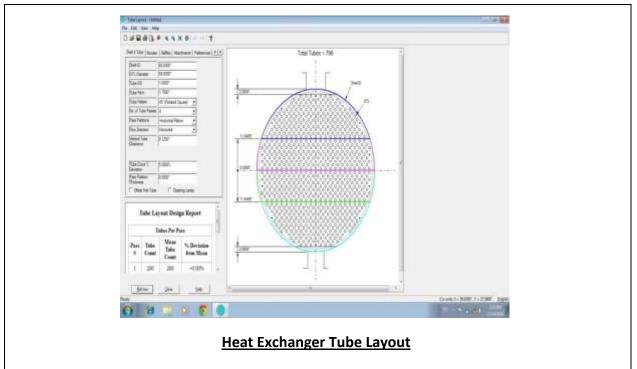


PE0102 - Page 11 of 14







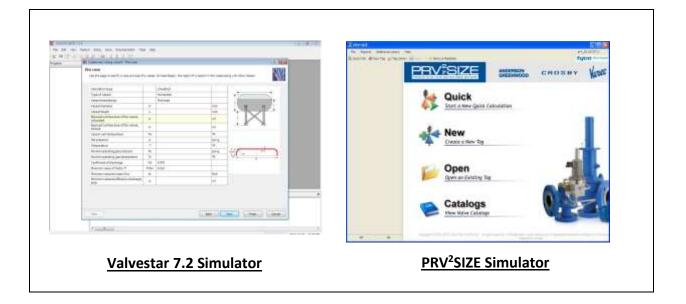




PE0102 - Page 12 of 14








Book(s)

As part of the course kit, the following e-book will be given to all participants:

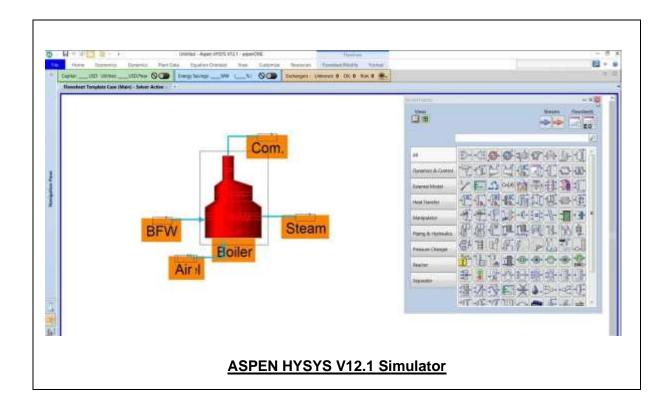




PE0102 - Page 13 of 14







Course Coordinator

Mari Nakintu, Tel: +971 2 30 91 714, Email: mari1@haward.org



PE0102 - Page 14 of 14

