

COURSE OVERVIEW PM0095 PMP Exam Certification Preparation Course

Course Title

PMP Exam Certification Preparation Course

Course Date/Venue

Session 1: January 12-16, 2025/Meeting Plus 8, City Centre Rotana Doha Hotel, Doha, Qatar

Session 2: September 07-11, 2025/Meeting Plus 8, City Centre Rotana Doha Hotel, Doha, Qatar

Course Reference PM0095

Course Duration/Credits

Five days/3.5 CEUs/35 PDHs

Course Description









This practical and highly-interactive course includes various practical sessions and exercises. Theory learnt will be applied using our state-of-theart simulators.

The acceptance of project management as a profession indicates that the application of knowledge, processes, skills, tools, and techniques can have a significant impact on project success. A project is a temporary endeavor undertaken to create a unique product, service, or result. The temporary nature of projects indicates that a project has a definite beginning and end. The end is reached when the project's objectives have been achieved or when the project is terminated because its objectives will not or cannot be met, or when the need for the project is no longer exists.

This course is designed to cover the PMI's project management body of knowledge (PMBOK). It provides guidelines for managing individual projects and defines project management related concepts. It also describes the project management life cycle and its related processes, as well as the project life cycle.



PM0095 - Page 1 of 13



PM0095-01-25|Rev.384|24 October 2024



The course will take you step-to-step through the latest planning and control techniques, particularly those used by the Project Management Software and the Project Management Body of Knowledge (both APM's book and PMI's PMBOK). The course is in line with the PMI knowledge requirements and with the relevant experience will enable the participant to apply to the PMI for acceptance to their examination for the PMI-PMP registration. (Details of the full PMI requirements are available on the PMI web-page, www.pmi.org)

The course is carefully developed to reflect the best practices that also match the training requirements of distinguished professional organizations such as the Project Management Institute (**PMI**) and **FIDIC**. The Professional Development Units/Hours (**PDUs**) or Continuing Education Units (**CEUs**) awarded to our participants are recognized by the Project Management Institute (**PMI**) and by the International Association for Continuing Education & Training (**IACET-USA**).

Course Objectives

Upon successful completion of this course, each participant will be able to:-

- Get prepared for the next PMP exam and have enough knowledge and skills to pass such exam in order to get the PMI certification
- Discuss the foundation of business environment including strategic alignment
- Evaluate and deliver project benefits and value as well as execute project with the urgency required to deliver business value
- Support organizational culture, establish project governance structure and plan and manage compliance
- Collaborate and engage with stakeholders, manage communications and empower team members and stakeholders
- Ensure knowledge transfer for project continuity, engage and support virtual teams and lead a team
- Negotiate project agreements, build shared understanding and define team ground rules
- Determine appropriate project methodology/methods and practices
- Plan the projects and execute project with the urgency required to deliver business value
- Plan and manage the scope, project/phase closure or transition and schedule
- Build a team, plan and manage procurement and budget resources and assess and manage risk
- Plan and manage project compliance and quality of products/deliverables
- Integrate project planning activities, manage project changes and manage project artifacts
- Support team performance, promote team performance through the application of emotional intelligence and ensure team members/stakeholders are adequately trained
- Mentor relevant stakeholders, manage conflict, define team ground rules and implement continuous improvement
- Evaluate project progress, manage project issues and address and remove impediments, obstacles and blockers for the team
- Evaluate and address external business environment changes for impact on scope, manage project changes, negotiate project agreements and ensure knowledge transfer for project continuity



PM0095 - Page 2 of 13

PN

ACET



Exclusive Smart Training Kit - H-STK[®]



Participants of this course will receive the exclusive "Haward Smart Training Kit" (**H-STK**[®]). The **H-STK**[®] consists of a comprehensive set of technical content which includes **electronic version** of the course materials conveniently saved in a **Tablet PC**.

PMI Recognition of Haward Courses

The Project Management Institute (**PMI**) recognizes Haward's Certificates and Continuing Education Units (CEUs).

The recognition and acceptance of our PDUs/CEUs fall under Categories E, F and G of PMI's "Professional Education" section at the PMP Application. Hence, what the delegates simply need to do is to complete this section as part of the PMP Application and submit it to PMI upon the receipt of Haward's certificates and ANSI/IACET's CEUs. PMI will automatically accept the delegates with 35 Contract Honors as a fulfillment of the required Professional Education.

Haward Technology, being the first **Authorized Provider** of the International Association for Continuing Education & Training (**IACET-USA**) in the Middle East, is authorized to award ANSI/IACET **CEUs** that are automatically accepted and recognized by the Project Management Institute (**PMI**).

Who Should Attend

This course provides an overview of all significant aspects and considerations of project management for managers, specialists and engineers who have project management responsibilities but with limited training or experience in this area. The course covers the PMI's PMBOK for those interested to sit for the PMP exam.

Exam Eligibility & Structure

To be eligible for the PMP certification, you must meet certain educational and professional experience requirements.

Educational Background	Project Management Experience
Secondary degree (high school diploma, associate's degree or global equivalent)	Minimum five years/60 months unique non- overlapping professional project management experience
C	DR
Four-year degree (bachelor's degree or global equivalent)	Minimum three years/36 months unique non-overlapping professional project management experience
C	DR
Bachelor's or post graduate degree from GAC accredited program * (bachelor's degree or master's or global equivalent)	Minimum two years/24 months unique non- overlapping professional project management experience



PM0095 - Page 3 of 13

PN

CET



PMI-PMP Certificate(s)

(1) PMI-PMP certificates will be issued to participants who have successfully passed the PMI-PMP examination.

Project Management Institute.
THIS IS TO CERTIFY THAT
Christoffel A Le Roux
HAS BEEN FORMALLY EVALUATED FOR DEMONSTRATED EXPERIENCE, KNOWLEDGE AND PERFORMANCE IN ACHIEVING AN ORGANIZATIONAL OBJECTIVE THROUGH DEFINING AND OVERSEEING PROJECTS AND RESOURCES AND IS HEREBY BESTOWED THE GLOBAL CREDENTIAL
Project Management Professional (PMP)*
IN TESTIMONY WHEREOF, WE HAVE SUBSCRIBED OUR SIGNATURES UNDER THE SEAL OF THE INSTITUTE
Janifer Tharp Chair, Board of Directors
PMP* Number: 1359659 PMP* Original Grant Date: 16 September 2010 PMP* Expiration Date: 16 September 2028

(2) Official Transcript of Records will be provided to the successful delegates with the equivalent number of ANSI/IACET accredited Continuing Education Units (CEUs) earned during the course.

• Haurard Technology CEUS		CEU's	3.5	3.5		Altern and Training and that complex of the Automptes Association of the Automatic Association of the Automatic Instance (AUCEI), its an internationally	ward.org
C		No. of Contact Hours	35		TRUE COPY	Controlling Extraction and Training Controlling Extractions and Training Bi, As a derivertural of their Actionated and and the Actionation and the Actionation and the Actionation and Training Actionation of Extractionatic at Training (Acciding Activation at Training (Acciding Acciding Acciding Activation at Training Acciding Acciding Acciding Activation at Training Acciding Acciding Acciding Acciding Acciding Acciding Acciding Acciding Acciding Acciding Acciding Acciding Acciding Acciding Acciding Acciding Acciding Acci	ACET APA
s * <i>Manund Technology</i> * gy Middle East velopment (HTME-CPD) criint of Recor		Program Date	November 10-14, 2022		Ac	mentional Autocation for mentional Autocation for a good proton Human I estimolog bio for programs that qua- electrical represents 1 al Autocation tor Continue unbased of usia and guide	in sacredited by
 CEUS * Konunt Trohnology * CEUs * Kannel Trohnology * CE Haward Technology Middle East Continuing Professional Development (HTME-CPD) CFII Official Transcript of Records 		Program Title	Project Management Professional (PMI-PMP) PMI Exam Preparation Training	Total No. of CEU's Earned as of TOR Issuance Date		proved as an Amorted Provider Provider by Amorted Provider and submitted and the amorted and submitted and amorted and submitted amorted and submitted and submitted amorted am	Haward Technolog
Manual Technology	TOR Issuance Date: HTME No. Participant Name:	Program Ref.	PM0095	Total No. of CEU's		Henned Technology has been Henned Technology has been eithen ARSINGET 1.2013 Same eithen ARSINGET 1.2013 Same Proveer metherating status, has Stronder, Technology current Hennel of meterational strong ACTT is an international strong ACTT is an interna	80. Bear 2007, Aleu Phales,
4 (Bojouysąt, piom	vu « snao « «	Gojouysə _l	, pionoy, "S	NEO * (Boj	ouysąr pivno	H & SNED & KBojor	uysat promoti »



Certificate Accreditations

Certificates are accredited by the following international accreditation organizations: -

•

Project Management Institute (PMI)

Haward Technology is an Authorized Training Partner of the Project Management Institute (PMI) (USA). We are strictly complying with the quality requirements and standards of PMI. Haward Technology is approved by PMI to issue contact hours and PDUs for those courses following the PMI requirements in addition to all PMI Project Management courses. Our trainers are Authorized by PMI to deliver the PMI Accredited courses and certification programs. As an Authorized Training Partner, Haward Technology has access to the latest and up-to-date PMI materials and resources available in the field of Project Management that will definitely improve the chances of success for participants attending Haward Technology courses.

The PMI Authorized Training Partner seal is a registered mark of **Project Management Institute, Inc.**

 The International Accreditors for Continuing Education and Training (IACET-USA)

Haward Technology is an Authorized Training Provider by the International Accreditors for Continuing Education and Training (IACET), 2201 Cooperative Way, Suite 600, Herndon, VA 20171, USA. In obtaining this authority, Haward Technology has demonstrated that it complies with the **ANSI/IACET 2018-1 Standard** which is widely recognized as the standard of good practice internationally. As a result of our Authorized Provider membership status, Haward Technology is authorized to offer IACET CEUs for its programs that qualify under the **ANSI/IACET 2018-1 Standard**.

Haward Technology's courses meet the professional certification and continuing education requirements for participants seeking **Continuing Education Units** (CEUs) in accordance with the rules & regulations of the International Accreditors for Continuing Education & Training (IACET). IACET is an international authority that evaluates programs according to strict, research-based criteria and guidelines. The CEU is an internationally accepted uniform unit of measurement in qualified courses of continuing education.

Haward Technology Middle East will award **3.5 CEUs** (Continuing Education Units) or **35 PDHs** (Professional Development Hours) for participants who completed the total tuition hours of this program. One CEU is equivalent to ten Professional Development Hours (PDHs) or ten contact hours of the participation in and completion of Haward Technology programs. A permanent record of a participant's involvement and awarding of CEU will be maintained by Haward Technology. Haward Technology will provide a copy of the participant's CEU and PDH Transcript of Records upon request.

•

BAC British Accreditation Council (BAC)

Haward Technology is accredited by the **British Accreditation Council** for **Independent Further and Higher Education** as an **International Centre**. BAC is the British accrediting body responsible for setting standards within independent further and higher education sector in the UK and overseas. As a BAC-accredited international centre, Haward Technology meets all of the international higher education criteria and standards set by BAC.



PM0095 - Page 5 of 13





Course Instructor(s)

This course will be conducted by the following instructor(s). However, we have the right to change the course instructor(s) prior to the course date and inform participants accordingly:



Dr. Chris Le Roux, PhD, MSc, BSc, PMI-PMP, PMI-CAPM is a Senior Project & Management Consultant with over 45 years of teaching, training and industrial experience. His expertise lies extensively in the areas of Project & Contracts Management Skills, Project & Construction Management, Project Planning, Scheduling & Control, Project Management, Project Delivery & Governance Framework, Project Management Practices, Project Management Disciplines, Project Risk Management, Risk Identification Tools & Techniques, Project Life Cycle, Project Stakeholder & Governance, Project Management Processes,

Project Integration Management, Project Management Plan, Project Work Monitoring & Control, Project Scope Management, Project Time Management, Project Cost Management, Project Quality Management, Quality Assurance, Project Human Resource Management, Project Communications Management, Contract Management, Tender Development, Contract Standards & Laws, Dispute Resolution & Risk Identification, Myers-Briggs Type Indicator (MBTI), Organization Development Consultation, Advanced Debriefing of Emotional Trauma, Interpersonal Motivation, Model Based Interviewing, Leadership Orientation Programme, Coaching & Motivation, Creative Thinking & Problem-Solving Techniques, Emotional Intelligence, Presentation Skills, Communication & Interpersonal Skills, Effective Communication & Influencing Skills, Effective Business Writing Skills, Writing Business Documents, Business Writing (Memo & Report Writing), Leadership & Team Building, Psychology of Leadership, Interpersonal Skills & Teamwork, Coaching & Mentoring, Innovation & Creativity, Office Management & Administration Skills, Controlling Your Time & Managing Stress, Crisis Management, Strategic Human Resources Management, Change Management, Negotiation Skills, Strategic Planning, Risk Analysis & Risk Management, Global Diverse & Virtual Teams Operation, Exceeding Customer Expectations, Corporate Governance Best Practice, Business Performance Management & Improvement, Building Environment of Trust & Commitment, Win-Win Negotiation Strategies, Quality Improvement & Resource Optimization, Neuro Linguistic Programming (NLP), Personal Resilience Developing, Effective Role Modelling & Development, Managing Dynamic Work Environments, Organizational Development, Career Management, Situation & Behaviour Analysis, Interpersonal Motivation Skills, Inventory Management and Financial Administration. Further, he is also well-versed in Water Supply System Security, Vulnerability & Terrorism, Integrated Security Systems, Incident Threat Characterization & Analysis, Physical Security Systems, Security Crisis, Security Emergency Plan, Command & Control System, Preventive Actions and Situation Analysis. He was the Psychologist & Project Manager wherein he was responsible in the project management and private psychology practices.

During his career life, Dr. Le Roux has gained his academic and field experience through his various significant positions and dedication as the Director, Medico Legal Assessor Psychologist, Training & Development General Manager, Project Manager, Account Manager, Commercial Sales Manager, Manager, Sales Engineer, Project Specialist, Psychology Practitioner, Senior HR Consultant, Senior Lecturer, Senior Consultant/Trainer, Business Consultant, Assistant Chief Education Specialist, ASI Coordinator, Part-time Lecturer/Trainer, PMP & Scrum Trainer, Assessor & Moderator, Team Leader, Departmental Head, Technical Instructor/Qualifying Technician, Apprentice Electrician: Signals and Part-Time Electrician from various companies and universities such as the South African Railway (SAR), Department of Education & Culture, ESKOM, Logistic Technologies (Pty. Ltd), Human Development: Consulting Psychologies (HDCP) & IFS, Mincon, Eagle Support Africa, Sprout Consulting, UKZN, Grey Campus, Classis Seminars, CBM Training, just to name a few.

Dr. Le Roux has a PhD in Commerce Major in Leadership in Performance & Change, a Master's degree in Human Resource Management, a Bachelor's degree (with Honours) in Industrial Psychology, a National Higher Diploma and a National Technical Diploma in Electrical & Mechanical Engineering. Further, he is a Certified Project Management Professional (PMI-PMP), a Certified Associate in Project Management (PMI-CAPM), a Certified Scrum Master Trainer by the VMEdu, a Certified Instructor/Trainer and a Certified Internal Verifier/Assessor/Trainer by the Institute of Leadership & Management (ILM). Moreover, he is a Registered Industrial Psychologist by the Health Professions Council of South Africa (HPCSA), a Registered Educator by the South African Council for Educators (SACE) and a Registered Facilitator, Assessor & Moderator with Education, Training and Development Practices (ETDP) SETA. He has further delivered numerous trainings, courses, seminars, conferences and workshops globally.



PM0095 - Page 6 of 13

PN



Training Methodology

All our Courses are including **Hands-on Practical Sessions** using equipment, State-ofthe-Art Simulators, Drawings, Case Studies, Videos and Exercises. The courses include the following training methodologies as a percentage of the total tuition hours:-

- 30% Lectures
- 20% Practical Workshops & Work Presentations
- 30% Hands-on Practical Exercises & Case Studies
- 20% Simulators (Hardware & Software) & Videos

In an unlikely event, the course instructor may modify the above training methodology before or during the course for technical reasons.

Training Fee

US\$ 6,000 per Delegate. This rate includes H-STK[®] (Haward Smart Training Kit), buffet lunch, coffee/tea on arrival, morning & afternoon of each day.

<u>Exam Fee</u>

US\$ 875 per Delegate.

Accommodation

Accommodation is not included in the course fees. However, any accommodation required can be arranged at the time of booking.

Course Program

The following program is planned for this course. However, the course instructor(s) may modify this program before or during the course for technical reasons with no prior notice to participants. Nevertheless, the course objectives will always be met:

Day 1

Day	
0730 - 0745	Registration & Coffee
0745 - 0800	Welcome & Introduction
0800 - 0815	PRE-TEST
0815 - 0900	Introduction to Project Management Professional
0900 - 1000	<i>Lesson 1: Business Environment: 1A Foundation</i> Foundational Project Management Concepts • Project Management Principles • The Agile Mindset • Tailoring – Hybrid Approaches, Processes & Practices in Project Management
1000 - 1015	Break
1015 – 1100	<i>Lesson 1: Business Environment: 1B Strategic Alignment</i> Define Strategic Alignment & Business Acumen • Follow Guidelines for Effective Business Decision-Making • Explore Organizational Influences on Projects • Explain How Projects Align with Broader Organizational Strategy & Global Trends
1100 - 1200	<i>Lesson 1: Business Environment: 1C Project Benefits & Value</i> <i>Evaluate & Deliver Project Benefits & Value</i> • <i>Execute Project with the Urgency</i> <i>Required to Deliver Business</i>
1200 - 1230	Lesson 1: Business Environment: 1D Organizational Culture & Change Management Support Organizational Change
1230 - 1330	Lunch

PM0095 - Page 7 of 13



PM0095-01-25|Rev.384|24 October 2024

PN



1330 - 1430	Lesson 1: Business Environment: 1E Project Governance Establish Project Governance Structure
1430 – 1445	Break
1445 - 1530	<i>Lesson 1: Business Environment: 1F Project Compliance</i> <i>Plan & Manage Project Compliance</i>
1530 - 1550	<i>Lesson 2: Start the Project: 2A Identify & Engage Stakeholders</i> <i>Collaborate with Stakeholders</i> • <i>Engage Stakeholders</i> • <i>Manage Communications</i>
1550 - 1600	Recap Using this Course Overview, the Instructor(s) will Brief Participants about the Topics that were Discussed Today and Advise Them of the Topics to be Discussed Tomorrow
1600	End of Day One

Dav 2

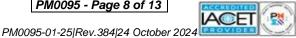
Uses on 2: Start the Project: 2B Team Formation0730 - 0930Empower Team Members & Stakeholders • Ensure Knowledge Transfer for Project Continuity0930 - 0945Break0945 - 1030Lesson 2: Start the Project: 2B Team Formation (cont'd) Engage & Support Virtual Teams1030 - 1130Lesson 2: Start Project: 2C Build Shared Understanding Lead a Team • Negotiate Project Agreements1130 - 1230Build Shared Understanding • Define Team Ground Rules1230 - 1330Lunch1330 - 1415Lesson 2: Start Project: 2D Decide Project Approach/Methodology Determine Appropriate Project 3A Planning Projects1415 - 1500Lesson 3: Plan the Project: 3B Scope Execute Project with the Urgency Required to Deliver Business Value • Plan & Manage Scope • Plan & Manage Project/Phase Closure or Transitions1550 - 1600Recap Using this Course Overview, the Instructor(s) will Brief Participants about the Topics that were Discussed Today and Advise Them of the Topics to be Discussed Tomorrow	Duy L	
Continuity0930 - 0945Break0945 - 1030Lesson 2: Start the Project: 2B Team Formation (cont'd) Engage & Support Virtual Teams1030 - 1130Lesson 2: Start Project: 2C Build Shared Understanding Lead a Team • Negotiate Project Agreements1130 - 1230Lesson 2: Start Project: 2C Build Shared Understanding (cont'd) Build Shared Understanding • Define Team Ground Rules1230 - 1330Lunch1330 - 1415Lesson 2: Start Project: 2D Decide Project Approach/Methodology Determine Appropriate Project Methodology/Methods & Practices1415 - 1500Lesson 3: Plan the Project: 3A Planning Projects Differentiation of Planning for Predictive vs Adaptive Approaches1500 - 1515Break1515 - 1550Lesson 3: Plan the Project: 3B Scope Execute Project with the Urgency Required to Deliver Business Value • Plan & Manage Scope • Plan & Manage Project/Phase Closure or Transitions1550 - 1600Using this Course Overview, the Instructor(s) will Brief Participants about the Topics that were Discussed Today and Advise Them of the Topics to be Discussed		
0930 - 0945Break0945 - 1030Lesson 2: Start the Project: 2B Team Formation (cont'd) Engage & Support Virtual Teams1030 - 1130Lesson 2: Start Project: 2C Build Shared Understanding Lead a Team • Negotiate Project Agreements1130 - 1230Lesson 2: Start Project: 2C Build Shared Understanding (cont'd) Build Shared Understanding • Define Team Ground Rules1230 - 1330Lunch1330 - 1415Lesson 2: Start Project: 2D Decide Project Approach/Methodology Determine Appropriate Project Methodology/Methods & Practices1415 - 1500Lesson 3: Plan the Project: 3A Planning Projects Differentiation of Planning for Predictive vs Adaptive Approaches1500 - 1515Break1515 - 1550Lesson 3: Plan the Project: 3B Scope Execute Project with the Urgency Required to Deliver Business Value • Plan & Manage Scope • Plan & Manage Project/Phase Closure or Transitions1550 - 1600Recap Using this Course Overview, the Instructor(s) will Brief Participants about the Topics that were Discussed Today and Advise Them of the Topics to be Discussed	0730 – 0930	
0945 - 1030Lesson 2: Start the Project: 2B Team Formation (cont'd) Engage & Support Virtual Teams1030 - 1130Lesson 2: Start Project: 2C Build Shared Understanding Lead a Team • Negotiate Project Agreements1130 - 1230Lesson 2: Start Project: 2C Build Shared Understanding (cont'd) Build Shared Understanding • Define Team Ground Rules1230 - 1330Lunch1330 - 1415Lesson 2: Start Project: 2D Decide Project Approach/Methodology Determine Appropriate Project Methodology/Methods & Practices1415 - 1500Lesson 3: Plan the Project: 3A Planning Projects Differentiation of Planning for Predictive vs Adaptive Approaches1500 - 1515Break1515 - 1550Lesson 3: Plan the Project: 3B Scope Execute Project with the Urgency Required to Deliver Business Value • Plan & Manage Scope • Plan & Manage Project/Phase Closure or Transitions1550 - 1600Using this Course Overview, the Instructor(s) will Brief Participants about the Topics that were Discussed Today and Advise Them of the Topics to be Discussed		Continuity
0945 - 1030Engage & Support Virtual Teams1030 - 1130Lesson 2: Start Project: 2C Build Shared Understanding Lead a Team • Negotiate Project Agreements1130 - 1230Lesson 2: Start Project: 2C Build Shared Understanding (cont'd) Build Shared Understanding • Define Team Ground Rules1230 - 1330Lunch1330 - 1415Lesson 2: Start Project: 2D Decide Project Approach/Methodology Determine Appropriate Project Methodology/Methods & Practices1415 - 1500Lesson 3: Plan the Project: 3A Planning Projects Differentiation of Planning for Predictive vs Adaptive Approaches1500 - 1515Break1515 - 1550Lesson 3: Plan the Project: 3B Scope Execute Project with the Urgency Required to Deliver Business Value • Plan & Manage Scope • Plan & Manage Project/Phase Closure or Transitions1550 - 1600Using this Course Overview, the Instructor(s) will Brief Participants about the Topics that were Discussed Today and Advise Them of the Topics to be Discussed	0930 - 0945	Break
Engage & Support Virtual Teams1030 - 1130Lesson 2: Start Project: 2C Build Shared Understanding Lead a Team • Negotiate Project Agreements1130 - 1230Lesson 2: Start Project: 2C Build Shared Understanding (cont'd) Build Shared Understanding • Define Team Ground Rules1230 - 1330Lunch1330 - 1415Lesson 2: Start Project: 2D Decide Project Approach/Methodology Determine Appropriate Project Methodology/Methods & Practices1415 - 1500Lesson 3: Plan the Project: 3A Planning Projects Differentiation of Planning for Predictive vs Adaptive Approaches1500 - 1515Break1515 - 1550Execute Project with the Urgency Required to Deliver Business Value • Plan & Manage Scope • Plan & Manage Project/Phase Closure or Transitions1550 - 1600Using this Course Overview, the Instructor(s) will Brief Participants about the Topics that were Discussed Today and Advise Them of the Topics to be Discussed	0045 1030	Lesson 2: Start the Project: 2B Team Formation (cont'd)
1030 - 1130Lead a TeamNegotiate Project Agreements1130 - 1230Lesson 2: Start Project: 2C Build Shared Understanding (cont'd) Build Shared UnderstandingDefine Team Ground Rules1230 - 1330Lunch1330 - 1415Lesson 2: Start Project: 2D Decide Project Approach/Methodology Determine Appropriate Project Methodology/Methods & Practices1415 - 1500Lesson 3: Plan the Project: 3A Planning Projects Differentiation of Planning for Predictive vs Adaptive Approaches1500 - 1515Break1515 - 1550Lesson 3: Plan the Project: 3B Scope Execute Project with the Urgency Required to Deliver Business Value1550 - 1600Nanage Scope1550 - 1600Using this Course Overview, the Instructor(s) will Brief Participants about the Topics that were Discussed Today and Advise Them of the Topics to be Discussed	0945 - 1050	Engage & Support Virtual Teams
Lead a TeamNegotiate Project Agreements1130 - 1230Lesson 2: Start Project: 2C Build Shared Understanding (cont'd) Build Shared Understanding • Define Team Ground Rules1230 - 1330Lunch1330 - 1415Lesson 2: Start Project: 2D Decide Project Approach/Methodology Determine Appropriate Project Methodology/Methods & Practices1415 - 1500Lesson 3: Plan the Project: 3A Planning Projects Differentiation of Planning for Predictive vs Adaptive Approaches1500 - 1515Break1515 - 1550Lesson 3: Plan the Project: 3B Scope Execute Project with the Urgency Required to Deliver Business Value • Plan & Manage Scope • Plan & Manage Project/Phase Closure or Transitions1550 - 1600Using this Course Overview, the Instructor(s) will Brief Participants about the Topics that were Discussed Today and Advise Them of the Topics to be Discussed	1020 1120	Lesson 2: Start Project: 2C Build Shared Understanding
1130 - 1230Build Shared Understanding • Define Team Ground Rules1230 - 1330Lunch1330 - 1415Lesson 2: Start Project: 2D Decide Project Approach/Methodology Determine Appropriate Project Methodology/Methods & Practices1415 - 1500Lesson 3: Plan the Project: 3A Planning Projects Differentiation of Planning for Predictive vs Adaptive Approaches1500 - 1515Break1515 - 1550Lesson 3: Plan the Project: 3B Scope Execute Project with the Urgency Required to Deliver Business Value • Plan & Manage Scope • Plan & Manage Project/Phase Closure or Transitions1550 - 1600Using this Course Overview, the Instructor(s) will Brief Participants about the Topics that were Discussed Today and Advise Them of the Topics to be Discussed	1030 - 1130	Lead a Team • Negotiate Project Agreements
Build Shared Understanding • Define Team Ground Rules 1230 - 1330 Lunch 1330 - 1415 Lesson 2: Start Project: 2D Decide Project Approach/Methodology Determine Appropriate Project Methodology/Methods & Practices 1415 - 1500 Lesson 3: Plan the Project: 3A Planning Projects Differentiation of Planning for Predictive vs Adaptive Approaches 1500 - 1515 Break 1515 - 1550 Lesson 3: Plan the Project: 3B Scope Execute Project with the Urgency Required to Deliver Business Value • Plan & Manage Scope • Plan & Manage Project/Phase Closure or Transitions 1550 - 1600 Using this Course Overview, the Instructor(s) will Brief Participants about the Topics that were Discussed Today and Advise Them of the Topics to be Discussed	1120 1020	Lesson 2: Start Project: 2C Build Shared Understanding (cont'd)
1330 - 1415Lesson 2: Start Project: 2D Decide Project Approach/Methodology Determine Appropriate Project Methodology/Methods & Practices1415 - 1500Lesson 3: Plan the Project: 3A Planning Projects Differentiation of Planning for Predictive vs Adaptive Approaches1500 - 1515Break1515 - 1550Lesson 3: Plan the Project: 3B Scope Execute Project with the Urgency Required to Deliver Business Value • Plan & Manage Scope • Plan & Manage Project/Phase Closure or Transitions1550 - 1600Recap Using this Course Overview, the Instructor(s) will Brief Participants about the Topics that were Discussed Today and Advise Them of the Topics to be Discussed	1130 - 1230	Build Shared Understanding • Define Team Ground Rules
1330 - 1415 Determine Appropriate Project Methodology/Methods & Practices 1415 - 1500 Lesson 3: Plan the Project: 3A Planning Projects 1415 - 1500 Differentiation of Planning for Predictive vs Adaptive Approaches 1500 - 1515 Break 1515 - 1550 Lesson 3: Plan the Project: 3B Scope 1515 - 1550 Execute Project with the Urgency Required to Deliver Business Value • Plan & Manage Scope • Plan & Manage Project/Phase Closure or Transitions 1550 - 1600 Recap Using this Course Overview, the Instructor(s) will Brief Participants about the Topics that were Discussed Today and Advise Them of the Topics to be Discussed	1230 - 1330	Lunch
1330 - 1415 Determine Appropriate Project Methodology/Methods & Practices 1415 - 1500 Lesson 3: Plan the Project: 3A Planning Projects 1415 - 1500 Differentiation of Planning for Predictive vs Adaptive Approaches 1500 - 1515 Break 1515 - 1550 Lesson 3: Plan the Project: 3B Scope 1515 - 1550 Execute Project with the Urgency Required to Deliver Business Value • Plan & Manage Scope • Plan & Manage Project/Phase Closure or Transitions 1550 - 1600 Recap Using this Course Overview, the Instructor(s) will Brief Participants about the Topics that were Discussed Today and Advise Them of the Topics to be Discussed	1220 1415	Lesson 2: Start Project: 2D Decide Project Approach/Methodology
1415 - 1500 Differentiation of Planning for Predictive vs Adaptive Approaches 1500 - 1515 Break 1515 - 1550 Lesson 3: Plan the Project: 3B Scope 1515 - 1550 Execute Project with the Urgency Required to Deliver Business Value • Plan & Manage Scope • Plan & Manage Project/Phase Closure or Transitions 1550 - 1600 Recap Using this Course Overview, the Instructor(s) will Brief Participants about the Topics that were Discussed Today and Advise Them of the Topics to be Discussed	1330 - 1415	Determine Appropriate Project Methodology/Methods & Practices
1415 - 1500 Differentiation of Planning for Predictive vs Adaptive Approaches 1500 - 1515 Break 1515 - 1550 Lesson 3: Plan the Project: 3B Scope 1515 - 1550 Execute Project with the Urgency Required to Deliver Business Value • Plan & Manage Scope • Plan & Manage Project/Phase Closure or Transitions 1550 - 1600 Recap Using this Course Overview, the Instructor(s) will Brief Participants about the Topics that were Discussed Today and Advise Them of the Topics to be Discussed	1415 1500	Lesson 3: Plan the Project: 3A Planning Projects
1515 - 1550 Lesson 3: Plan the Project: 3B Scope 1515 - 1550 Execute Project with the Urgency Required to Deliver Business Value • Plan & Manage Scope • Plan & Manage Project/Phase Closure or Transitions 1550 - 1600 Recap 1550 - 1600 Using this Course Overview, the Instructor(s) will Brief Participants about the Topics that were Discussed Today and Advise Them of the Topics to be Discussed	1415 - 1500	Differentiation of Planning for Predictive vs Adaptive Approaches
1515 - 1550Execute Project with the Urgency Required to Deliver Business Value • Plan & Manage Scope • Plan & Manage Project/Phase Closure or Transitions1550 - 1600Recap Using this Course Overview, the Instructor(s) will Brief Participants about the Topics that were Discussed Today and Advise Them of the Topics to be Discussed	1500 - 1515	Break
Manage Scope Plan & Manage Project/Phase Closure or Transitions 1550 - 1600 Recap Using this Course Overview, the Instructor(s) will Brief Participants about the Topics that were Discussed Today and Advise Them of the Topics to be Discussed		Lesson 3: Plan the Project: 3B Scope
Recap1550 - 1600Using this Course Overview, the Instructor(s) will Brief Participants about the Topics that were Discussed Today and Advise Them of the Topics to be Discussed	1515 – 1550	Execute Project with the Urgency Required to Deliver Business Value \bullet Plan $\&$
1550 - 1600Using this Course Overview, the Instructor(s) will Brief Participants about the Topics that were Discussed Today and Advise Them of the Topics to be Discussed		Manage Scope • Plan & Manage Project/Phase Closure or Transitions
Topics that were Discussed Today and Advise Them of the Topics to be Discussed		Recap
Topics that were Discussed Today and Advise Them of the Topics to be Discussed	1550 1600	Using this Course Overview, the Instructor(s) will Brief Participants about the
Tomorrow	1550 - 1600	Topics that were Discussed Today and Advise Them of the Topics to be Discussed
		Tomorrow
1600 End of Day Two	1600	End of Day Two

Dav 3

Dayo	
0730 – 0930	Lesson 3: Plan the Project: 3C Schedule
	Plan and Manage Schedule
0930 - 0945	Break
0945 - 1100	Lesson 3: Plan the Project: 3D Resources
0945 - 1100	Build a Team • Plan & Manage Procurement (Resources)
1100 – 1230	Lesson 3: Plan the Project: 3E Budget
1100 - 1230	Plan & Manage Budget & Resources
1230 – 1330	Lunch
1330 - 1430	Lesson 3: Plan the Project: 3F Risks
1550 - 1450	Assess & Manage Risks • Plan & Manage Project Compliance
1430 – 1445	Break



PM0095 - Page 8 of 13



2

FOA

(日)



	Lesson 3: Plan the Project: 3G Quality
1445 – 1550	Plan & Manage Quality of Products/Deliverables • Plan & Manage Project
	Compliance
1550 – 1600	Recap Using this Course Overview, the Instructor(s) will Brief Participants about the Topics that were Discussed Today and Advise Them of the Topics to be Discussed Tomorrow
1600	End of Day Three

Day 4

0730 - 0900	Lesson 3: Plan the Project: 3H Integrate Plans
0730 - 0900	Integrate Project Planning Activities • Manage Project Changes
0900 - 0915	Break
0015 1015	Lesson 4: Lead the Project Team: 4A Craft your Leadership Style
0915 – 1015	Lead a Team • Engage & Support Virtual Teams
	Lesson 4: Lead the Project Team: 4B Create a Collaborative Project Team
1015 – 1100	Environment
	Manage Project Artifacts
1100 1120	Lesson 4: Lead the Project Team: 4C Empower the Team
1100 – 1130	Lead a Team • Empower Team Members & Stakeholders
	Lesson 4: Lead the Project Team: 4D Support Team Member Performance
1130 – 1200	Support Team Performance • Promote Team Performance through the Application
	of Emotional Intelligence
	Lesson 4: Lead the Project Team: 4E Communicate & Collaborate with
1200 1220	Stakeholders
1200 – 1230	Manage Communications • Lead a Team • Engage Stakeholders • Collaborate
	with Stakeholders • Evaluate & Deliver Project Benefits & Value
1230 - 1330	Lunch
	Lesson 4: Lead the Project Team: 4F Train Team Members & Stakeholders
1330 - 1430	Build a Team • Ensure Team Members/Stakeholders are Adequately Trained •
	Mentor Relevant Stakeholders
1430 - 1445	Break
1445 1520	Lesson 4: Lead the Project Team: 4G Manage Conflict
1445 – 1530	Manage Conflict • Define Team Ground Rules • Build Shared Understanding
	Lesson 5: Support Project Team Performance: 5A Implement Ongoing
1550 – 1550	Improvements
	Continuous Improvement
	Recap
1550 – 1600	Using this Course Overview, the Instructor(s) will Brief Participants about the
1550 - 1600	Topics that were Discussed Today and Advise Them of the Topics to be Discussed
	Tomorrow
1600	End of Day Three

Day 5

0730 - 0930	Lesson 5: Support Project Team Performance: 5B Support PerformanceManage CommunicationsEmpower Team Members & StakeholdersBuild aTeamEngage & Support Virtual TeamsManage Project ArtifactsDetermine Appropriate Project Methodology/Methods & Practices
0930 - 0945	Break



PM0095 - Page 9 of 13

25

7

FOA



	Lesson 5: Support Project Team Performance: 5D Manage Issues & Impediments
1100 – 1245	Manage Project Issues • Address & Remove Impediments, Obstacles & Blockers for
	the Team • Evaluate & Address External Business Environment Changes for
	Impact on Scope • Manage Project Changes
1245 - 1345	Lunch
	Lesson 6: Close the Project/Phase: 6A Project/Phase Closure
1345 - 1415	Negotiate Project Agreements • Plan & Manage Project/Phase Closure or
	Transitions
1415 – 1430	Break
1420 1445	Lesson 6: Close the Project/Phase: 6B Benefits Realization
1430 – 1445	Evaluate & Deliver Project Benefits & Value
1445 1500	Lesson 6: Close the Project/Phase: 6C Knowledge Transfer
1445 – 1500	Ensure Knowledge Transfer for Project Continuity
	Course Conclusion
1500 - 1515	Using this Course Overview, the Instructor(s) will Brief Participants about the
	Course Topics that were Covered During the Coursed
1515 – 1530	POST-TEST
1545 – 1600	Presentation of Course Certificates
1600	End of Course

MOCK Exam

Upon the completion of the course, participants have to sit for a MOCK Examination similar to the exam of the Certification Body through Haward's Portal. Each participant will be given a username and password to log in Haward's Portal for the MOCK exam during the 30 days following the course completion. Each participant has only one trial for the MOCK exam within this 30-day examination window. Hence, you have to prepare yourself very well before starting your MOCK exam as this exam is a simulation to the one of the Certification Body.



PM0095 - Page 10 of 13









Book(s)

As part of the course kit, the following e-book will be given to all participants:-



Title: A Guide to the Project Management Body of Knowledge (PMBOK Guide)-ISBN: 9781628251845 Author: **Project Management Institute** Publisher: Project Management Institute

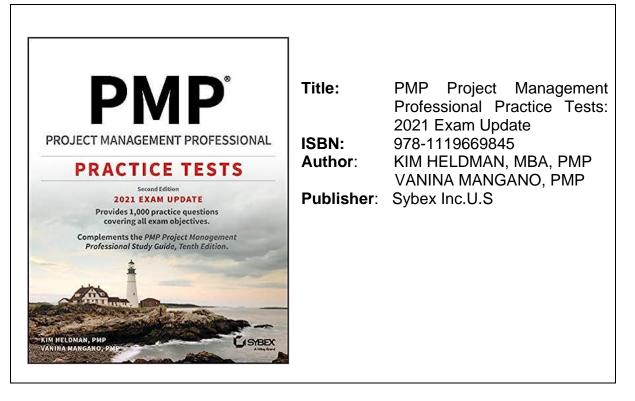




PM0095 - Page 11 of 13

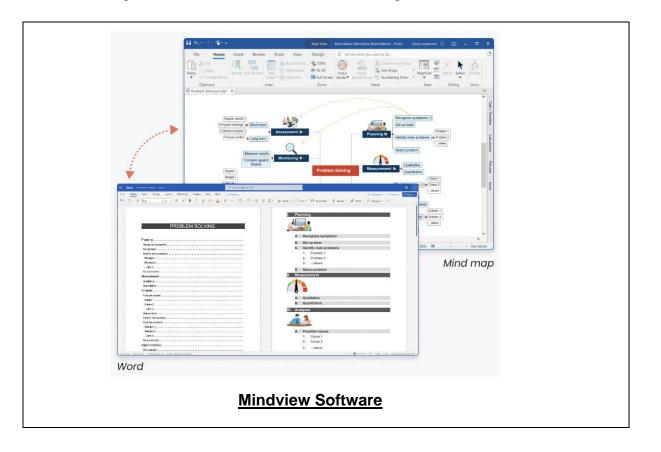






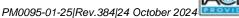
Simulator (Hands-on Practical Sessions)

Practical sessions will be organized during the course for delegates to practice the theory learnt. Delegates will be provided with an opportunity to carryout various exercises using the "Mindview Software" and "Raidlog Simulator".





PM0095 - Page 12 of 13



PN

FO/

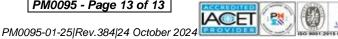


	1900	100% ¥ \$ % .	000_ 123 - Default (Ari	• 10 • B I	<u></u>	- 8	- <u>1</u>	· 1+ · 17	* GĐ	æ 🖩	7	-Σ-
20	* <i>f</i> x											
	A	в	c	D	E		É.	G		н		36
4	RAID A	ANALYSIS										
5		RISKS	ASSUMPTIONS	ISSUES	DEPENDENC	IES						
6	Critical	1	0	1	1		3					
7	High	0	0	0	1		1			-		
8	Moderate	1	1	0	0		2	*P	M-T	RAI	NIN	1G
9	Low	0	0	1	0		1					
10	Negligible	0	0	0	0		0					
12		00			2							
12		OG	Description	Туре	Classification		Comme	nts				
	ID		Description	Type Assumption		•	Comme	nts				
13	1D	Title	Description		Classification	•	Comme	nts				
13 14	10 1 1 1 2 1	Title Example 1	Description	Assumption	Classification Moderate	•	Comme	nts				
13 14 15	10 1 1 1 2 1 3 1	Title Example 1 Example 2	Description	Assumption Risk	Classification Moderate Critical		Comme	nts				
13 14 15 16 17 18	ID 3 1 1 2 1 3 1 4 1 5 1	Title Example 1 Example 2 Example 3 Example 4 Example 5	Description	Assumption Risk Risk	Classification Moderate Critical Moderate Low High	• • •	Comme	nts				
13 14 15 16 17 18 19	ID 3 1 1 2 1 3 1 4 1 5 1 6 1	Title Example 1 Example 2 Example 3 Example 4 Example 5 Example 6	Description	Assumption Risk Risk Issue Dependency Dependency	Classification Moderate Critical Moderate Low High Critical		Comme	nts				
13 14 15 16 17 18 19 20	ID 7 1 2 3 4 5 6 7	Title Example 1 Example 2 Example 3 Example 4 Example 5	Description	Assumption Risk Risk Issue Dependency	Classification Classification Circleal Circleal Low High Circleal Circleal Circleal		Comme	nts				
13 14 15 16 17 18 19 20 21	ID	Title Example 1 Example 2 Example 3 Example 4 Example 5 Example 6	Description	Assumption Risk Risk Issue Dependency Dependency	Classification Moderate Critical Moderate Low High Critical		Comme	nts				
13 14 15 16 17 18 19 20 21 22	ID	Title Example 1 Example 2 Example 3 Example 4 Example 5 Example 6	Description	Assumption Risk Risk Issue Dependency Dependency	Classification Classification Critical Moderate Moderate High Critical Critical Critical Critical		Comme	nts				
13 14 15 16 17 18 19 19 10 11 12 13	ID	Title Example 1 Example 2 Example 3 Example 4 Example 5 Example 6	Description	Assumption Risk Risk Issue Dependency Dependency	Classification Classification Circleal Circleal Low High Circleal Circleal Circleal		Comme	nts				

Course Coordinator Reem Dergham, Tel: +974 4423 1327, Email: reem@haward.org



PM0095 - Page 13 of 13



FOA