COURSE OVERVIEW ME0731 ASME Section II: Boiler & Pressure Vessel Materials

Course Title

ASME Section II: Boiler & Pressure Vessel Materials

Course Date/Venue

Session 1: January 19-23, 2025/Al Khobar Meeting Room, Hilton Garden Inn, Al Khobar,

Session 2: October 05-09, 2025/Boardroom 1, Elite Byblos Hotel Al Barsha, Sheikh Zayed Road, Dubai, UAE



Course Reference

ME0731

Course Duration/Credits

Five days/3.0 CEUs/30 PDHs

Course Description





This practical and highly-interactive course includes various practical sessions and exercises. Theory learnt will be applied using our state-of-the-art simulators.

This course is designed to provide participants with a detailed and up-to-date overview of boiler and pressure vessel materials in accordance with ASME section II. It covers the ferrous and non-ferrous material specifications: the rolled structural steels, carbon, alloy, ferritic malleable iron castings, electric resistance-welded steel pipe, alloy steel and stainless steel; the nickel, molybdenum, carbonmolvbdenum allov steel. martensitic manganese-vanadium-nickel, chromium-vanadium alloy steel, welded austenitic steel and gray iron castings; and the manganese-molybdenum-nickel, ferritic ductile iron pressure-retaining castings, forged or rolled 8 and 9% nickel alloy steel, high-temperature service and annealed or cold-worked austhenitic stainless steel.

Further, the course will also discuss the age-hardening stainless-steel forgings including the test methods, practices and terminology for chemical analysis of steel products; the carbon steel and low-alloy steel pressurevessel-component forgings with mandatory toughness requirements; the common requirements of castings, steel and alloy for general industrial use; and the titaniumstabilized carbon steel forgings, ferritic ductile iron castings suitable for low-temperature service, structural quality steels and hot rolled products for structural steels.











During this interactive course, participants will learn the flat products made of steels and steel forgings for pressure purposes; the aluminum-alloy sand castings, composition bronze or ounce metal castings, copper-silicon alloy, aluminum-alloy permanent mold castings, nickel-copper alloy, aluminum-bronze sand castings, copper-nickel-zinc alloy, etc.; the specifications for welding rods, electrodes and filler metals; the stress tables, physical properties tables and charts and tables for determining shell thickness of components under external pressure; the basis for establishing design stress intensity values, pressure charts and stress values; the guidelines on multiple marking of materials and standard units for use in equations; nominal composition designations for ASME code materials and the guidance for the use of U.S. customary and SI units in the ASME boiler and pressure vessel code; the guidelines for rounding minimum specified tensile and yield strength values, establish anchor points for tensile and yield strength trend curves.

Course Objectives

Upon the successful completion of this course, each participant will be able to:-

- Apply and gain a comprehensive knowledge on boiler and pressure vessel materials in accordance with ASME section II
- Differentiate ferrous and non-ferrous material specifications
- Identify rolled structural steels, carbon, alloy, ferritic malleable iron castings, electric resistance-welded steel pipe, alloy steel and stainless steel
- Determine nickel, molybdenum, carbon-molybdenum alloy steel, martensitic stainless, manganese-vanadium-nickel, chromium-vanadium alloy steel, welded austenitic steel and gray iron castings
- Recognize manganese-molybdenum-nickel, ferritic ductile iron pressure-retaining castings, forged or rolled 8 and 9% nickel alloy steel, high-temperature service and annealed or cold-worked austhenitic stainless steel
- Describe age-hardening stainless-steel forgings including the test methods, practices and terminology for chemical analysis of steel products
- Identify the carbon steel and low-alloy steel pressure-vessel-component forgings with mandatory toughness requirements
- List the common requirements of castings, steel and alloy for general industrial use
- Discuss the titanium-stabilized carbon steel forgings, ferritic ductile iron castings suitable for low-temperature service, structural quality steels and hot rolled products for structural steels
- Recognize the flat products made of steels and steel forgings for pressure purposes
- Determine aluminum-alloy sand castings, composition bronze or ounce metal castings, copper-silicon alloy, aluminum-alloy permanent mold castings, nickel-copper alloy, aluminum-bronze sand castings, copper-nickel-zinc alloy, etc
- Explain the specifications for welding rods, electrodes and filler metals
- Identify stress tables, physical properties tables and charts and tables for determining shell thickness of components under external pressure







- Discuss the basis for establishing design stress intensity values, pressure charts and stress values
- Review the guidelines on multiple marking of materials and standard units for use in equations
- Develop nominal composition designations for ASME code materials and explain the guidance for the use of U.S. customary and SI units in the ASME boiler and pressure vessel code
- Discuss the guidelines for rounding minimum specified tensile and yield strength values and establish anchor points for tensile and yield strength trend curves

Exclusive Smart Training Kit - H-STK®



Participants of this course will receive the exclusive "Haward Smart Training Kit" (**H-STK**®). The **H-STK**® consists of a comprehensive set of technical content which includes **electronic version** of the course materials conveniently saved in a **Tablet PC**.

Who Should Attend

This course provides an overview of all significant aspects and considerations of ASME section II for boilers and pressure vessel materials for boiler and fired pressure equipment engineers and operators, mechanical engineers, maintenance engineer, plant engineers, process engineers, boiler and fired pressure equipment consultants, contractors and plant supervisors and managers.

Training Methodology

All our Courses are including **Hands-on Practical Sessions** using equipment, State-of-the-Art Simulators, Drawings, Case Studies, Videos and Exercises. The courses include the following training methodologies as a percentage of the total tuition hours:-

30% Lectures

20% Practical Workshops & Work Presentations

30% Hands-on Practical Exercises & Case Studies

20% Simulators (Hardware & Software) & Videos

In an unlikely event, the course instructor may modify the above training methodology before or during the course for technical reasons.

Course Fee

US\$ 5,500 per Delegate + VAT. This rate includes H-STK® (Haward Smart Training Kit), buffet lunch, coffee/tea on arrival, morning & afternoon of each day.







Course Certificate(s)

Internationally recognized certificates will be issued to all participants of the course who completed a minimum of 80% of the total tuition hours.

Certificate Accreditations

Certificates are accredited by the following international accreditation organizations: -

• *** *BAC

British Accreditation Council (BAC)

Haward Technology is accredited by the **British Accreditation Council** for **Independent Further and Higher Education** as an **International Centre**. BAC is the British accrediting body responsible for setting standards within independent further and higher education sector in the UK and overseas. As a BAC-accredited international centre, Haward Technology meets all of the international higher education criteria and standards set by BAC.

ACCREDITED

PROVIDER

The International Accreditors for Continuing Education and Training (IACET - USA)

Haward Technology is an Authorized Training Provider by the International Accreditors for Continuing Education and Training (IACET), 2201 Cooperative Way, Suite 600, Herndon, VA 20171, USA. In obtaining this authority, Haward Technology has demonstrated that it complies with the **ANSI/IACET 2018-1 Standard** which is widely recognized as the standard of good practice internationally. As a result of our Authorized Provider membership status, Haward Technology is authorized to offer IACET CEUs for its programs that qualify under the **ANSI/IACET 2018-1 Standard**.

Haward Technology's courses meet the professional certification and continuing education requirements for participants seeking **Continuing Education Units** (CEUs) in accordance with the rules & regulations of the International Accreditors for Continuing Education & Training (IACET). IACET is an international authority that evaluates programs according to strict, research-based criteria and guidelines. The CEU is an internationally accepted uniform unit of measurement in qualified courses of continuing education.

Haward Technology Middle East will award **3.0 CEUs** (Continuing Education Units) or **30 PDHs** (Professional Development Hours) for participants who completed the total tuition hours of this program. One CEU is equivalent to ten Professional Development Hours (PDHs) or ten contact hours of the participation in and completion of Haward Technology programs. A permanent record of a participant's involvement and awarding of CEU will be maintained by Haward Technology. Haward Technology will provide a copy of the participant's CEU and PDH Transcript of Records upon request.

Accommodation

Accommodation is not included in the course fees. However, any accommodation required can be arranged at the time of booking.





Course Instructor(s)

This course will be conducted by the following instructor(s). However, we have the right to change the course instructor(s) prior to the course date and inform participants accordingly:



Mr. Dimitry Rovas, CEng, MSc, PMI-PMP, is a Senior Mechanical Engineer with extensive industrial experience in Oil, Gas, Power and Utilities industries. His expertise includes ASME Section Codes & Standards, Boiler Maintenance & Inspection, Boiler Operation, Instrumentation, Control & Troubleshooting, Ferrous & Non-Ferrous Materials, Pressure Vessel Design, Fabrication & Testing, Flaw Evaluation & Repair, Mechanical Design of Pressure Vessel, Pressure Vessels & Piping Maintenance, Pressure Vessel Inspection, Vibration Analysis, Vibration Monitoring, Pump Technology, Pump Selection & Installation, Centrifugal Pumps & Troubleshooting, Reciprocating &

Centrifugal Compressors, Compressor Control & Protection, Modern Valve Technology, Bearings & Lubrication, Advanced Machinery Dynamics, Modern Heating, Pumps & Valves Maintenance & Troubleshooting, Ventilation, Air-Conditioning (HVAC) & Refrigeration Systems, Pump & Compressors Maintenance & Troubleshooting, Compressors & Turbines Troubleshooting, New Emergency Air Compressors, Hydraulic System Design & Troubleshooting, Pipe Stress Analysis, Gas Conditioning & Processing, Process Plant Optimization, Effective Production Operations in the Oil & Gas Fields, Gas & Steam Turbines, Turbine Operations, Gas Turbine Technology, Gas Turbine Erection & Commissioning (GE 9FA & GE9FB Units), Large Scale Natural Gas Combined Cycle Power Plant Projects (GE Equipment), Large Scale Natural Gas Cogeneration Plant Projects (GE & Siemens Equipment), Gas Turbine Condition Monitoring & Fault Diagnosis, Control & Operations of Industrial Gas Turbines, Gas Turbine Auxiliary System, Gas & Steam Turbines, Turbine Operations, Gas Turbine Technology, Rubber Compounding, Elastomers, Thermoplastic, Industrial Rubber Products, Rubber Manufacturing Systems, Heat Transfer, Vulcanization Methods, Process Plant Shutdown & Turnaround, Maintenance Optimization & Best Practices, Maintenance Auditing & Benchmarking, Reliability Management, Rotating Equipment, Energy Conservation, Energy Loss Management in Electricity Distribution Systems, Energy Saving, Thermal Power Plant Management, Thermal Power Plant Operation & Maintenance, Heat Transfer, Machine Design, Fluid Mechanics, Heating & Cooling Systems, Heat Insulation Systems, Heat Exchanger & Cooling Towers, Mechanical Erection, Heavy Rotating Equipment, Material Unloading & Storage, Commissioning & Start-Up, Process Safety Management (PSM), HAZMAT & HAZCOM, Laboratory Information Management System (LIMS) and Laboratory Quality Management (ISO 17025). Further, he is also wellversed in MS project & AutoCAD, EPC Power Plant, Power Generation, Combined Cycle Powerplant, Leadership & Mentoring, Project Management, Strategic Planning/Analysis, Construction Management, Team Formation, Relationship Building, Communication, Reporting and Six Sigma. He is currently the Project Manager wherein he is managing, directing and controlling all activities and functions associated with the domestic heating/cooling facilities projects.

During his life career, Mr. Rovas has gained his practical and field experience through his various significant positions and dedication as the EPC Project Manager. Project Manager. GE 9FB Units Materials Manager, Field Engineer, Preventive Maintenance Engineer, Gas Turbine & Erection Engineer, Researcher, Instructor/Trainer, Telecom Consultant and Consultant from various companies such as the Podaras Engineering Studies, Metka and Diadikasia, S.A., Hellenic Petroleum Oil Refinery and COSMOTE.

Mr. Rovas is a Chartered Engineer of the Technical Chamber of Greece. Further, he has Master degrees in Mechanical Engineering and Energy Production & Management from the National Technical University of Athens. Moreover, he is a Certified Instructor/Trainer, a Certified **Project** Management **Professional** (PMP), Certified Internal Verifier/Assessor/Trainer by the Institute of Leadership & Management (ILM) and a Certified Six Sigma Black Belt. He is an active member of Project Management Institute (PMI), Technical Chamber of Greece and Body of Certified Energy Auditors and has further delivered numerous trainings, seminars, courses, workshops and conferences internationally.
























Course Program

The following program is planned for this course. However, the course instructor(s) may modify this program before or during the course for technical reasons with no prior notice to participants. Nevertheless, the course objectives will always be met:

Day 1

Day I	
0730 - 0800	Registration & Coffee
0800 - 0815	Welcome & Introduction
0815 - 0830	PRE-TEST
	Ferrous Material Specifications
0830 - 0930	Rolled Structural Steel • Carbon & Alloy • Carbon Structural Steel • Ferritic
	Malleable Iron Castings • Electric Resistance-Welded Steel
0930 - 0945	Break
	Ferrous Material Specifications (cont'd)
0945 - 1100	Alloy Steel & Stainless Steel • Alloy Steel, Nickel • Alloy Steel, Molybdenum
	● Carbon-Molybdenum Alloy Steel ● Martensitic Stainless & Alloy
	Ferrous Material Specifications (cont'd)
1100 – 1200	Alloy Steel, Manganese-Vanadium Nickel • Chromium-Vanadium Alloy Steel
1100 - 1200	• Chromium & Chromium-Nickel Stainless Steel • Welded Austenitic Steel •
	Gray Iron Castings
1200 – 1215	Break
	Ferrous Material Specifications (cont'd)
	Alloy Steel, Manganese-Molybdenum & Manganese-Molybdenum-Nickel •
	Steel Castings, Ferritic & Martensitic • Electric-Fusion-Welded Austenitic
1215 - 1420	Chromium-Nickel Stainless Steel • Ferritic Ductile Iron Pressure-Retaining
	Castings • Forged or Rolled 8 & 9% Nickel Alloy Steel • Alloy Steel,
	Quenched & Tempered, Manganese-Molybdenum & Manganese-Molybdenum-
	Nickel
1420 – 1430	Recap
	Using this Course Overview, the Instructor(s) will Brief Participants about the
	Topics that were Discussed Today & Advise Them of the Topics to be Discussed
	Tomorrow
1430	Lunch & End of Day One

Dav 2

Day Z	
	Ferrous Material Specifications (cont'd)
	Alloy Steel, Quenched & Tempered, Chromium Molybdenum & Chromium-
0730 - 0930	Molybdenum-Vanadium • Alloy Steel, Quenched & Tempered, Nickel-
	Chromium-Molybdenum • High-Temperature Service • Annealed or Cold-
	Worked Austenitic Stainless Steel • Age-Hardening Stainless Steel Forgings
0930 - 0945	Break
	Ferrous Material Specifications (cont'd)
	Test methods, Practices & Terminology for Chemical Analysis of Steel Products
	• Carbon Steel & Low-Alloy Steel Pressure-Vessel-Component Forgings with
0945 - 1100	Mandatory Toughness Requirements • Casting, Steel & Alloy, Common
	Requirements for General Industrial Use • Titanium-Stabilized Carbon Steel
	Forgings • Ferritic Ductile Iron Castings Suitable for Low-Temperature
	Service
	Ferrous Material Specifications (cont'd)
1100 - 1200	Structural Quality Steels • Hot Rolled Products of Structural Steels • Flat
	Products Made of Steels for Pressure Purposes ● Stainless Steels







1200 – 1215	Break
1215 – 1420	Ferrous Material Specifications (cont'd) Steel Forgings for Pressure Purposes • Hot Rolled Medium & High Tensile Structural Steel • Carbon Steel Plates for Pressure Vessels for Intermediate & Moderate Temperature Service • Heavy-Walled Ferritic Spheroidal Graphite
	Iron Castings for Low Temperature Service
1420 – 1430	Recap Using this Course Overview, the Instructor(s) will Brief Participants about the Topics that were Discussed Today & Advise Them of the Topics to be Discussed Tomorrow
1430	Lunch & End of Day Two

Day 3	
	Nonferrous Material Specifications
	Aluminum-Alloy Sand Castings • Composition Bronze or Ounce Metal
0730 - 0930	Castings • Copper-Silicon Alloy • Aluminum-Alloy Permanent Mold Castings
	• Nickel-Copper Alloy • Aluminum-Bronze Sand Castings • Copper-Nickel-
	Zinc Alloy
0930 - 0945	Break
	Nonferrous Material Specifications (cont'd)
	Nickel-Chromium-Iron Alloys • Nickel-Chromium-Cobalt-Molybdenum Alloy
0945 - 1100	• Nickel-Iron-Chromium-Tungsten Alloy • Aluminum Bronze • Aluminum &
0943 - 1100	Aluminum-Alloy Die Forgings, Hand Forgings & Rolled Ring Forgings
	Copper-Base Alloy Centrifugal Castings • Copper & Copper-Alloy Die
	Forgings (Hot-Pressed)
	Nonferrous Material Specifications (cont'd)
	Titanium & Titanium Alloy • Copper-Nickel Alloy Castings • Titanium &
1100 - 1200	Titanium Alloy Forgings • Nickel-Iron-Chromium-Molybdenum-Copper
	Alloy • Zirconium & Zirconium Alloy Forgings • Castings, Nickel & Nickel
	Alloy
1200 - 1215	Break
	Nonferrous Material Specifications (cont'd)
	Copper Alloy Continuous Castings • Nickel Alloy Forgings • Nickel-Iron-
1215 – 1420	Chromium-Molybdenum Alloy • Nickel-Iron-Chromium-Silicon Alloy •
	Castings, Zirconium-Base, Corrosion Resistant for General Application •
	General Requirements for Copper Alloy Castings
1420 – 1430	Recap
	Using this Course Overview, the Instructor(s) will Brief Participants about the
	Topics that were Discussed Today & Advise Them of the Topics to be Discussed
	Tomorrow
1430	Lunch & End of Day Three

Day 4

Duy +	
0730 – 0930	Specifications for Welding Rods, Electrodes & Filler Metals
	Welding & Brazing Consumables - Procurement of Filler Materials & Fluxes •
	Filler Metal Standard Sizes, Packaging & Physical Attributes • Carbon Steel
	Electrodes for Shielded Metal Arc Welding • Carbon & Low-Alloy Steel Rods
	for Oxyfuel Gas Welding • Aluminum & Aluminum-Alloy Electrodes for
	Shielded Metal Arc Welding • Stainless Steel Electrodes for Shielded Metal
	Arc Welding • Low-Alloy Steel Electrodes for Shielded Metal Arc Welding •
	Copper & Copper-Alloy Electrodes for Shielded Metal Arc Welding • Copper &
	Copper-Alloy Bare Welding Rods & Electrodes • Filler Metals for Brazing &
	Braze Welding









0930 - 0945	Break
0945 – 1100	Specifications for Welding Rods, Electrodes & Filler Metals (cont'd) Bare Stainless Steel Welding Electrodes & Rods • Welding Consumables – Wire Electrodes, Wires & Rods for Welding of Aluminum & Aluminum Alloys – Classification • Nickel & Nickel-Alloy Welding Electrodes for Shielded Metal Arc Welding • Tungsten & Oxide Dispersed Tungsten Electrodes for Arc Welding & Cutting • Surfacing Electrodes for Shielded Metal Arc Welding • Nickel & Nickel-Alloy Bare Welding Electrodes & Rods • Welding Electrodes & Rods for Cast Iron • Titanium & Titanium-Alloy Welding Electrodes & Rods • Carbon Steel Electrodes & Fluxes for Submerged Arc Welding
1100 – 1200	Specifications for Welding Rods, Electrodes & Filler Metals (cont'd) Carbon Steel Electrodes & Rods for Gas Shielded Arc Welding • Carbon Steel Electrodes for Flux Cored Arc Welding • Bare Electrodes & Rods for Surfacing • Stainless Steel Flux Cored & Metal Cored Welding Electrodes & Rods • Low- Alloy Steel Electrodes & Fluxes for Submerged Arc Welding • Zirconium & Zirconium-Alloy Welding Electrodes & Rods • Carbon & Low-Alloy Steel Electrodes & Fluxes for Electroslag Welding • Carbon & Low-Alloy Steel Electrodes for Electrogas Welding • Low-Alloy Steel Electrodes & Rods for Gas Shielded Arc Welding
1200 - 1215	Break
1215 – 1420	Specifications for Welding Rods, Electrodes & Filler Metals (cont'd) Low-Alloy Steel Electrodes for Flux Cored Arc Welding • Consumable Inserts • Fluxes for Brazing & Braze Welding • Welding Shielding Gases • Nickel-Alloy Flux Cored & Metal Cored Welding Electrodes • Covered Electrodes for Underwater Wet Shielded Metal Arc Welding • Carbon & Low-Alloy Steel Flux Cored Electrodes for Flux Cored Arc Welding & Metal Cored Electrodes for Gas Metal Arc Welding • Flux & Electrode Combinations for Submerged Arc & Electroslag Joining & Surfacing of Stainless Steel & Nickel Alloys
1420 – 1430	Recap Using this Course Overview, the Instructor(s) will Brief Participants about the Topics that were Discussed Today & Advise Them of the Topics to be Discussed Tomorrow
1430	Lunch & End of Day Four

Dav 5

Day 5	
0730 - 0930	Properties Stress Tables • Physical Properties Tables • Charts & Tables for Determining Shell Thickness of Components Under External Pressure • Basis for Establishing Stress Values in Tables 1A & 1B
0930 - 0945	Break
0945 – 1100	Properties (cont'd) Basis for Establishing Design Stress Intensity Values for Tables 2A, 2B, & 4, & Allowable Stress Values for Table 3 ● Basis for Establishing External Pressure Charts ● Guidelines on the Approval of New Materials Under the ASME Boiler & Pressure Vessel Code ● Basis for Establishing Stress Values in Tables 6A, 6B, 6C, & 6D
1100 – 1200	Properties (cont'd) Guidelines on Multiple Marking of Materials • Standard Units for Use in Equations • Basis for Establishing Maximum Allowable Stress Values for Tables 5A & 5B • Issues Associated With Materials Used in ASME Code Construction
1200 – 1215	Break







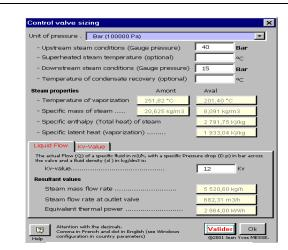


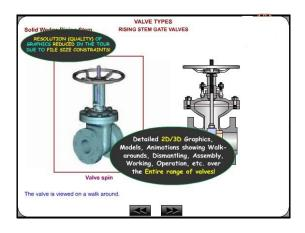


1215 - 1345	Properties (cont'd) Developing Nominal Composition Designations for ASME Code Materials • Guidance for the Use of U.S. Customary & SI Units in the ASME Boiler & Pressure Vessel Code • Guidelines for Rounding Minimum Specified Tensile &
	Yield Strength Values & for Establishing Anchor Points for Tensile & Yield Strength Trend Curves in Tables 1A, 1B, 2A, 2B, 3, 4, 5A, 5B, U, & Y-1 • Material Data for Stress Analysis in the Time-Dependent Regime
1345 – 1400	Course Conclusion Using this Course Overview, the Instructor(s) will Brief Participants about the Course Topics that were Covered During the Course
1400 – 1415	POST-TEST
1415 – 1430	Presentation of Course Certificates
1430	Lunch & End of Course

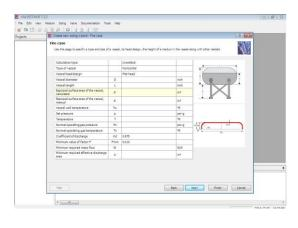
Simulator (Hands-on Practical Sessions)

Practical session will be organized during the course for delegates to practice the theory learnt. Delegates will be provided with an opportunity to carryout various exercises using the simulator "Win Boiler Sim", "Valve Sizing Software", "Valve Software" and "PRV2SIZE Software".





Valve Sizing Software



Valve Software 3.0

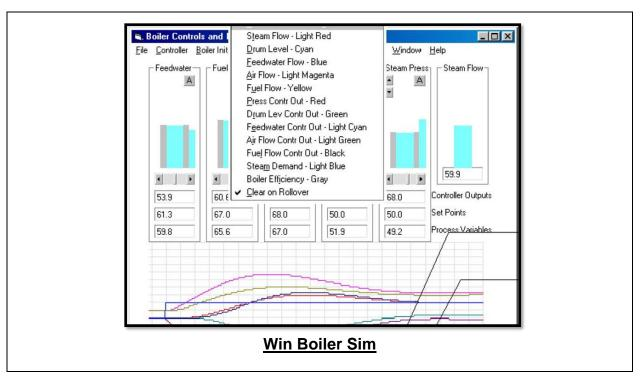


Valvestar 7.2 Software

PRV²SIZE Software







Course Coordinator

Mari Nakintu, Tel: +971 2 30 91 714, Email: mari1@haward.org

