

COURSE OVERVIEW FE0850 API 936: Refractory Installation Quality Control - Inspection and **Testina**

(Exam Preparation Training)

Course Title

API 936: API 936: Refractory Installation Quality Control -Inspection and Testing (Exam Preparation Training)

Course Reference

FE0850

Course Duration/Credits


Five days (40 hours)/4.0 CEUs/40 PDHs

Course Date/Venue

Sessions	Date	Venue	Exam Window	Exam Closing Date
1	May 18-22, 2025	Tamra Meeting Room, Al Bandar Rotana Creek, Dubai, UAE	August 08-29, 2025	May 30, 2025
2	July 07-11, 2025	Glasshouse Meeting Room, Grand Millennium Al Wahda Hotel, Abu Dhabi, UAE	August 08-29, 2025	May 30, 2025
3	September 14- 18, 2025	Tamra Meeting Room, Al Bandar Rotana Creek, Dubai, UAE	December 05-26, 2025	September 26, 2025
4	November 10- 14, 2025	Glasshouse Meeting Room, Grand Millennium Al Wahda Hotel, Abu Dhabi, UAE	December 05-26, 2025	September 26, 2025
Exam	Abu Dhabi, Dubai, Al Khobar, Jeddah, Kuwait, Amman, Beirut, Cairo, Manama and Muscat.			
Venue	Participant has the option to attend at any of the above cities.			

Course Description







This practical and highly-interactive course includes reallife case studies and exercises where participants will be engaged in a series of interactive small groups and class workshops.

This API Certification Program is designed to train individuals on Refractory installation, inspection, testing and repair in accordance with API Recommended Practice 936. API RP 936 provides guidelines for the installation quality control of refractory linings and usually used to supplement owner specifications. The course also covers the material, equipment and personnel qualification requirements along with procedures and responsibilities for quality control inspection personnel.

API Refractory Certification Program provides the industry with a means for central, independent, unbiased and legally defensible certification and ensures that refractory personnel demonstrate competence in content areas that are relevant to their practices. The program raises the bar of competence for qualified personnel and provides a peace-of-mind to the industry that the certified individual has demonstrated knowledge of the relevant content of refractory installation and inspection. For the refractory personnel, this certification provides a method to demonstrate knowledge and experience with refractories and refractory inspection to employers and clients.



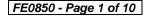




















By participating in API's 936 Certification Program, inspectors and other professionals serving the petroleum, petrochemicals, and chemical industries are readily able to Certification provides personnel with provide evidence of proper qualification. industry-directed and industry-accepted professional credentials.

This course is designed to train individuals who are interested in obtaining the API 936 Certification, as well as those who are seeking knowledge and skills needed for the installation, inspection, testing and repair of refractory systems. Included with the course is a pre-study guide and student classroom workbook. The student receives instruction regarding how to take the test, as well as insight into the intricacies of "real world" situations. Daily tests are designed to gauge students' proficiency and understanding of the material.

Haward Technology is proud of its **90% pass rate** on all API examinations.

Course Objectives

Upon the successful completion of this course, each participant will be able to:-

- Get prepared for the next API 936 exam and have enough knowledge and skills to pass such exam in order to get the API 936 certification
- Perform the installation, repair, testing and inspection requirements of refractory systems
- Gain in-depth understanding on the laboratory testing procedures including the testing equipment and methods, sample preparation techniques, dimensional requirements for test specimen and the responsibilities for personnel and documentation requirements
- Determine what is an applicator and identify the various material qualification needed in the installation, sample preparation and surface separation requirements of the refractory system
- Recognize the responsibilities of personnel and list down the documentations needed in the material qualification of a refractory system
- Enumerate the various requirements and guidelines needed in the installation of the refractory system including the knowledge of detailed execution plan such as the design details and quality standards
- List gunite procedures and equipment including variables that affect gunite quality
- Employ the procedures of inspection including the job specifications, application standards and data collection procedures
- Identify the acceptance and rejection criteria for the inspection of the refractory system
- Develop an in-depth knowledge on the post-installation methods for refractory systems and be able to learn the applicable heating rates for various classes of refractories













Exclusive Smart Training Kit - H-STK® (



Participants of this course will receive the exclusive "Haward Smart Training Kit" (**H-STK**®). The **H-STK**® consists of a comprehensive set of technical content which includes **electronic version** of the course materials conveniently saved in a **Tablet PC**.

Who Should Attend

This course prepares participants for the API 936 exam. It is designed for those who are involved in in the installation, inspection, testing or repair of refractory systems. Other engineers, managers or technical staffs who are seeking broad knowledge of refractory properties, installations and application will definitely benefit from this course.

Required Codes & Standards

Listed below are the effective editions of the publications required for the next API-936, Refractory Personnel Certification Examination. Each student must purchase these documents separately and have them available for use during the class as their cost is not included in the course fees:-

API Publications

- API Standard 936, Refractory Installation Quality Control Guidelines Inspection and Testing Monolithic Refractory Linings and Materials, 4th Edition, June 2014
- API TR 978, Monolithic Refractories: Manufacture, Properties, and Selection, 1st Edition, March 2019
- API TR 979, Applications of Refractory Lining Materials, 1st Edition, October 2018
- API TR 980, Monolithic Refractories: Installation and Dryout, 1st Edition, April 2018

ASTM (American Society for Testing and Materials) Publications

- C113-14 (2019) Standard Test Method for Reheat Change of Refractory Brick
- C133-97 (2021) Standard Test Methods for Cold Crushing Strength and Modulus of Rupture of Refractories
- C181-11 (2018) Standard Test Method for Workability Index of Fireclay and High-Alumina Plastic Refractories
- **C704-15** Standard Test Method for Abrasion Resistance of Refractory Materials at Room Temperatures

Note: API and ASME publications are copyrighted material. Photocopies of API and ASME publications are not permitted.

Training Methodology

All our Courses are including **Hands-on Practical Sessions** using equipment, State-of-the-Art Simulators, Drawings, Case Studies, Videos and Exercises. The courses include the following training methodologies as a percentage of the total tuition hours:-

30% Lectures

20% Practical Workshops & Work Presentations

30% Hands-on Practical Exercises & Case Studies

20% Simulators (Hardware & Software) & Videos

In an unlikely event, the course instructor may modify the above training methodology before or during the course for technical reasons.













API Certificate(s)

(1) API-936 certificate will be issued to participants who have successfully passed the API-936 examination.

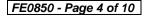


(2) Official Transcript of Records will be provided to the successful delegates with the equivalent number of ANSI/IACET accredited Continuing Education Units (CEUs) earned during the course.



















Certificate Accreditations

Certificates are accredited by the following international accreditation organizations:-



British Accreditation Council (BAC)

Haward Technology is accredited by the **British Accreditation Council** for **Independent Further and Higher Education** as an **International Centre**. BAC is the British accrediting body responsible for setting standards within independent further and higher education sector in the UK and overseas. As a BAC-accredited international centre, Haward Technology meets all of the international higher education criteria and standards set by BAC.



The International Accreditors for Continuing Education and Training (IACET - USA)

Haward Technology is an Authorized Training Provider by the International Accreditors for Continuing Education and Training (IACET), 2201 Cooperative Way, Suite 600, Herndon, VA 20171, USA. In obtaining this authority, Haward Technology has demonstrated that it complies with the **ANSI/IACET 2018-1 Standard** which is widely recognized as the standard of good practice internationally. As a result of our Authorized Provider membership status, Haward Technology is authorized to offer IACET CEUs for its programs that qualify under the **ANSI/IACET 2018-1 Standard**.

Haward Technology's courses meet the professional certification and continuing education requirements for participants seeking **Continuing Education Units** (CEUs) in accordance with the rules & regulations of the International Accreditors for Continuing Education & Training (IACET). IACET is an international authority that evaluates programs according to strict, research-based criteria and guidelines. The CEU is an internationally accepted uniform unit of measurement in qualified courses of continuing education.

Haward Technology Middle East will award **4.0 CEUs** (Continuing Education Units) or **40 PDHs** (Professional Development Hours) for participants who completed the total tuition hours of this program. One CEU is equivalent to ten Professional Development Hours (PDHs) or ten contact hours of the participation in and completion of Haward Technology programs. A permanent record of a participant's involvement and awarding of CEU will be maintained by Haward Technology. Haward Technology will provide a copy of the participant's CEU and PDH Transcript of Records upon request.

Accommodation

Accommodation is not included in the course fees. However, any accommodation required can be arranged at the time of booking.













Course Instructor(s)

This course will be conducted by the following instructor(s). However, we have the right to change the course instructor(s) prior to the course date and inform participants accordingly:



Mr. Michael Linck, MBA, BBA, is a Senior Piping & Mechanical Engineer with over 30 years of practical experience in the Oil, Gas, Petrochemical and Power industries. His expertise covers ASME Post Construction Code, Inspection Planning, Fitnessfor-Service, Damage Mechanisms & Repair of Vessels, Tanks, Piping & Process Equipment, Pipeline Pigging, Pipeline Integrity Assessment, Corrosion Monitoring, Control, Prevention and Inspection, Screw Compressors, Building &

Maintenance Planning, **Facilities** Maintenance Management, Maintenance Benchmarking, Risk Management Program (RMP), Reliability, Auditina & **Maintability** (RAM), Material Cataloguing. planning Availability implementation of small to large boiler projects, insulation, scaffolding, installation, operation and inspection of steel, cement, petrochemical and power industries, both new installations and aftermarket service projects. Currently, he is the VP of Operations for Refractory Repair Services as well as the President of LINCK REFRACTORY INTERNATIONAL SERVICES, taking full charge of all refractory and mechanical maintenance related operations.

Earlier in his career life, Mr. Linck held numerous significant and challenging positions as the Commissioning Specialist, Maintenance Specialist, Contract Specialist, Site Manager, General Manager, Project Manager, Branch Manager, Construction Manager, Manager and Contract Site Service Representative in several international companies such as Foster Wheeler, NV Gouda Vuurvast, Insultec Ltd., National Refractories Clay Alumina Specialties, Thermo Tech, Turnaround Maintenance Inc., Solar Industries and Anco Industries.

Mr. Linck has a **Master** and **Bachelor** degrees in **Engineering** from the **North Texas University** and **University of Dallas** respectively. He is **certified** as an **API 936 Inspector** early in 2003 as well as holds or has held state contracting licenses related to heavy construction and engineering in West Virginia, Mississippi, Louisiana, Oklahoma and Arizona

Course Fee

US\$ 7,500 per Delegate + VAT. This rate includes H-STK® (Haward Smart Training Kit), buffet lunch, coffee/tea on arrival, morning & afternoon of each day.

Exam Fees

US\$ 795 per Delegate + VAT.











FE0850 - Page 6 of 10



Course Program

The following program is planned for this course. However, the course instructor(s) may modify this program before or during the course for technical reasons with no prior notice to participants. Nevertheless, the course objectives will always be met:

Day 1

Day I	
0730 - 0800	Registration & Coffee
0800 - 0815	Welcome & Introduction
0815 - 0900	Introduction
0900 - 0930	Students Take Initial Math Quiz
0930 - 1000	Review Math Quiz Answers
1000 - 1015	Break
1015 - 1045	Overview of Course Outline
1045 - 1230	Review of API 936 Body of Knowledge
1230 – 1330	Lunch
1330 – 1500	Laboratory Testing Procedures Terms & Definitions • Test Methods (E.G., C704, CCS, PLC, Density) & Related Calculations • Material Qualification • Testing Equipment, Sample Preparation Techniques, Dimensional Requirements for Test Specimens
1500 – 1515	Break
1515 - 1645	Laboratory Testing Procedures (cont'd) Various Materials Utilized (For Example, Plastic, Ceramic Fiber, Anchor, Metal Fiber, Corrosion, Coatings, Etc.) ● Curing & Firing Procedures ● Acceptance/Rejection Criteria ● Responsibilities of Personnel & Documentation Requirements
1645 – 1700	Distribute Homework & Recap
1700	End of Day One

Day 2

Review of Day 1 & Homework Answers		
Applicator & Material Qualification		
Installation Methods (E.G., Gunning, Casting, Ramming & Hand Packing) •		
Sampling & Sample Preparation Procedures • Terms & Definitions		
Break		
Applicator & Material Qualification (cont'd)		
Procedures for Determining Optimal Water Content & Mixing • Applicable		
Formulation & Manufacturing Information • Applicable Knowledge of		
Equipment & Qualification Process		
Administer Quiz		
Lunch		
Applicator & Material Qualification (cont'd)		
Applicable Test Panel/Mock-Up Requirements • Applicable Environmental		
Controls		
Break		
Applicator & Material Qualification (cont'd)		
Surface Preparation Requirements • Responsibilities of Personnel &		
Documentation Requirements		
Administer Quiz		
Distribute Homework & Recap		
End of Day Two		













Day 3

0730 - 0830	Review of Day 2 & Homework Answers
0730 - 0030	Installation
0830 - 0930	Terms & Definitions • Responsibilities of Personnel & Documentation Requirements • Knowledge of Detailed Execution Plan Including Design Details & Quality Standards
0930 - 0945	Break
0945 – 1215	Installation (cont'd) Packaging & Storage Requirements ● Surface Preparation & Cleanliness Requirements ● Anchor: Welding, Layouts, Patterns, Materials ● Frequency & Methods of Production Sampling: Gunning, Casting, Hand Packing
1215 - 1230	Administer Quiz
1230 - 1330	Lunch
1330 – 1515	Installation (cont'd) Water Addition: Quantity & Temperature, Mixing Procedures ● Fiber Addition: Percentage, Material, Mixing ● Installation Environmental Controls (Minimum & Maximum Temperatures) ● Gunite Procedures & Equipment, Including Variables that Affect Gunite Quality (I.E., Air Pressure, Humidity, Temperature, Aging, Water Pressure, Water Purity, Additives)
1515 - 1530	Break
1530 – 1630	Installation (cont'd) Knowledge of Flash Set ● Casting Procedures & Equipment (E.G., Air Vibrator, Vibrator Frequency, Vibrator Sizing, Forming, Setup) ● Ramming/Hand Packed Procedures & Equipment
1630 - 1645	Administer Quiz
1645 – 1700	Distribute Homework & Recap
1700	End of Day Three

Day 4

Review of Day 3 & Homework Answers
Inspection
Terminology, Job Specifications, Application Standards • Inspection & Data
Collection Procedures • Lining Design & Installation Requirements
Break
Inspection (cont'd)
Visual & Non-Destructive Test Methods & Qualification Testing Methods •
Application/Limitation for Various Inspection Techniques (For Example, Hammer
Testing, Sonic Testing, Radiography, Core Sampling, Portable Abrasion Testing)
• Material Verification & Traceability
Administer Quiz
Lunch
Inspection (cont'd)
Acceptance & Rejection Criteria • Repair Procedures • Curing & Dry Out
Procedures
Break
Inspection (cont'd)
Inspectors' & Contractors' Responsibilities • Record Keeping Systems &
Requirements
Administer Quiz
Distribute Homework & Recap
End of Day Four













Day 5

0730 - 0830	Review of Day 4 & Homework Answers
	Post-Installation
0830 - 1000	Terms & Definitions • Responsibilities of Personnel & Documentation
0830 - 1000	Requirements • Knowledge of Dryout Requirements • Sealing Requirements
	(For Example, Water Mist, Covering, Membrane, Curing)
1000 - 1015	Break
	Post-Installation (cont'd)
1015 - 1215	Application & Time Limits for Applying Membrane Curing Compounds •
	Environmental Conditions Required For Curing
1215 - 1230	Administer Quiz
1230 - 1330	Lunch
	Post-Installation (cont'd)
1330 - 1515	Heating Equipment, Methods & Procedures (E.G., Gas Fired Burner, Stress
	Relieving Heating Elements) • Placement of Temperature Sensing Probes
1515 - 1530	Break
	Post-Installation (cont'd)
1530 - 1615	Knowledge of Manufacturer's Recommended Heatup & Cool Down Schedules •
	Heating Rates for Various Classes of Refractories • Lining Integrity Inspection Tec
1615 - 1630	POST-TEST
1630 - 1645	Course Conclusion
1645 – 1700	Presentation of Course Certificates
1700	End of Course

MOCK Exam

Upon the completion of the course, participants have to sit for a MOCK Examination similar to the exam of the Certification Body through Haward's Portal. Each participant will be given a username and password to log in Haward's Portal for the MOCK Exam during the 30 days following the course completion. Each participant has only one trial for the MOCK exam within this 30-day examination window. Hence, you have to prepare yourself very well before starting your MOCK exam as this exam is a simulation to the one of the Certification Body.













Practical Sessions

This practical and highly-interactive course includes real-life case studies and exercises:-



Course Coordinator

Mari Nakintu, Tel: +971 2 30 91 714, Email: mari1@haward.org





