

COURSE OVERVIEW HE0581-3D Certified Radiation Protection Officer (RPO)

(1) In-line with the Requirements of the Federal Authority for Nuclear Regulation (FANR) (2) Accredited by the National Centre for Radiation Protection (NCRP) - K.A. CARE

Course Title

Certified Radiation Protection Officer (RPO):

- (1) In-line with the Requirements of the Federal Authority for Nuclear Regulation (FANR)
- (2) Accredited by the National Center for Radiation Protection (NCRP) - K.A.CARE

Course Date/Venue

June 23-25, 2025/TBA Meeting Room, Khalidiya Palace Rayhaan by Rotana, Abu Dhabi, UAE

(18 PDHs)

AWARI

Course Reference HE0581-3D

Course Duration/Credits

Three days/1.8 CEUs/18 PDHs



Course Description





practical and highly-interactive course includes practical sessions and exercises where participants carryout surface contamination and dose rate measurements and surveys. Theory learnt in the class will be applied using our stateof-the-art equipment.

This course is designed to provide delegates with a detailed and up-to-date overview of radiation protection officer/qualified expert in accordance with the Federal Authority for Nuclear Regulations (FANR). It covers the fundamentals review; the quantities measurements: the biological effects of ionizing radiation; the principles of radiation protection and the international framework; and the regulatory control.

Further, the course will also cover the assessment of external and internal exposures; the protection against occupational exposure; the medical exposures in diagnostic radiology, radiotherapy and medicine; the exposure of the public owing to practices; the intervention in situations of chronic and emergency exposure; and training the trainers.

The course includes a comprehensive e-book entitled "An Introduction to Radiation Protection", published by CRC Press, which will be given to the participants to help them appreciate the principles presented in the course.



























Course Objectives

Upon the successful completion of this course, each participant will be able to:-

- Get certified as a "Certified Radiation Protection Officer"
- Review the fundamentals of physics and mathematics used in radiation protection, interaction of radiation with matter and sources of radiation
- Identify the quantities and measurements as well as the biological effects of ionizing radiation
- Discuss the principles of radiation protection and the international framework covering the conceptual framework, role of international organizations in radiation protection and the development of safety culture
- Apply regulatory control including the legal framework for radiation protection and the safe use of radiation sources, regulatory system and assessment of the effectiveness of the regulatory programmes
- Assess external and internal exposures of radiation due to external sources of radiation and radionuclides and use proper protection against occupational exposure
- Explain medical exposures in diagnostic radiology, radiotherapy and nuclear medicine including the scope and responsibilities, justification of medical exposures, optimization of protection for medical exposures, quality assurance and accidental exposures in medical applications
- Describe exposure of the public owing to practices, intervention in situations of chronic and emergency exposure
- Assess the training needs, presenting how to be a lecturer and setting up a training course

Exclusive Smart Training Kit - H-STK®



Participants of this course will receive the exclusive "Haward Smart Training Kit" (**H-STK**®). The **H-STK**® consists of a comprehensive set of technical content which includes electronic version of the course materials conveniently saved in a Tablet PC.

Who Should Attend

This course provides an overview of all significant aspects and considerations of radiation protection for those who are willing to be a Radiation Protection Officer (RPO) such as safety officers, supervisors, engineers, inspectors, X-Ray technicians and other technical and medical staff.

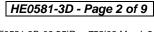






















Course Certificate(s)

Internationally recognized Competency Certificates and Plastic Wallet Cards will be issued to participants who completed a minimum of 80% of the total tuition hours and successfully passed the exam at the end of the course. Successful candidate will be certified as a "Certified Radiation Protection officer". Certificates are valid for 5 years.

Recertification is FOC for a Lifetime.

Sample of Certificates

The following are samples of the certificates that will be awarded to course participants:-

































(2)Official Transcript of Records will be provided to the successful delegates with the equivalent number of ANSI/IACET accredited Continuing Education Units (CEUs) earned during the course.



































Certificate Accreditations

Certificates are accredited by the following international accreditation organizations:-



NCRP: National Center for Radiation Protection (K.A.CARE)

Haward Technology's radiation course is accredited by the National Center for Radiation Protection (NCRP) - K.A.CARE (King Abdullah City for Atomic & Renewable Energy, KSA). The approval has been given after thorough review of the course content and instructor's qualifications in delivering this program.

NCRP is the national regulatory authority in Saudi Arabia that develops, issues, and modifies the National Regulations in the areas of radiation safety. NCRP provides authorization and licensing to all radiation practices and radiation workers. It also conducts inspections related to radiation safety and security of radioactive sources.



British Accreditation Council (BAC)

Haward Technology is accredited by the British Accreditation Council for Independent Further and Higher Education as an International Centre. BAC is the British accrediting body responsible for setting standards within independent further and higher education sector in the UK and overseas. As a BAC-accredited international centre, Haward Technology meets all of the international higher education criteria and standards set by BAC.



The International Accreditors for Continuing Education and Training (IACET

Haward Technology is an Authorized Training Provider by the International Accreditors for Continuing Education and Training (IACET), 2201 Cooperative Way, Suite 600, Herndon, VA 20171, USA. In obtaining this authority, Haward Technology has demonstrated that it complies with the ANSI/IACET 2018-1 Standard which is widely recognized as the standard of good practice internationally. As a result of our Authorized Provider membership status, Haward Technology is authorized to offer IACET CEUs for its programs that qualify under the ANSI/IACET 2018-1 Standard.

Haward Technology's courses meet the professional certification and continuing education requirements for participants seeking Continuing Education Units (CEUs) in accordance with the rules & regulations of the International Accreditors for Continuing Education & Training (IACET). IACET is an international authority that evaluates programs according to strict, research-based criteria and guidelines. The CEU is an internationally accepted uniform unit of measurement in qualified courses of continuing education.

Haward Technology Middle East will award 1.8 CEUs (Continuing Education Units) or 18 PDHs (Professional Development Hours) for participants who completed the total tuition hours of this program. One CEU is equivalent to ten Professional Development Hours (PDHs) or ten contact hours of the participation in and completion of Haward Technology programs. A permanent record of a participant's involvement and awarding of CEU will be maintained by Haward Technology. Haward Technology will provide a copy of the participant's CEU and PDH Transcript of Records upon request



























Course Instructor(s)

This course will be conducted by the following instructor(s). However, we have the right to change the course instructor(s) prior to the course date and inform participants accordingly:



Mr. Pete Du Plessis is an International Health, Safety & Environment (HSE) Expert within Oil, Gas and Petrochemical industries. His expertise includes Radiation Protection, Radiation Safety, Radiation Regulatory Control, Radiation Detection & Measurement, Concept of Radiation Detriment. Protection Design, Ionizing Radiation, Occupational Exposure

Assessment, Risk Assessment within Production Operation, Hazard Identification, Safety Auditing, Site Inspection, Quantified Risk Assessment, Process Hazard Analysis (PHA), Process Safety Management, HAZOP Studies & Leadership, FMEA, Waste Management, Industrial Effluents, Dangerous Goods, Hazardous Handling, Emergency Response Material. Chemical Services, **HAZCOM**, HAZWOPER and HAZMAT with over 30 years of practical experience in the process industry. His wide experience also includes Environmental Management (ISO 14001), Safety Management (OHSAS 18001), Quality Management (ISO 9001).

While Mr. Du Plessis has been very active in the process industry he has likewise headed Consultancy projects for major **petrochemical companies**. In all his projects, he utilizes a systems approach which includes risk management, process safety, health & environmental management, human behaviour and quality management. Furthermore, he has come to share his expertise through the **numerous international** trainings he has held on PHA, HAZOP, Risk Assessment, Handling Hazardous Materials & Chemicals, Petroleum Products Handling & Transportation. Moreover, he completed various assignments as a consultant, trainer, facilitator, auditor & designer and conducted numerous licensed international Safety, Technology and Auditing Awareness & Implementing training courses including IMS, ISO 9001, ISO 14001, ISO 27001, ISO 17799, OHSAS 18001 audits & assessments. With his accomplishments and achievements, he had been a Safety Superintendent, Senior Safety Official and **Senior Process Controller** for several international petrochemical companies.

Mr. Plessis has Bachelor degree with Honours in Industrial Engineering & Management. Further, he has gained Diploma in Quality & Production Management. He is also a Certified Assessor & Moderator with the Manufacturing, Engineering & Related Services Education and Training Authority (MERSETA), a Certified Trainer/Assessor by the Institute of Leadership & Management (ILM) and a Certified Instructor/Trainer

Course Fee

US\$ 3,750 per Delegate + **VAT**. This rate includes H-STK® (Haward Smart Training Kit), buffet lunch, coffee/tea on arrival, morning & afternoon of each day.























Training Methodology

All our Courses are including Hands-on Practical Sessions using equipment, State-ofthe-Art Simulators, Drawings, Case Studies, Videos and Exercises. The courses include the following training methodologies as a percentage of the total tuition hours:-

30% Lectures

20% Practical Workshops & Work Presentations 30% Hands-on Practical Exercises & Case Studies 20% Simulators (Hardware & Software) & Videos

In an unlikely event, the course instructor may modify the above training methodology before or during the course for technical reasons.

Accommodation

Accommodation is not included in the course fees. However, any accommodation required can be arranged at the time of booking.

Course Program

The following program is planned for this course. However, the course instructor(s) may modify this program before or during the course for technical reasons with no prior notice to participants. Nevertheless, the course objectives will always be met:

Day 1:	Monday, 23 rd	of June 2025
--------	--------------------------	--------------


<i>Day 1:</i>	Monday, 23° of June 2025
0730 - 0800	Registration & Coffee
0800 - 0815	Welcome & Introduction
0815 - 0830	PRE-TEST
	Review of Fundamentals
0830 - 0930	Introduction • Basic Physics & Mathematics Used in Radiation Protection •
	Interaction of Radiation with Matter • Sources of Radiation
0930 - 0945	Break
	Quantities & Measurements
0945 - 1100	Quantities & Units • Dosimetric Calculations & Measurements • Principles
	of Radiation Detection & Measurement
	Biological Effects of Ionizing Radiation
	Effects of Radiation at the Molecular & the Cellular Level • Deterministic
1100 – 1230	Effects • Stochastic Somatic Effects • Stochastic Hereditary Effects • Effects
	on the Embryo & Foetus • Epidemiological Studies & Issues • The Concept of
	Radiation Detriment
1230 – 1245	Break
	Principles of Radiation Protection & the International Framework
1245 - 1420	Conceptual Framework • The Role of International Organizations in Radiation
	Protection ● The Development of Safety Culture
1420 – 1430	Recap
	Using this Course Overview, the Instructor(s) will Brief Participants about the
1120 1130	Topics that were Discussed Today and Advise Them of the Topics to be Discussed
	Tomorrow
1430	Lunch & End of Day One





















Day 2: Tuesday, 24th of June 2025

Day 2:	Tuesday, 24" of June 2025
0730 – 0930	Regulatory Control Legal Framework for Radiation Protection & the Safe Use of Radiation Sources ● Regulatory System ● Assessment of the Effectiveness of the Regulatory Programmes
0930 - 0945	Break
0945 – 1100	Assessment of External & Internal Exposures Assessment of Occupational Exposure Due to Intakes of Radionuclides
1100 - 1230	Assessment of External & Internal Exposures Assessment of Occupational Exposure Due to External Sources of Radiation
1230 - 1245	Break
1245 – 1420	Protection Against Occupational Exposure Organization & Management • Methods of Protection & the Safe Use of Radiation Sources; Optimization • Individual & Workplace Monitoring • Health Surveillance • Potential Exposures • Protection Against Occupational Exposure in Industrial Radiography • Protection Against Occupational Exposure in Industrial Irradiators and Accelerators • Protection Against Occupational Exposure in the Use of Nuclear Gauges • Protection Against Occupational Exposure in the Use of Tracers • Protection Against Occupational Exposure in Well Logging Devices • Protection Against Occupational Exposure in Diagnostic Radiology • Protection Against Occupational Exposure in Nuclear Medicine • Protection Against Occupational Exposure in Radiotherapy
1420 – 1430	Recap Using this Course Overview, the Instructor(s) will Brief Participants about the Topics that were Discussed Today and Advise Them of the Topics to be Discussed Tomorrow
1430	Lunch & End of Day Two
1420 – 1430	Organization & Management • Methods of Protection & the Safe Use of Radiation Sources; Optimization • Individual & Workplace Monitoring • Health Surveillance • Potential Exposures • Protection Against Occupational Exposure in Industrial Radiography • Protection Against Occupational Exposure in Industrial Irradiators and Accelerators • Protection Against Occupational Exposure in the Use of Nuclear Gauges • Protection Against Occupational Exposure in the Use of Tracers • Protection Against Occupational Exposure in Well Logging Devices • Protection Against Occupational Exposure in Diagnostic Radiology • Protection Against Occupational Exposure in Nuclear Medicine • Protection Against Occupational Exposure in Radiotherapy Recap Using this Course Overview, the Instructor(s) will Brief Participants about the Topics that were Discussed Today and Advise Them of the Topics to be Discussed Tomorrow

Day 3: Wednesday, 25th of June 2025

Day 3.	wednesday, 25" or June 2025
0720 0020	Medical Exposures in Diagnostic Radiology, Radiotherapy & Nuclear Medicine
0730 – 0930	Scope and Responsibilities • Justification of Medical Exposures • Optimization of Protection for Medical Exposures • Quality Assurance • Accidental Exposures in Medical Applications
0930 - 0945	Break
0945 - 1045	Exposure of the Public Owing to Practices Sources of Exposure of the Public • Responsibilities & Organization • Safe Transport of Radioactive Material • Safety of Radioactive Waste • Environmental Dose Assessment • Source & Environmental Monitoring • Consumer Products • Dose Assessment • Monitoring of Public Exposures
1045 – 1200	Intervention in Situations of Chronic & Emergency Exposure General Principles & Types of Events ● Basic Concepts for Emergency Response ● Basic Concepts for Emergency Preparedness for a Nuclear Accident or Radiological Emergency ● Developing a National Capability for Response to a Nuclear Accident or Radiological Emergency ● Overview of Assessment & Response in a Radiological Emergency ● Monitoring in a Nuclear Accident or Radiological Emergency ● Medical Management of Radiation Injuries ● Communication with the Public ● International Cooperation
1200 – 1215	Break



















1215 – 1300	Training the Trainers
	Training Needs • Being a Lecturer • Setting Up a Training Course
	Course Conclusion
1300 – 1315	Using this Course Overview, the Instructor(s) will Brief Participants about the
	Course Topics that were Covered During the Course
1315 - 1415	COMPETENCY EXAM
1415 - 1430	Presentation of Course Certificates
1430	Lunch & End of Course

Instruments (Hands-on Practical Sessions)

Practical sessions will be organized during the course for delegates to practice the theory learnt. Delegates will be provided with an opportunity to carryout various exercises using our state-of-the-art instrument "RadEye B20-ER" model.






Thermo Scientific RadEye B20-ER Model

Book(s)

As part of the course kit, the following e-book will be given to all participants:



Title : An Introduction to Radiation Protection

ISBN : 978-1444146073

Author : Alan Martin, Sam Harbison, Karen Beach,

Peter Cole

Publisher: CRC Press

Course Coordinator

Mari Nakintu, Tel: +971 2 30 91 714, Email: mari@haward.org

























